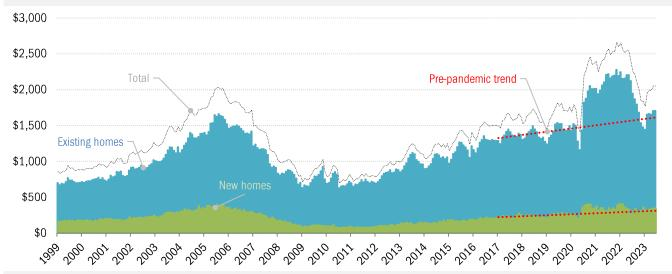


Data Insights: A Few of Our Favorite Things

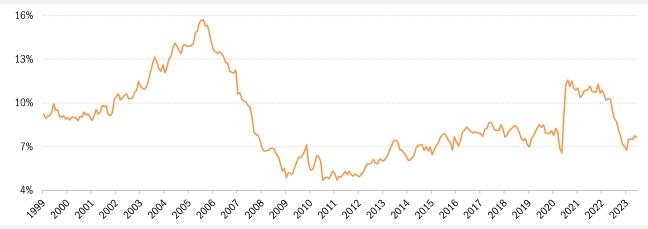
Tuesday, July 27, 2023

Mid-frequency growth indicators not already covered in other regular reports.

Valuing the housing recovery: TrendMacro Housing Transaction Value Aggregate USD billions, nominal, SAAR



TrendMacro Housing Transaction Value Aggregate: Total as percentage of GDP

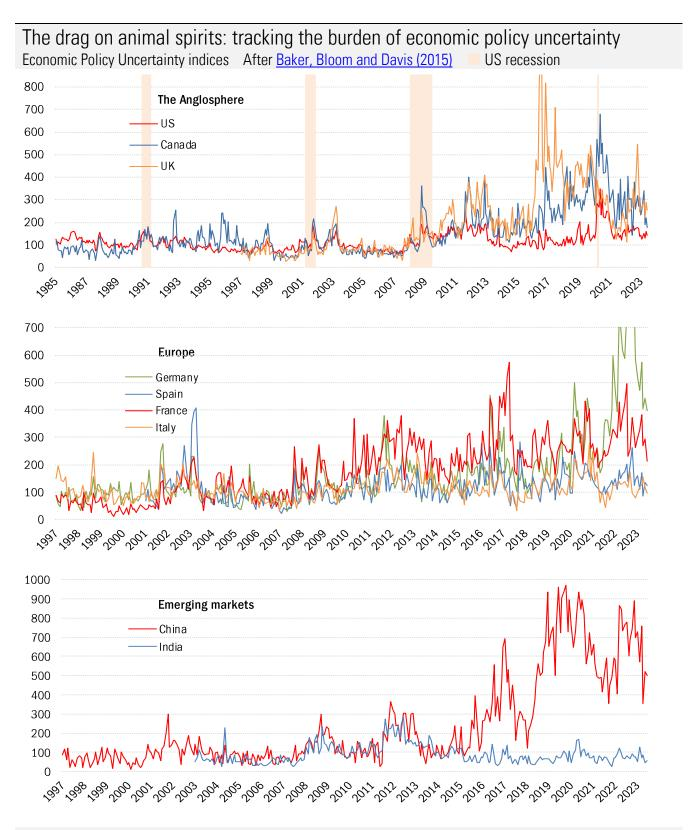


Source: Census Bureau, National Assoc. of Realtors, Bureau of Economic Analysis, TrendMacro calculations

For more information contact us:

Donald Luskin: 214 550 2020 don@trendmacro.com
Thomas Demas: 704 552 3625 tdemas@trendmacro.com

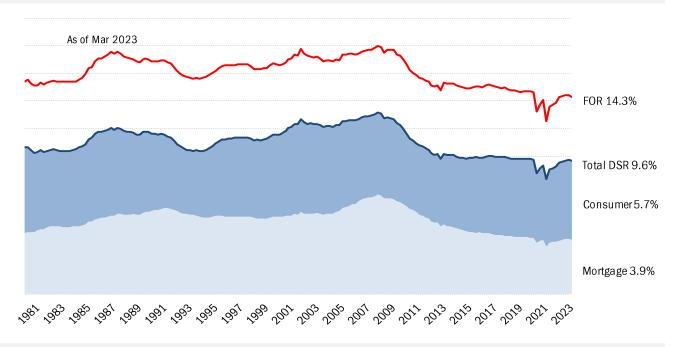
Copyright 2023 Trend Macrolytics LLC. All rights reserved. This document is not to be forwarded to individuals or organizations not authorized by Trend Macrolytics LLC to receive it. For information purposes only; not to be deemed to be recommendations for buying or selling specific securities or to constitute personalized investment advice. Derived from sources deemed to be reliable, but no warranty is made as to accuracy.



Source: Baker, Bloom and Davis, TrendMacro calculations

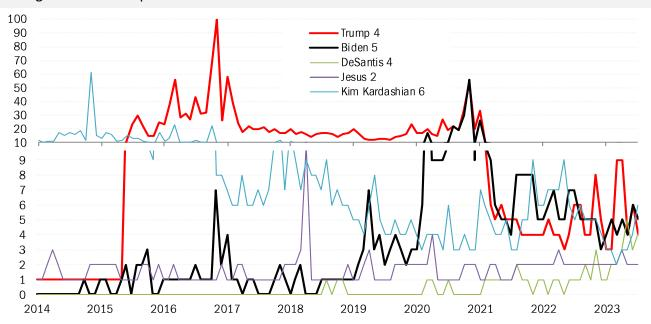
The deleveraged consumer: Financial obligation and debt service ratios

Payments of mortgage and consumer debt, automobile leases, home rental and insurance, and property taxes as percentage of after-tax income.



Source: Federal Reserve, TrendMacro calculations

Biden fights the ghost of Trump for public mindshare Google search requests, normalized to 100

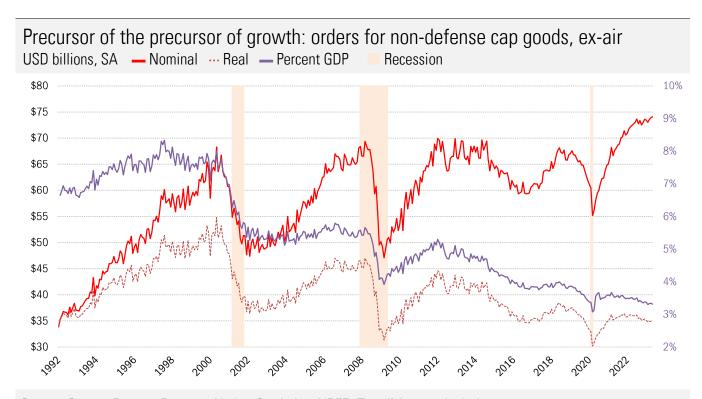


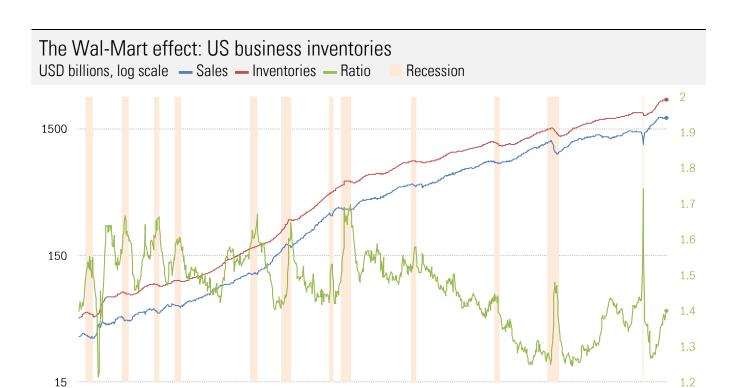
Source: Google Trends, TrendMacro calculations

The drive-train of job creation: Small business optimism and growth plans Surveys by National Federation of Independent Business Recession



Source: NFIB, NBER, TrendMacro calculations





Source: Census Bureau, NBER, TrendMacro calculations

