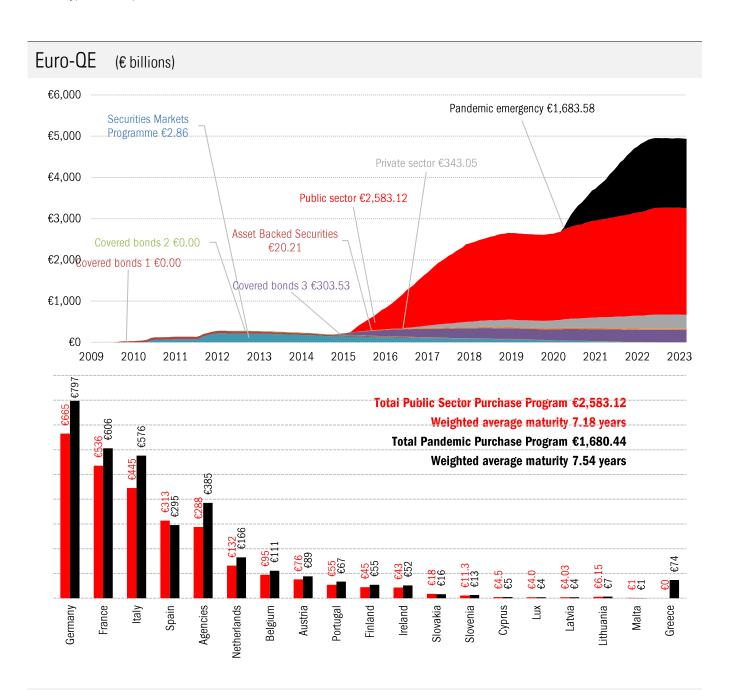


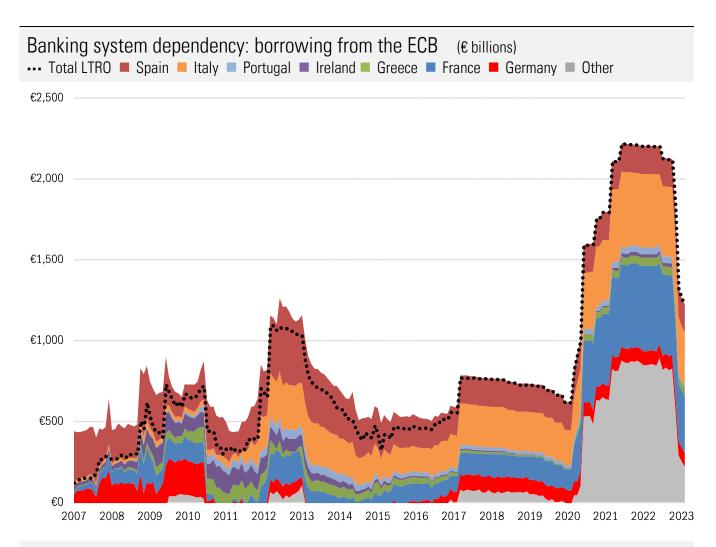
Data Insights: ECB and Euro Area Economy Monitor

Thursday, March 16, 2023

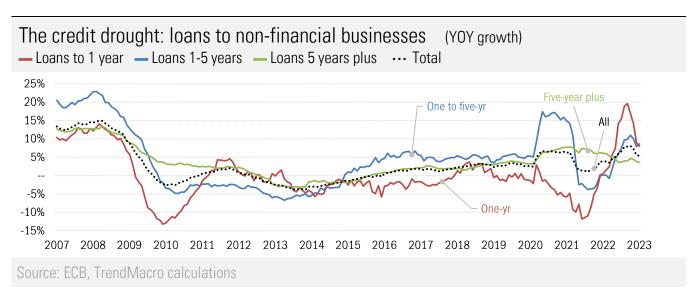


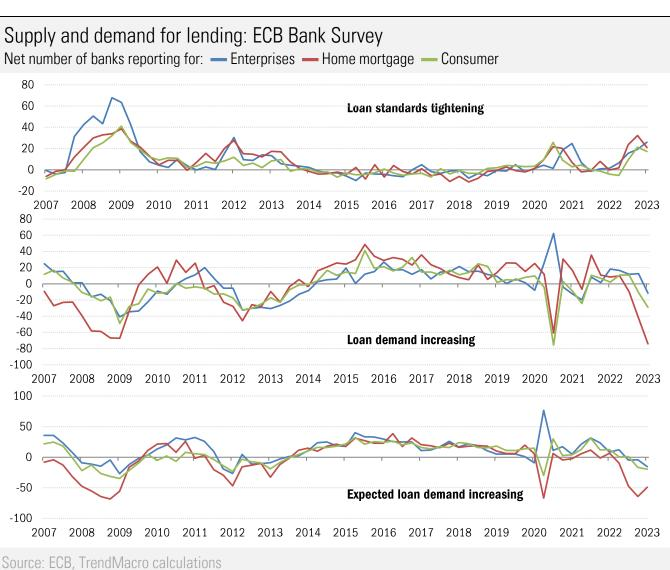
Source: ECB, TrendMacro calculations

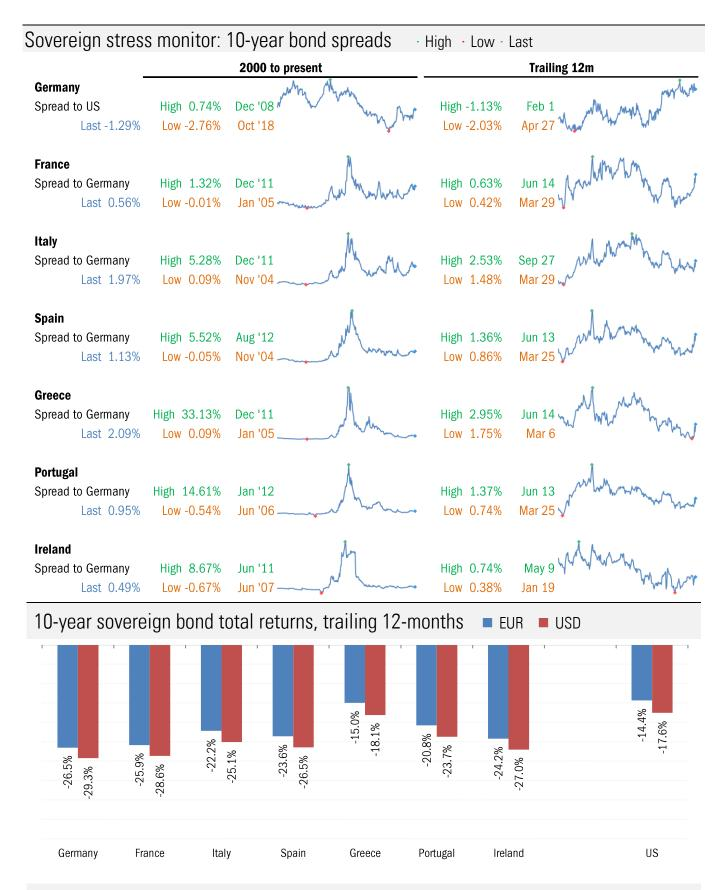
Copyright 2023 Trend Macrolytics LLC. All rights reserved. This document is not to be forwarded to individuals or organizations not authorized by Trend Macrolytics LLC to receive it. For information purposes only; not to be deemed to be recommendations for buying or selling specific securities or to constitute personalized investment advice. Derived from sources deemed to be reliable, but no warranty is made as to accuracy.



Source: ECB, National central banks, TrendMacro calculations



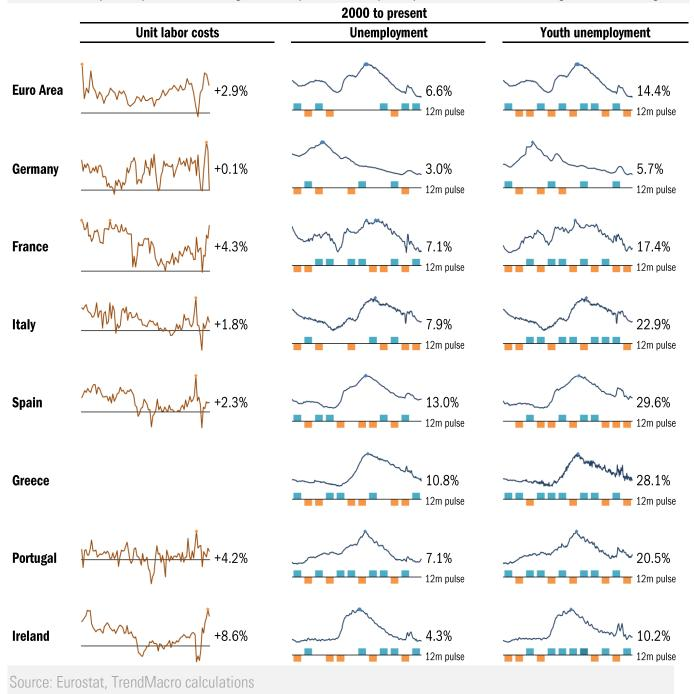




Source: Bloomberg, TrendMacro calculations

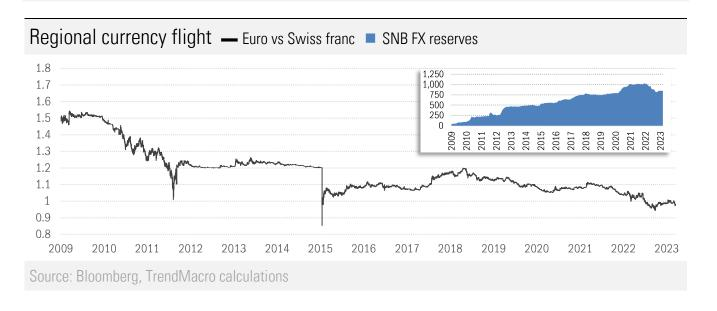
Labor market in intensive care

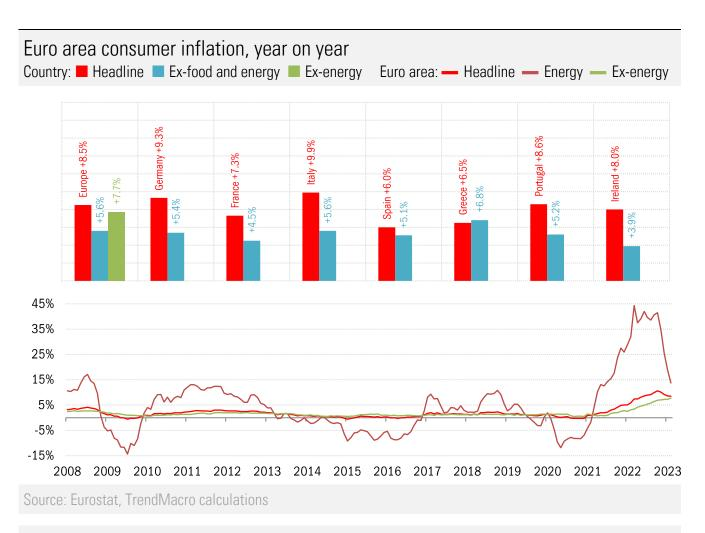
ULC: Nominal, quarterly YOY UE: · High 12m pulse: monthly ■improvement or ■worsening in rate of change



Purchasing Manager Indices							
Manufacturing	Last	Prev	13-month history	Services	Last	Prev	13-month history
Eurozone Feb	48.5	48.8		Eurozone Feb	52.7	50.8	
UK Feb	49.3	47.0		UK Feb	53.5	48.7	
Germany Feb	46.3	47.3		Germany Feb	50.9	50.7	
France Feb	47.4	50.5		France Feb	53.1	49.4	
Italy Feb	52.0	50.4		Italy Feb	52.1	55.7	
Spain Feb	50.7	48.4		Spain Feb	56.7	52.7	
Ireland Feb	51.3	50.1		Ireland Feb	58.2	54.1	
Netherlands Feb	48.7	49.6					
Austria Feb	47.1	48.4					
Greece Feb	51.7	49.2					
Czech Rep Feb	44.3	44.6					







Draghi's old dashboard:

Swap-implied inflation expectations since "Whatever it takes"

- 5-year inflation-swap rate, 5 years forward



Source: Bloomberg, TrendMacro calculations