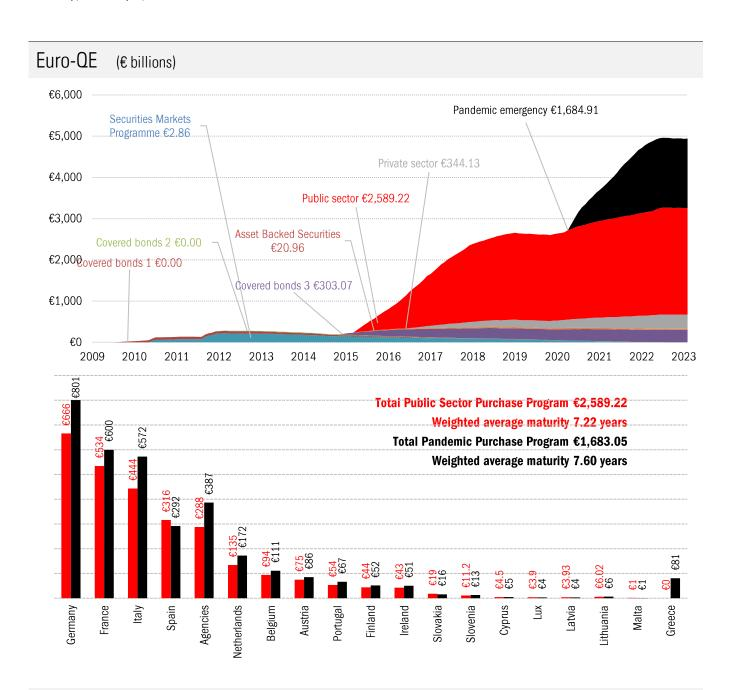


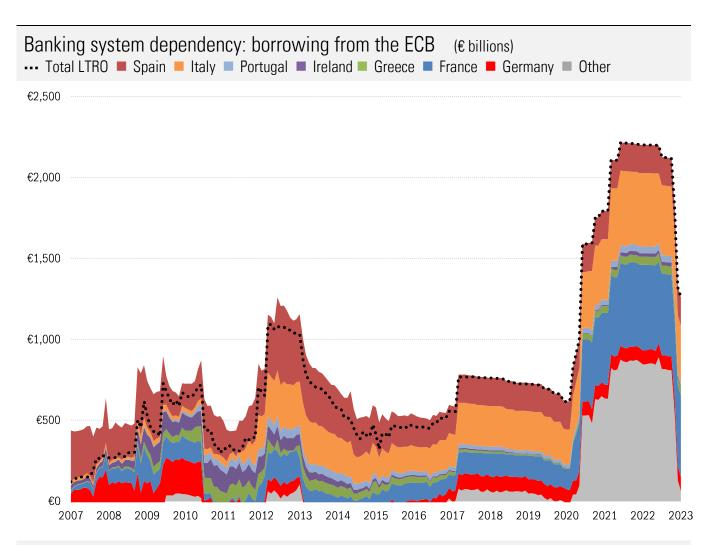
Data Insights: ECB and Euro Area Economy Monitor

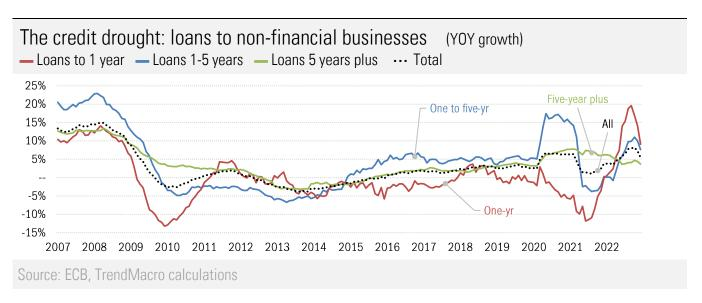
Thursday, February 2, 2023

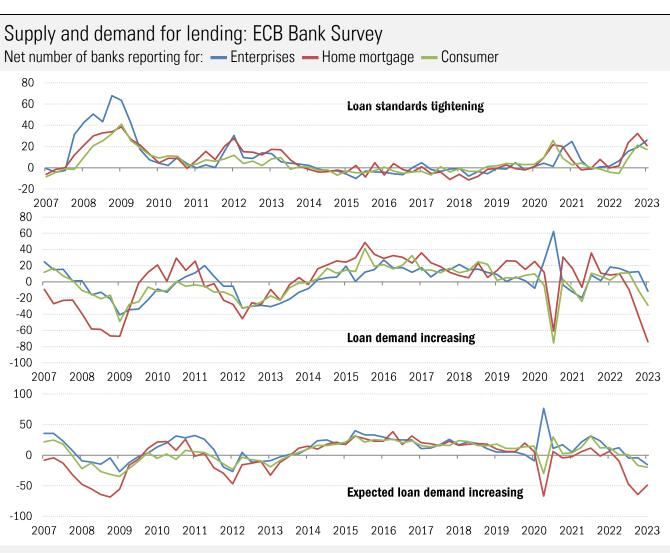


Source: ECB, TrendMacro calculations

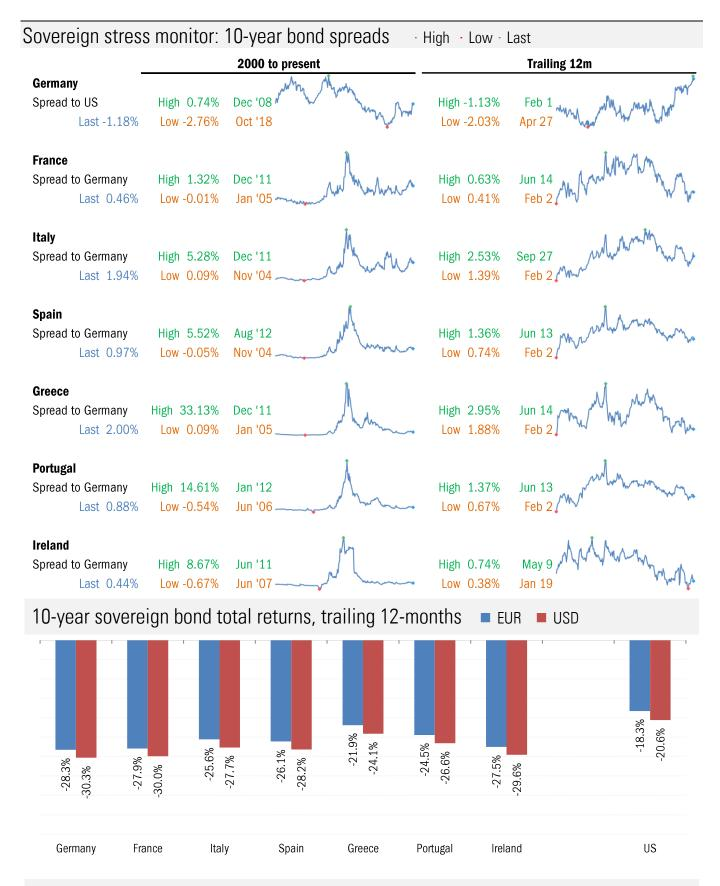
Copyright 2023 Trend Macrolytics LLC. All rights reserved. This document is not to be forwarded to individuals or organizations not authorized by Trend Macrolytics LLC to receive it. For information purposes only; not to be deemed to be recommendations for buying or selling specific securities or to constitute personalized investment advice. Derived from sources deemed to be reliable, but no warranty is made as to accuracy.







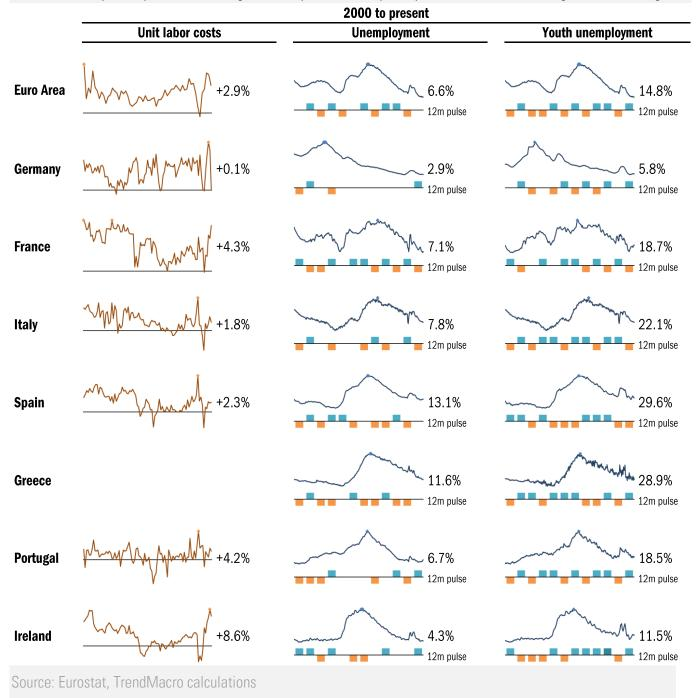
Source: ECB, TrendMacro calculations



Source: Bloomberg, TrendMacro calculations

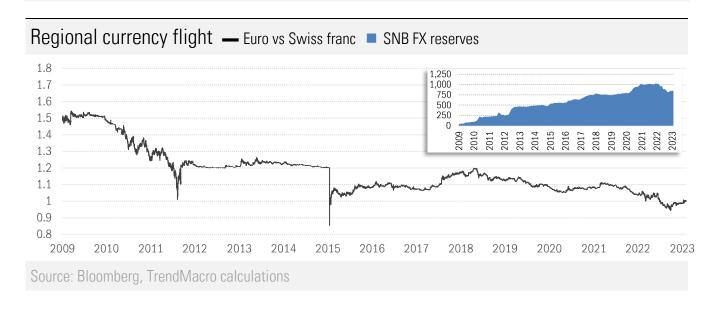
Labor market in intensive care

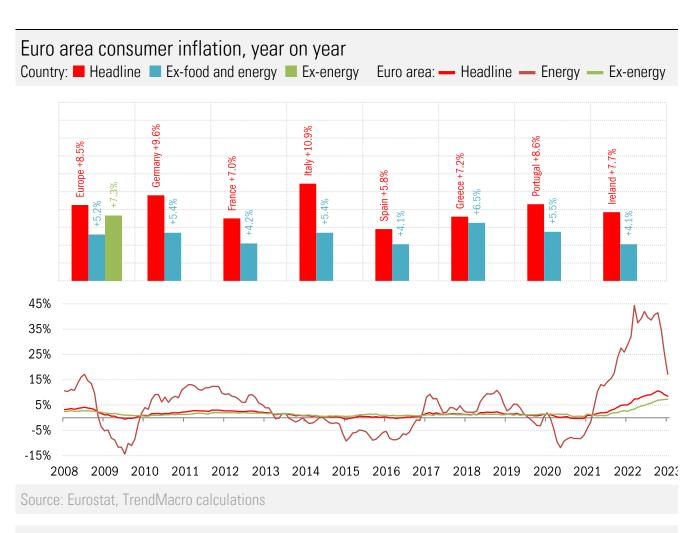
ULC: Nominal, quarterly YOY UE: · High 12m pulse: monthly ■improvement or ■worsening in rate of change



Purchasing Manager Indices							
Manufacturing	Last	Prev	13-month history	Services	Last	Prev	13-month history
Eurozone Dec	47.8	47.1		Eurozone Dec	49.8	48.5	·/
UK Dec	45.3	46.5		UK Dec	49.9	48.8	
Germany Dec	47.1	46.2		Germany Dec	49.2	46.1	
France Dec	49.2	48.3		France Dec	49.5	49.3	
Italy Dec	48.5	48.4		Italy Dec	48.5	52.8	\\\\\\\\\\\\\\\\\\\\\\\\\\\\\\\\\\\\\\
Spain Dec	46.4	45.7		Spain Dec	51.6	51.2	
Ireland Dec	48.7	48.7		Ireland Dec	52.7	50.8	
Netherlands Dec	48.6	46.0					
Austria Dec	47.3	46.6					
Greece Dec	47.2	48.4					
Czech Rep Dec	42.6	41.6					

Source: Markit, TrendMacro calculations





Draghi's old dashboard:

Swap-implied inflation expectations since "Whatever it takes"

- 5-year inflation-swap rate, 5 years forward



Source: Bloomberg, TrendMacro calculations