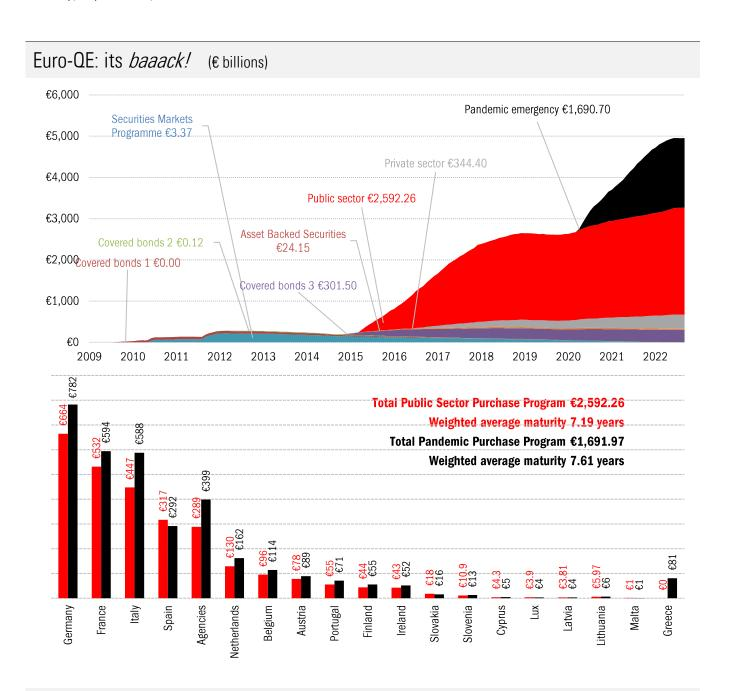


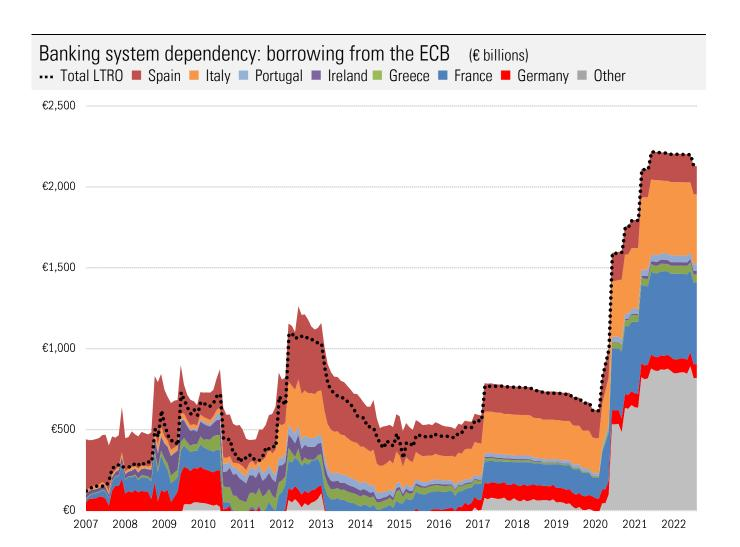
Data Insights: Euro Area Recovery Monitor

Thursday, September 9, 2022

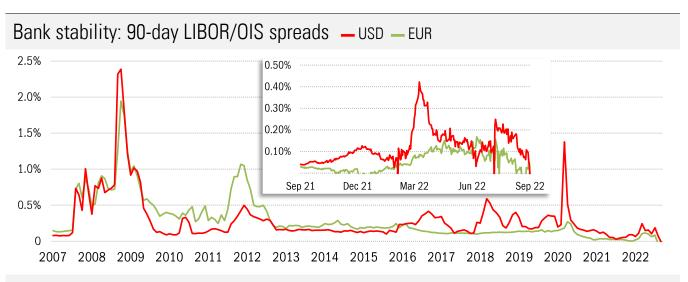


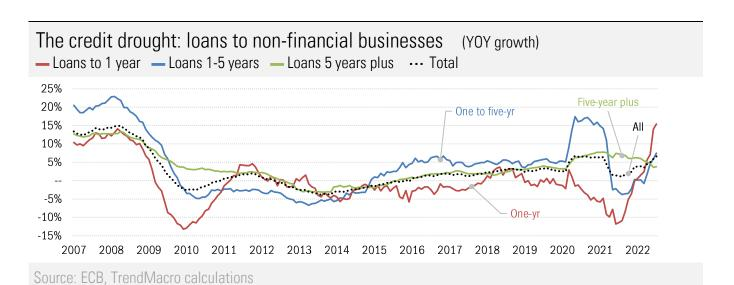
Source: ECB, TrendMacro calculations

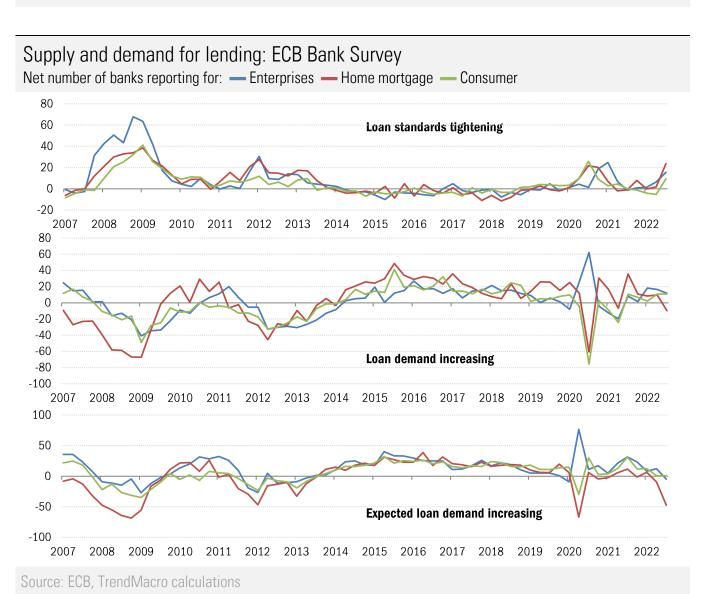
Copyright 2022 Trend Macrolytics LLC. All rights reserved. This document is not to be forwarded to individuals or organizations not authorized by Trend Macrolytics LLC to receive it. For information purposes only; not to be deemed to be recommendations for buying or selling specific securities or to constitute personalized investment advice. Derived from sources deemed to be reliable, but no warranty is made as to accuracy.

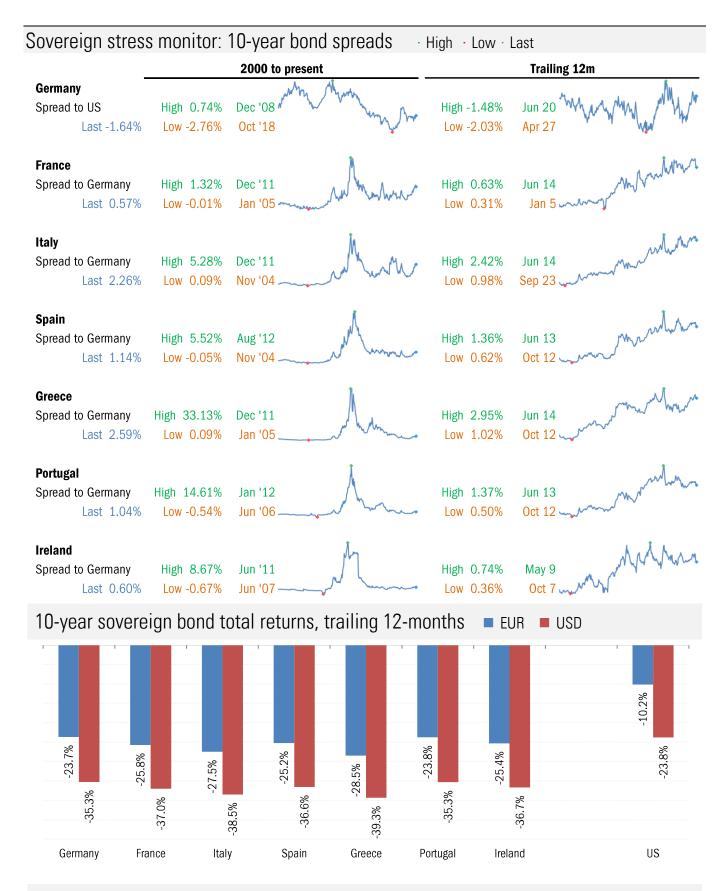


Source: ECB, National central banks, TrendMacro calculations





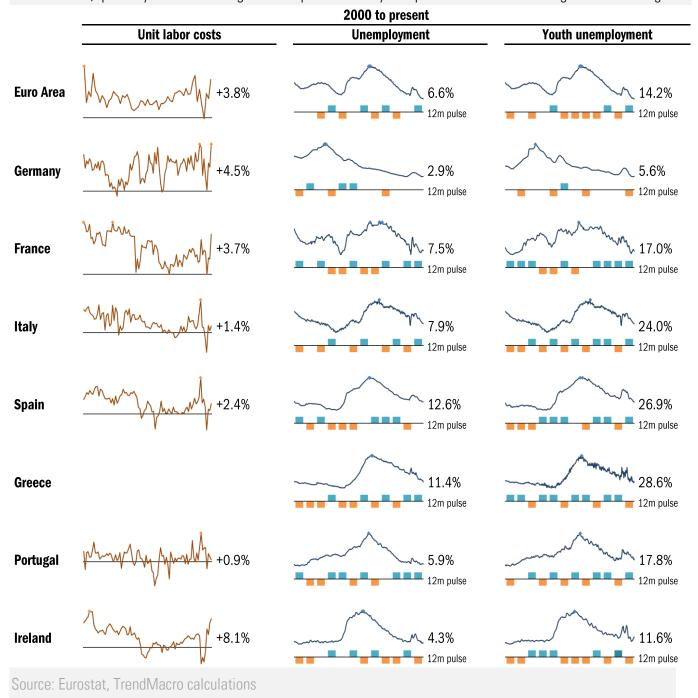




Source: Bloomberg, TrendMacro calculations

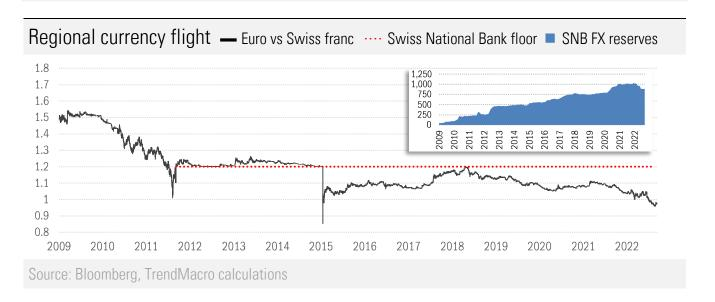
Labor market in intensive care

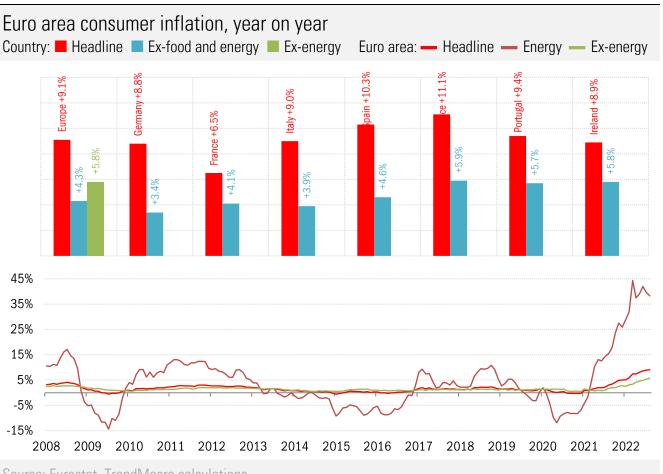
ULC: Nominal, quarterly YOY UE: · High 12m pulse: monthly ■improvement or ■worsening in rate of change



Purchasing Manager Indices							
Manufacturing	Last	Prev	13-month history	Services	Last	Prev	13-month history
Eurozone Aug	49.6	49.8		Eurozone Aug	49.8	51.2	
UK Aug	47.3	52.1		UK Aug	50.9	52.6	
Germany Aug	49.1	49.3		Germany Aug	47.7	49.7	
France Aug	50.6	49.5		France Aug	51.2	53.2	
Italy Aug	48.0	48.5		Italy Aug	55.5	52.4	
Spain Aug	49.9	48.7		Spain Aug	50.6	53.8	
Ireland Aug	51.1	51.8		Ireland Aug	54.7	56.3	
Netherlands Aug	52.6	54.5					
Austria Aug	48.8	51.7					
Greece Aug	48.8	49.1					
Czech Rep Aug	46.8	46.8					







Source: Eurostat, TrendMacro calculations

Draghi's old dashboard:

Swap-implied inflation expectations since "Whatever it takes"

- 5-year inflation-swap rate, 5 years forward



Source: Bloomberg, TrendMacro calculations