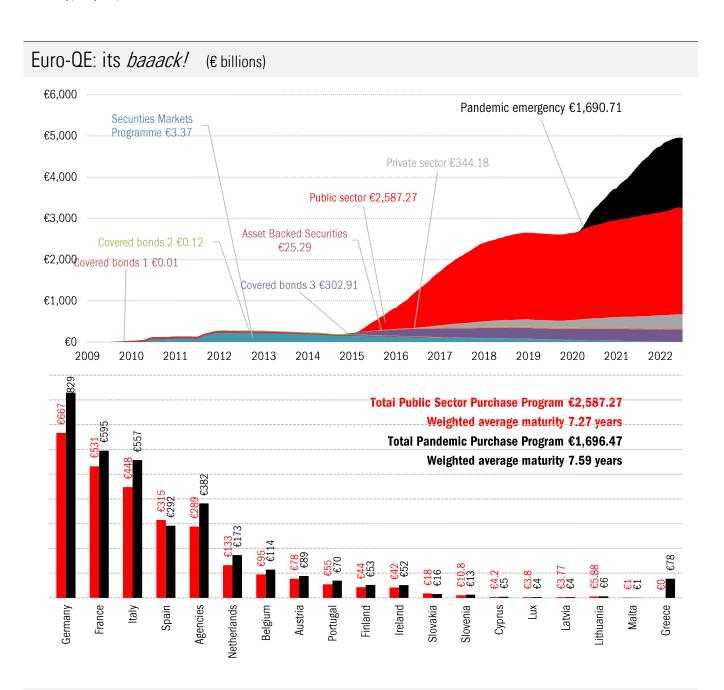


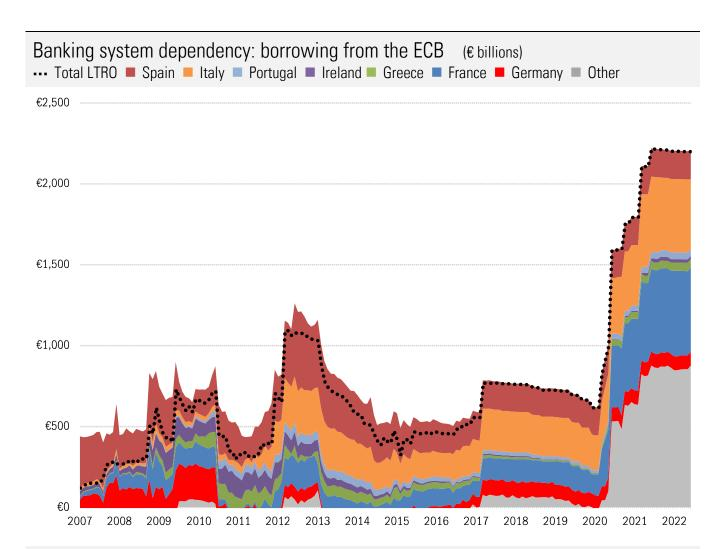
## **Data Insights: Euro Area Recovery Monitor**

Thursday, July 21, 2022

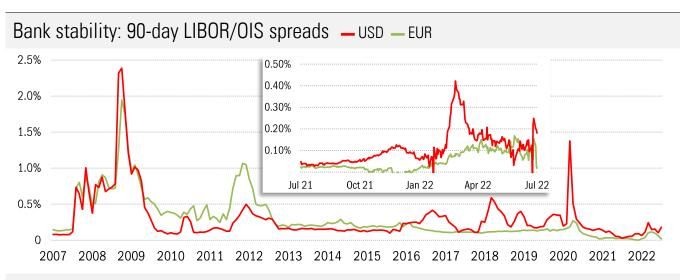


Source: ECB, TrendMacro calculations

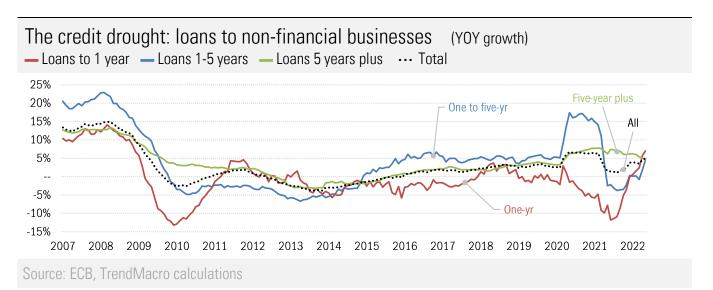
Copyright 2022 Trend Macrolytics LLC. All rights reserved. This document is not to be forwarded to individuals or organizations not authorized by Trend Macrolytics LLC to receive it. For information purposes only; not to be deemed to be recommendations for buying or selling specific securities or to constitute personalized investment advice. Derived from sources deemed to be reliable, but no warranty is made as to accuracy.

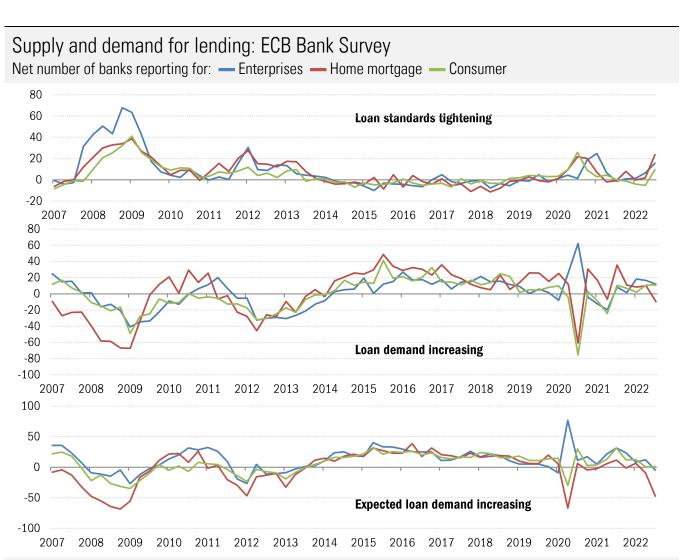


Source: ECB, National central banks, TrendMacro calculations

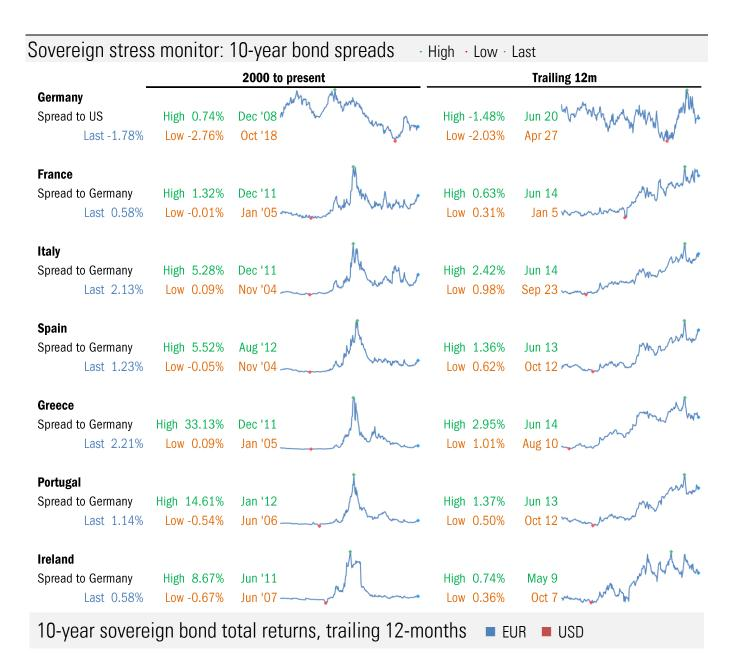


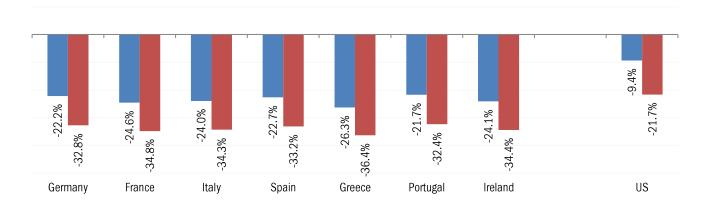
Source: Bloomberg, TrendMacro calculations





Source: ECB, TrendMacro calculations

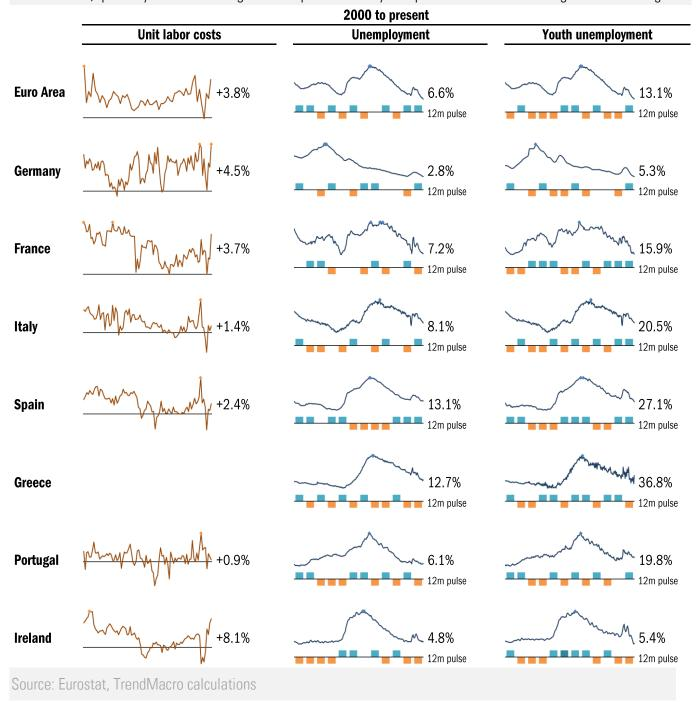




Source: Bloomberg, TrendMacro calculations

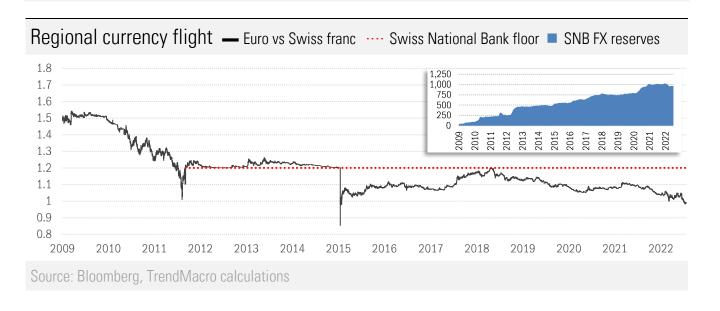
## Labor market in intensive care

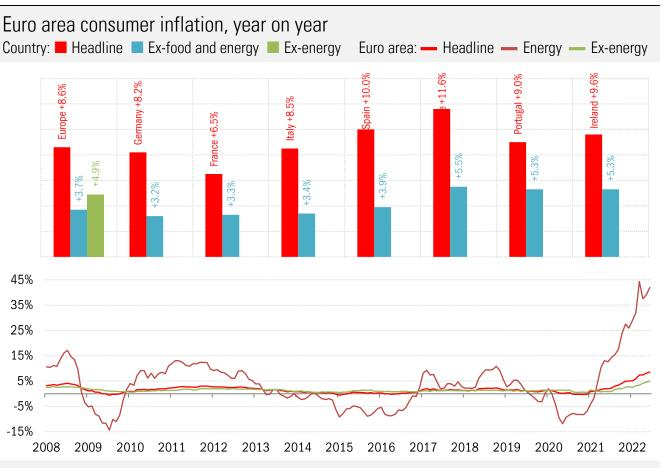
ULC: Nominal, quarterly YOY UE: · High 12m pulse: monthly ■improvement or ■worsening in rate of change



Purchasing Manager Indices							
Manufacturing	Last	Prev	13-month history	Services	Last	Prev	13-month history
Eurozone Jun	52.1	54.6		Eurozone Jun	53.0	56.1	
UK Jun	52.8	54.6		UK Jun	54.3	53.4	
Germany Jun	52.0	54.8		Germany Jun	52.4	55.0	
France Jun	51.4	54.6		France Jun	53.9	58.3	
Italy Jun	50.9	51.9		Italy Jun	58.0	58.0	
Spain Jun	52.6	53.8		Spain Jun	54.0	56.5	
Ireland Jun	53.1	56.4		Ireland Jun	55.6	60.2	
Netherlands Jun	55.9	57.8					
Austria Jun	51.2	56.6					
Greece Jun	51.1	53.8					
Czech Rep Jun	49.0	52.3					

Source: Markit, TrendMacro calculations



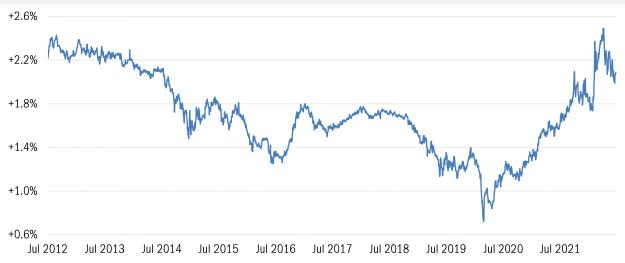


Source: Eurostat, TrendMacro calculations

## Draghi's old dashboard:

Swap-implied inflation expectations since "Whatever it takes"

- 5-year inflation-swap rate, 5 years forward



Source: Bloomberg, TrendMacro calculations