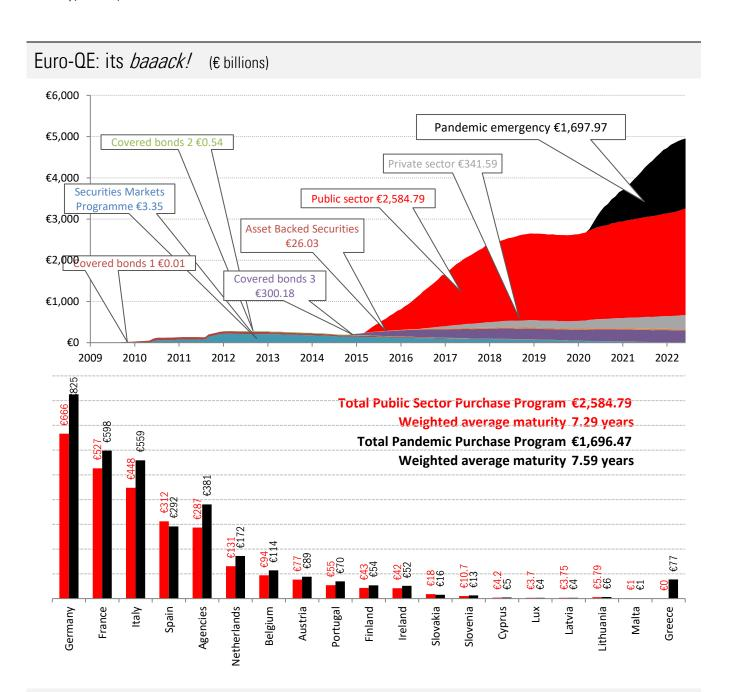


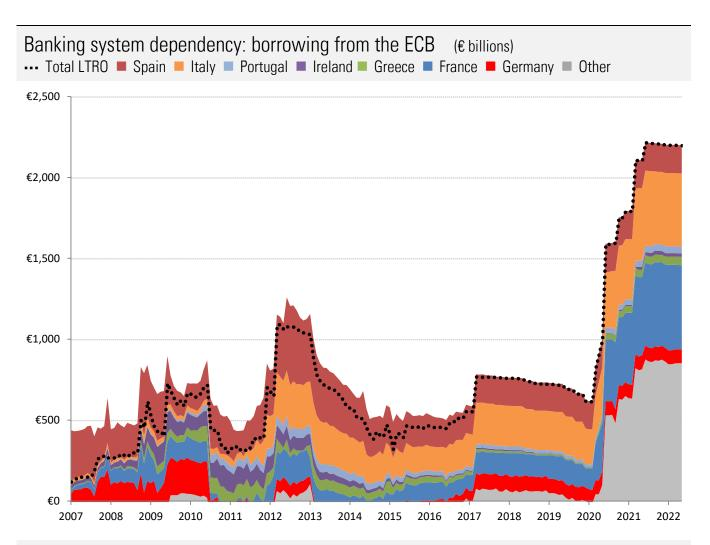
Data Insights: Euro Area Recovery Monitor

Thursday, June 9, 2022

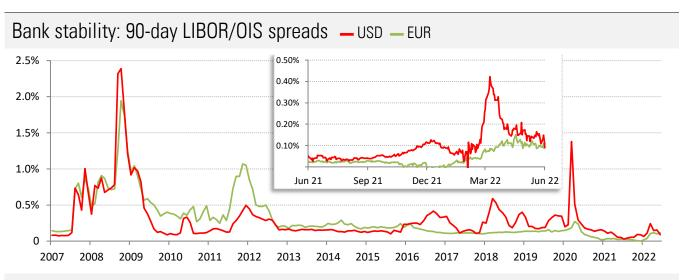


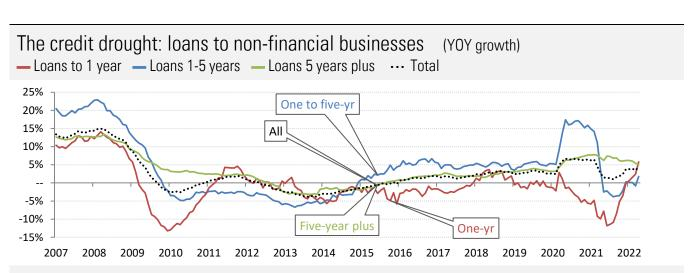
Source: ECB, TrendMacro calculations

Copyright 2022 Trend Macrolytics LLC. All rights reserved. This document is not to be forwarded to individuals or organizations not authorized by Trend Macrolytics LLC to receive it. For information purposes only; not to be deemed to be recommendations for buying or selling specific securities or to constitute personalized investment advice. Derived from sources deemed to be reliable, but no warranty is made as to accuracy.

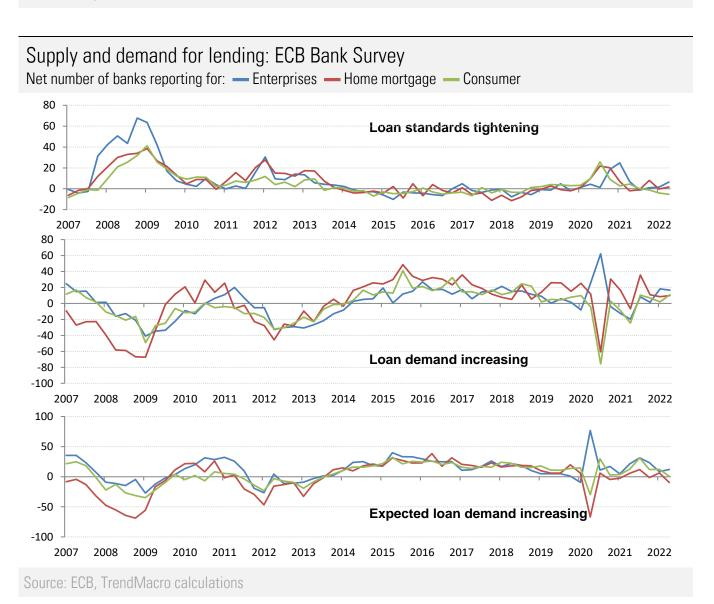


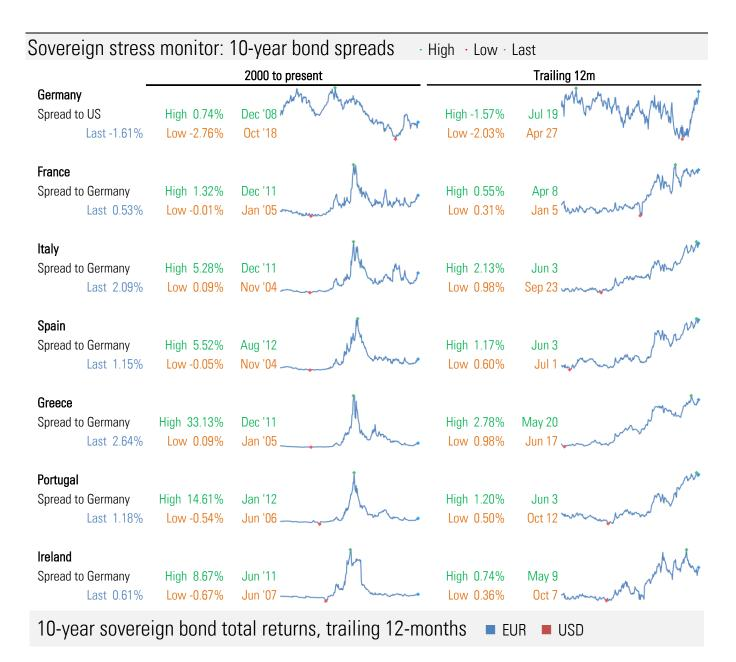
Source: ECB, National central banks, TrendMacro calculations

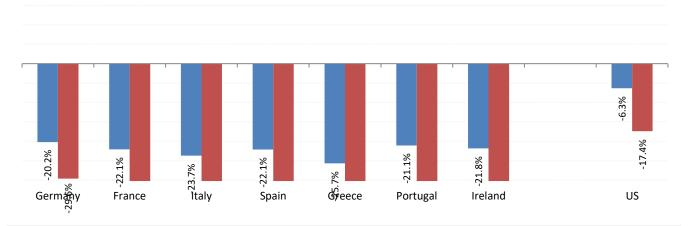








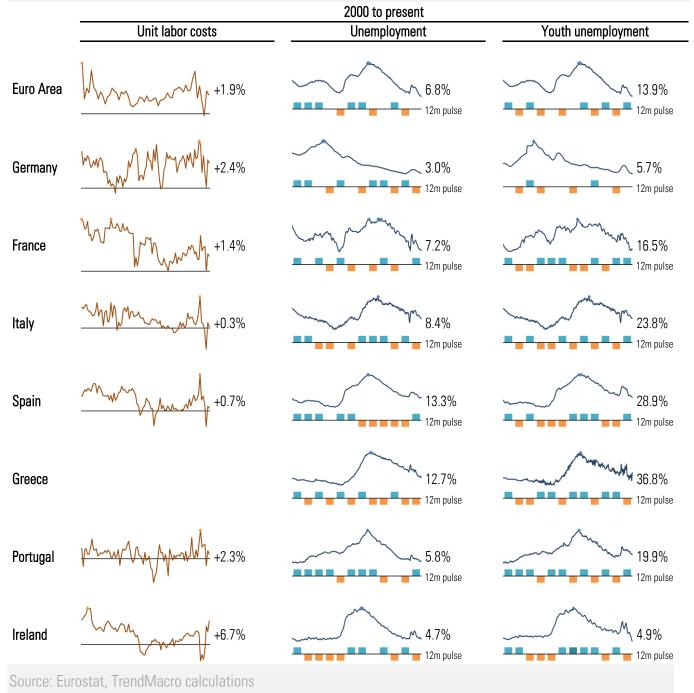




Source: Bloomberg, TrendMacro calculations

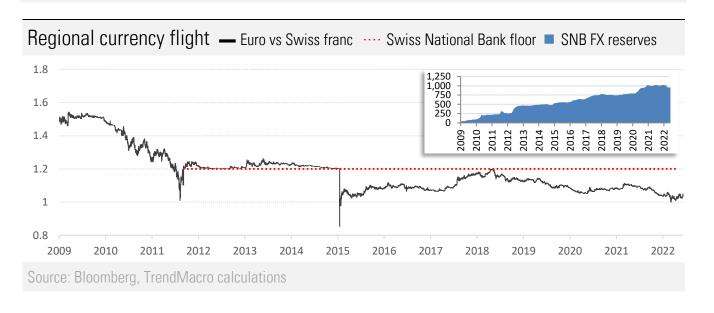
Labor market in intensive care

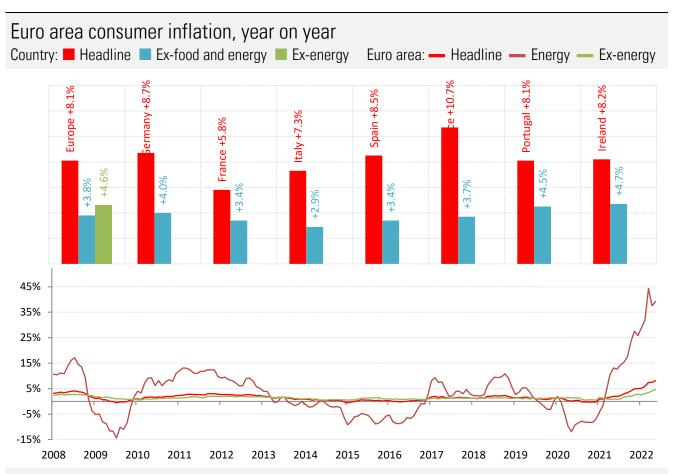
ULC: Nominal, quarterly YOY UE: · High 12m pulse: monthly ■improvement or ■worsening in rate of change



Purchasing Manager Indices							
Manufacturing	Last	Prev	13-month history	Services	Last	Prev	13-month history
Eurozone May	54.6	55.5		Eurozone May	56.1	57.7	
UK May	54.6	55.8		UK May	53.4	58.9	
Germany May	54.8	54.6		Germany May	55.0	57.6	
France May	54.6	55.7		France May	58.3	58.9	
Italy May	51.9	54.5		Italy May	56.7	58.0	
Spain May	53.8	53.3		Spain May	56.5	57.1	
Ireland May	56.4	59.1		Ireland May	60.2	61.7	
Netherlands May	57.8	59.9					
Austria May	56.6	57.9					
Greece May	53.8	54.8					
Czech Rep May	52.3	54.4					





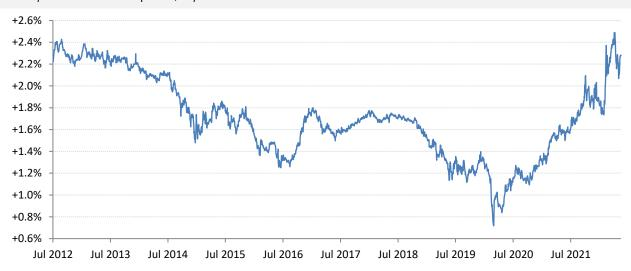


Source: Eurostat, TrendMacro calculations

Draghi's old dashboard:

Swap-implied inflation expectations since "Whatever it takes"

- 5-year inflation-swap rate, 5 years forward



Source: Bloomberg, TrendMacro calculations