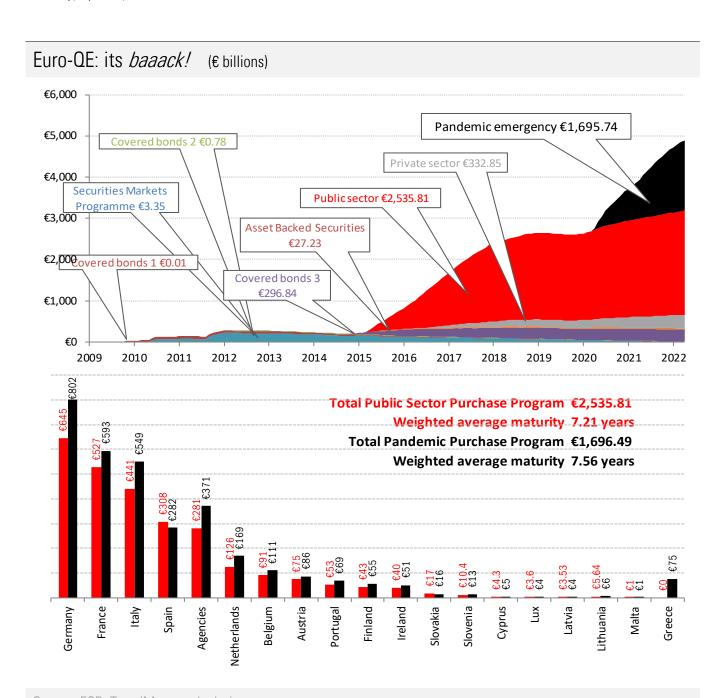


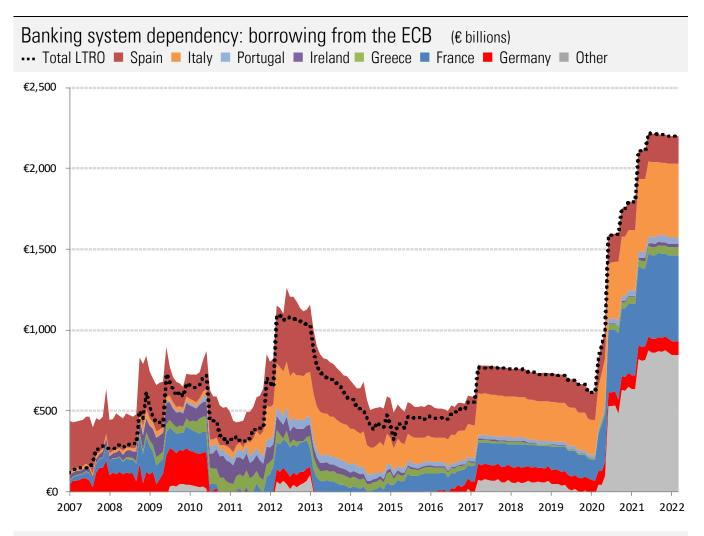
## **Data Insights: Euro Area Recovery Monitor**

Thursday, April 14, 2022

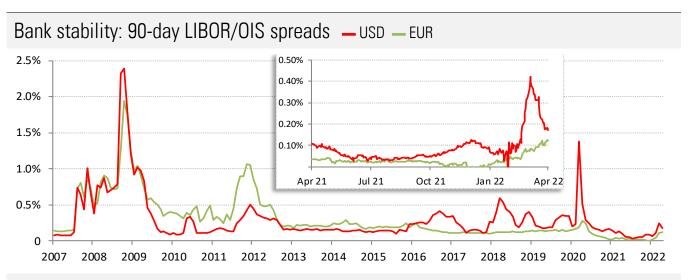


Source: ECB, TrendMacro calculations

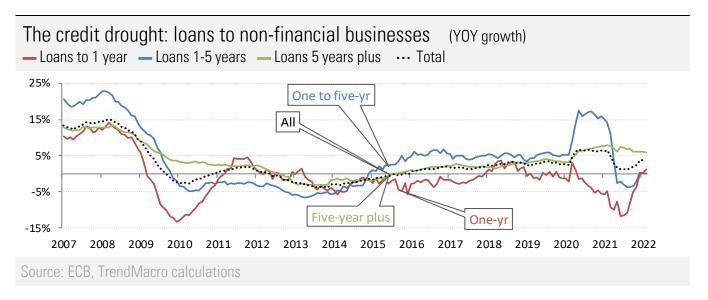
Copyright 2022 Trend Macrolytics LLC. All rights reserved. This document is not to be forwarded to individuals or organizations not authorized by Trend Macrolytics LLC to receive it. For information purposes only; not to be deemed to be recommendations for buying or selling specific securities or to constitute personalized investment advice. Derived from sources deemed to be reliable, but no warranty is made as to accuracy.

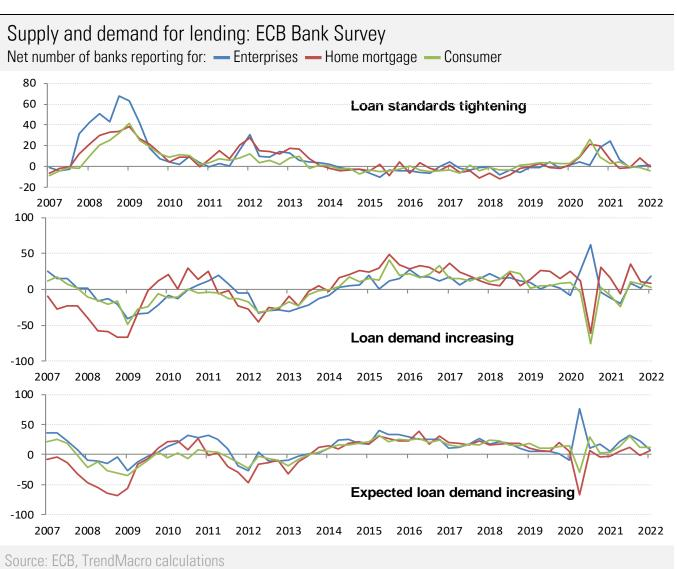


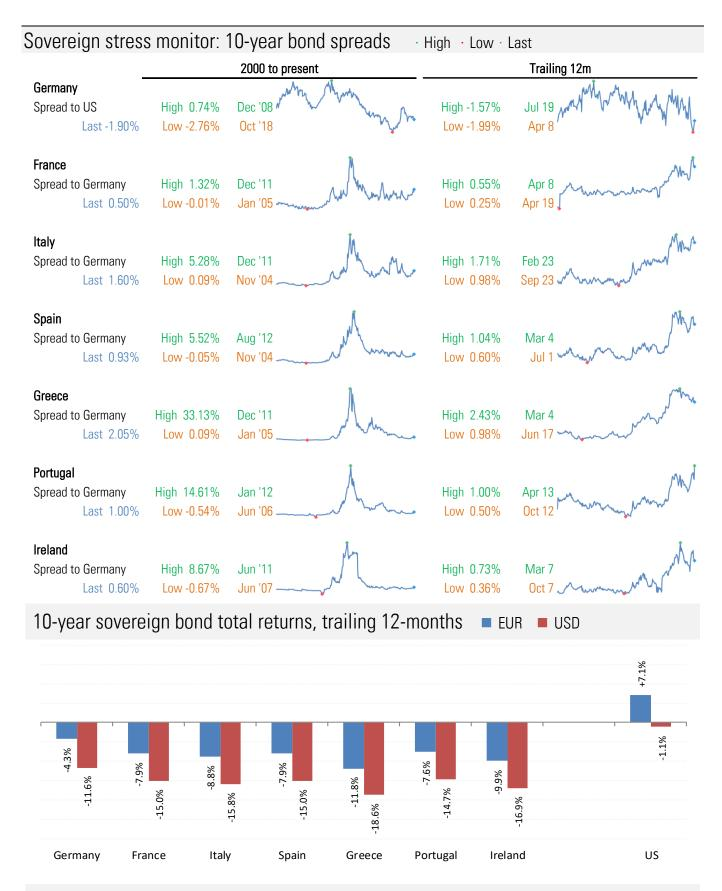
Source: ECB, National central banks, TrendMacro calculations



Source: Bloomberg, TrendMacro calculations

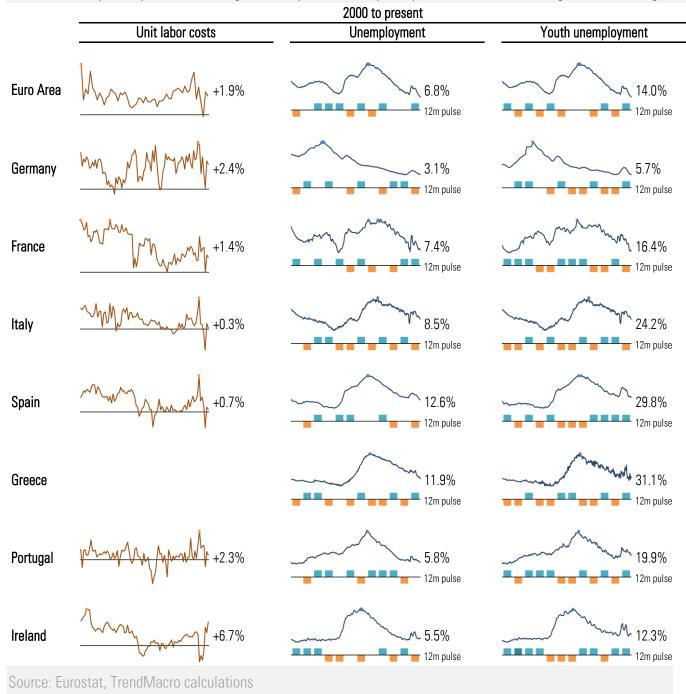






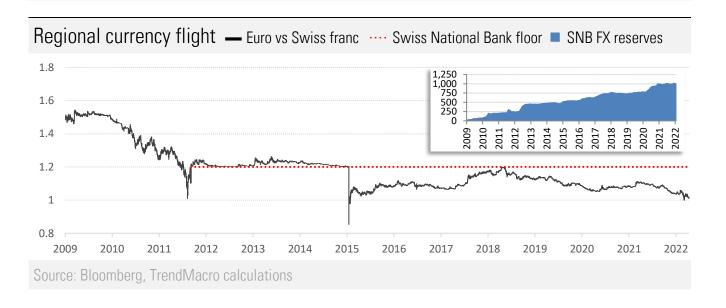
## Labor market in intensive care

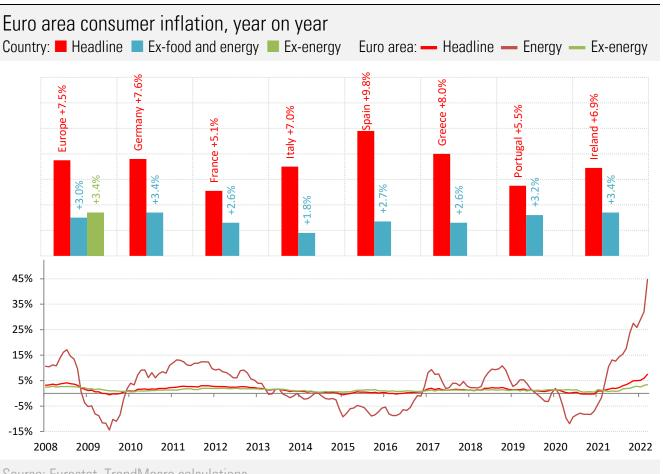
ULC: Nominal, quarterly YOY UE: · High 12m pulse: monthly ■improvement or ■worsening in rate of change



Purchasing Manager Indices							
Manufacturing	Last	Prev	13-month history	Services	Last	Prev	13-month history
Eurozone Mar	56.5	58.2		Eurozone Mar	55.6	55.5	
UK Mar	55.2	58.0		UK Mar	62.6	60.5	
Germany Mar	56.9	58.4		Germany Mar	56.1	55.8	
France Mar	54.7	57.2		France Mar	57.4	55.5	
Italy Mar	55.8	58.3		Italy Mar	47.3	53.1	
Spain Mar	54.2	56.9		Spain Mar	53.4	56.6	
Ireland Mar	59.4	57.8		Ireland Mar	63.4	61.8	
Netherlands Mar	58.4	60.6					
Austria Mar	59.3	58.4					
Greece Mar	54.6	57.8					
Czech Rep Mar	54.7	56.5					

Source: Markit, TrendMacro calculations



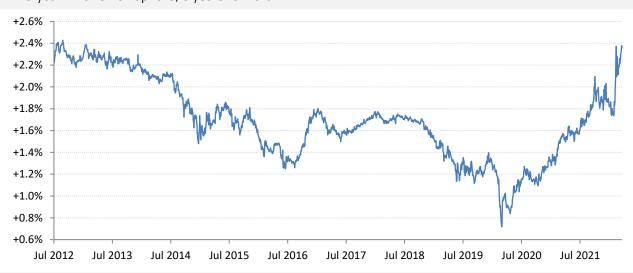


Source: Eurostat, TrendMacro calculations

## Draghi's old dashboard:

Swap-implied inflation expectations since "Whatever it takes"

- 5-year inflation-swap rate, 5 years forward



Source: Bloomberg, TrendMacro calculations