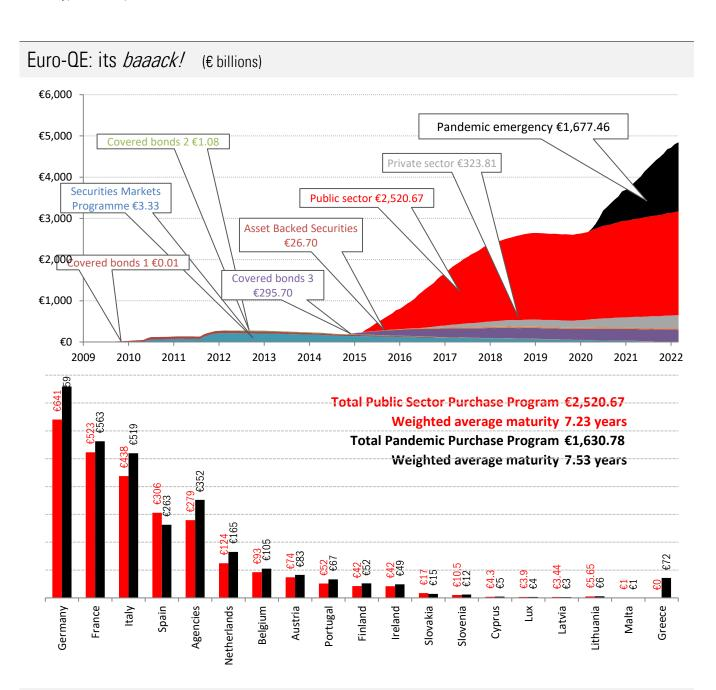


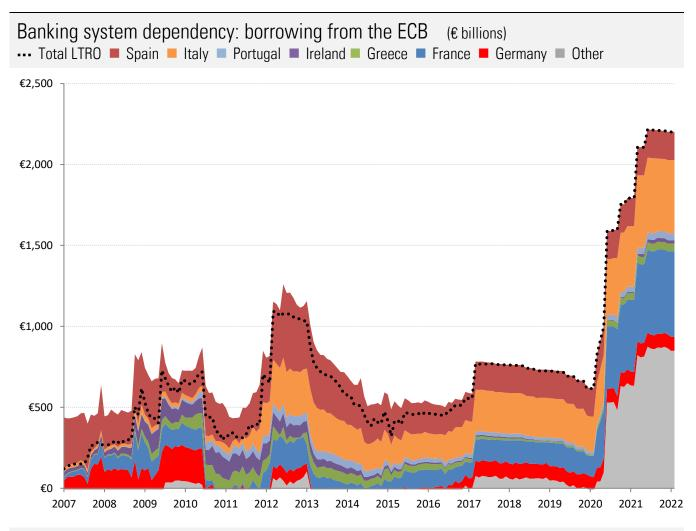
Data Insights: Euro Area Recovery Monitor

Thursday, March 10, 2022

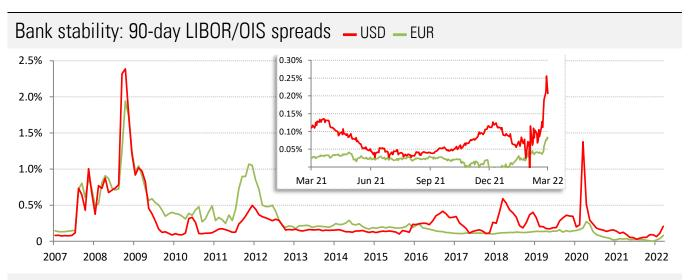


Source: ECB, TrendMacro calculations

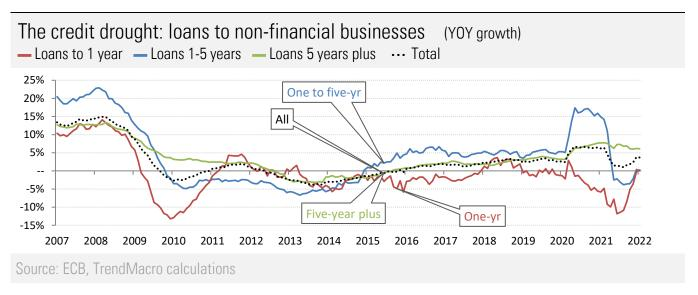
Copyright 2022 Trend Macrolytics LLC. All rights reserved. This document is not to be forwarded to individuals or organizations not authorized by Trend Macrolytics LLC to receive it. For information purposes only; not to be deemed to be recommendations for buying or selling specific securities or to constitute personalized investment advice. Derived from sources deemed to be reliable, but no warranty is made as to accuracy.

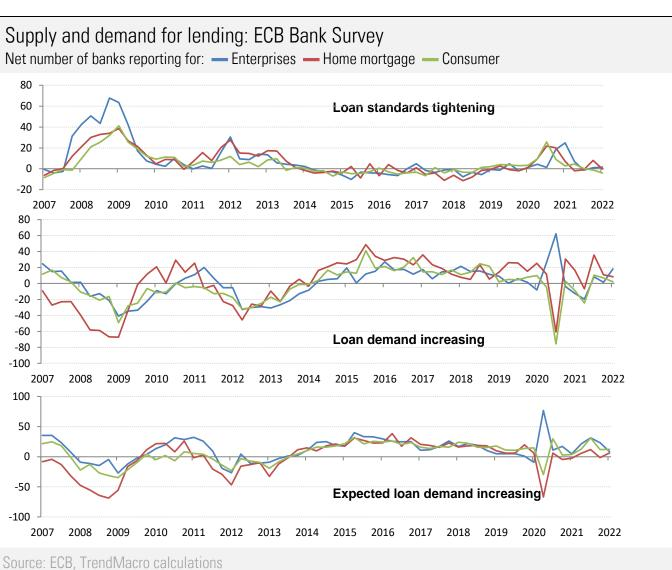


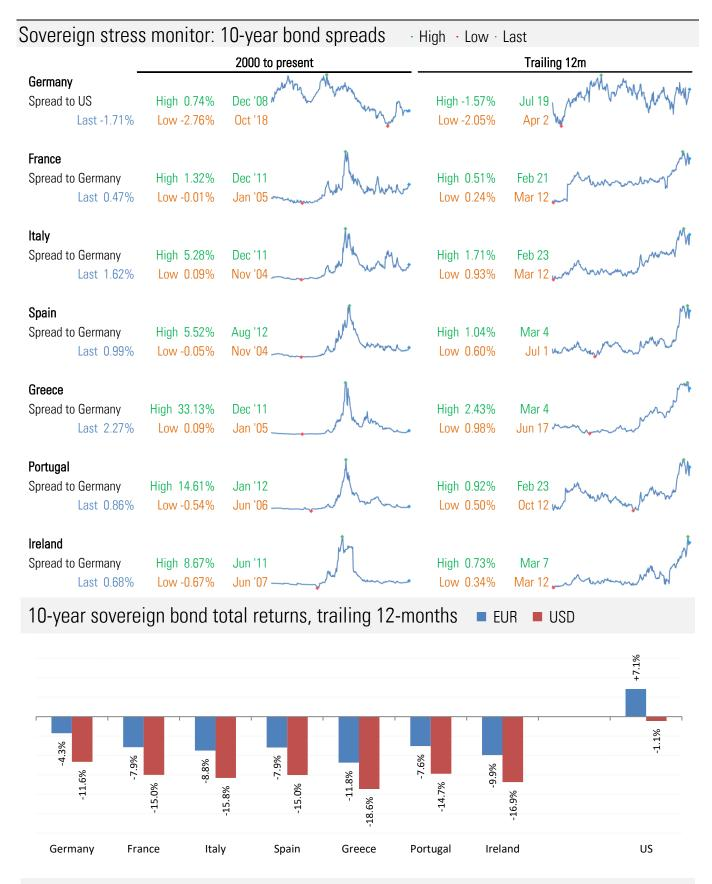
Source: ECB, National central banks, TrendMacro calculations



Source: Bloomberg, TrendMacro calculations



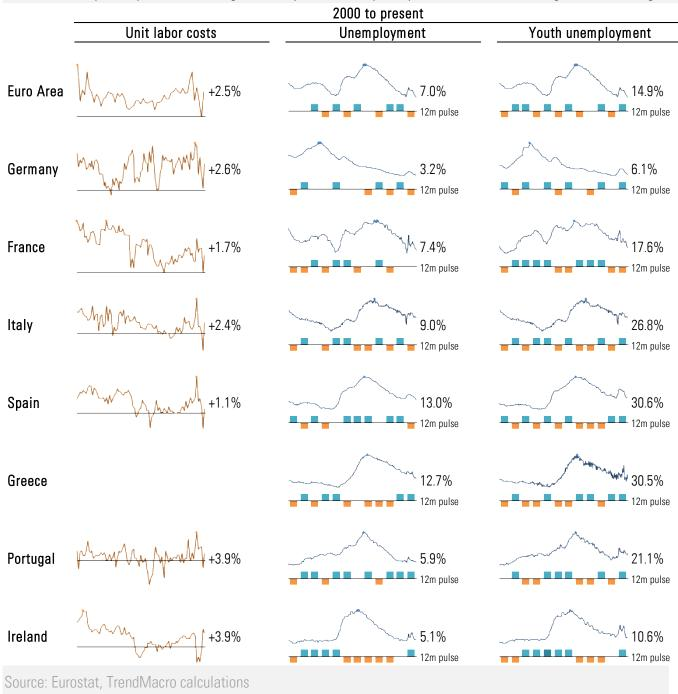




Source: Bloomberg, TrendMacro calculations

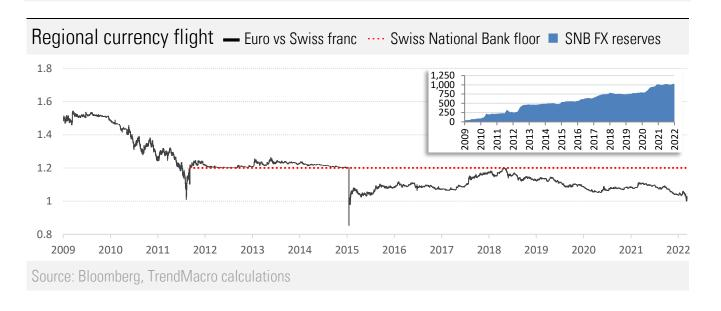
Labor market in intensive care

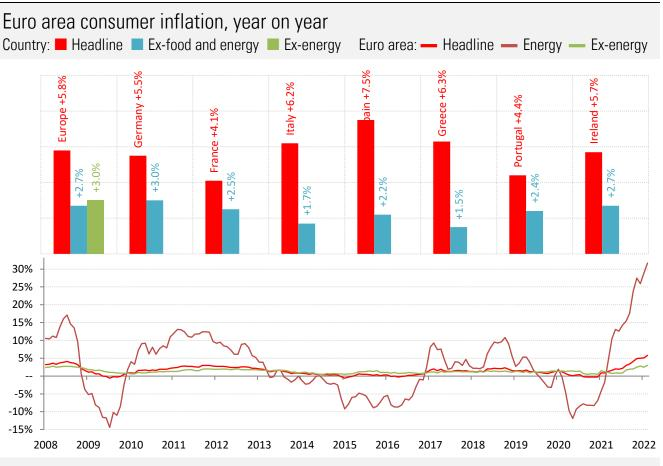
ULC: Nominal, quarterly YOY UE: · High 12m pulse: monthly ■improvement or ■worsening in rate of change



Purchasing Manager Indices							
Manufacturing	Last	Prev	13-month history	Services	Last	Prev	13-month history
Eurozone Feb	58.2	58.7		Eurozone Feb	55.5	51.1	
UK Feb	58.0	57.3		UK Feb	60.5	54.1	
Germany Feb	58.4	59.8		Germany Feb	55.8	52.2	
France Feb	57.2	55.5		France Feb	55.5	53.1	
Italy Feb	58.3	58.3		Italy Feb	48.6	47.3	
Spain Feb	56.9	56.2		Spain Feb	56.6	46.6	
Ireland Feb	57.8	59.4		Ireland Feb	61.8	56.2	
Netherlands Feb	60.6	60.1					
Austria Feb	58.4	61.5					
Greece Feb	57.8	57.9					
Czech Rep Feb	56.5	59.0					

Source: Markit, TrendMacro calculations



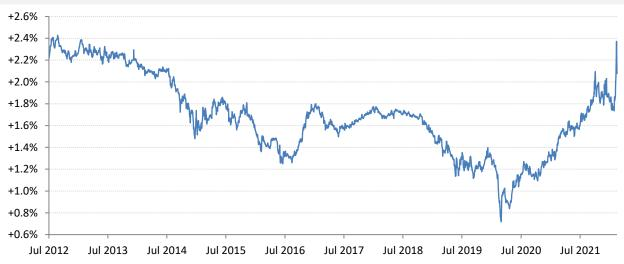


Source: Eurostat, TrendMacro calculations

Draghi's old dashboard:

Swap-implied inflation expectations since "Whatever it takes"

- 5-year inflation-swap rate, 5 years forward



Source: Bloomberg, TrendMacro calculations