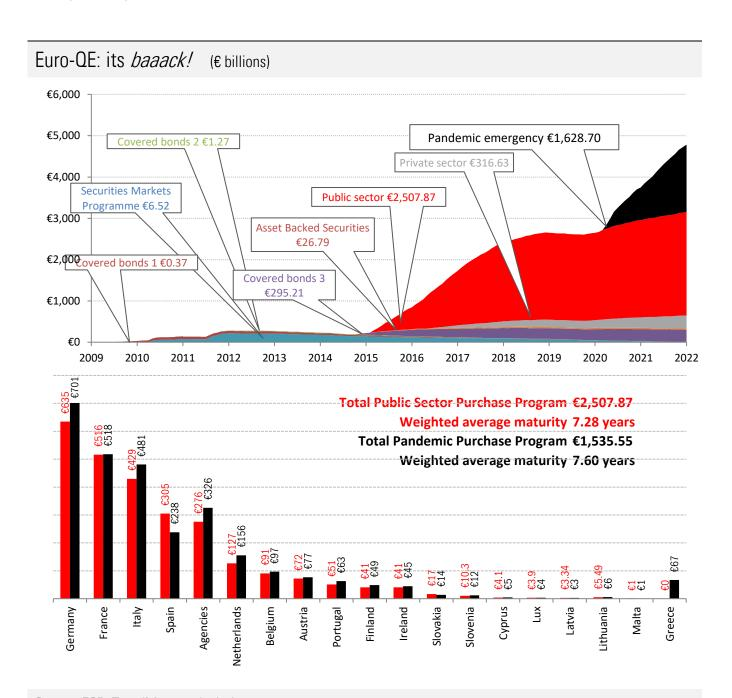


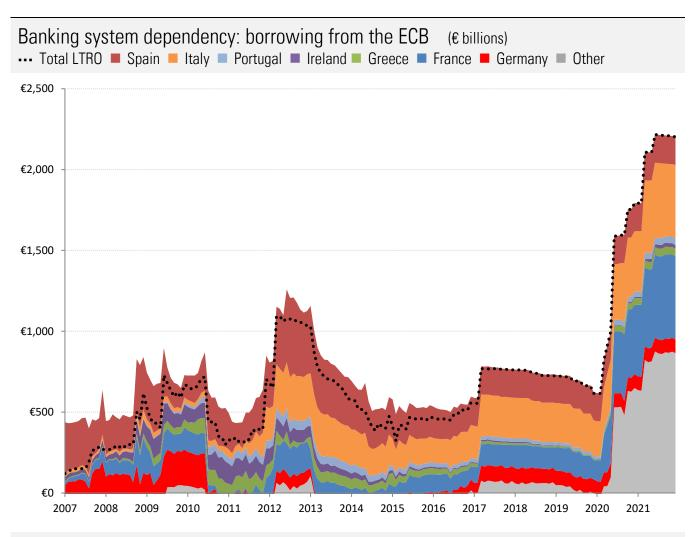
Data Insights: Euro Area Recovery Monitor

Thursday, February 3, 2021

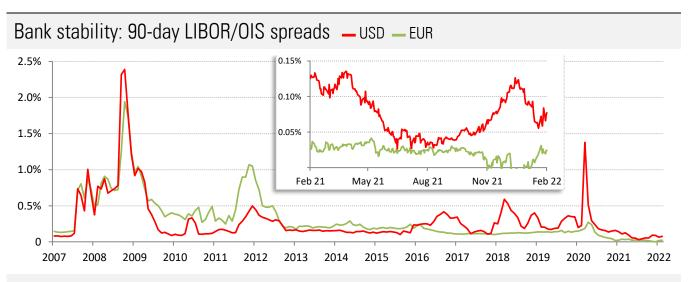


Source: ECB, TrendMacro calculations

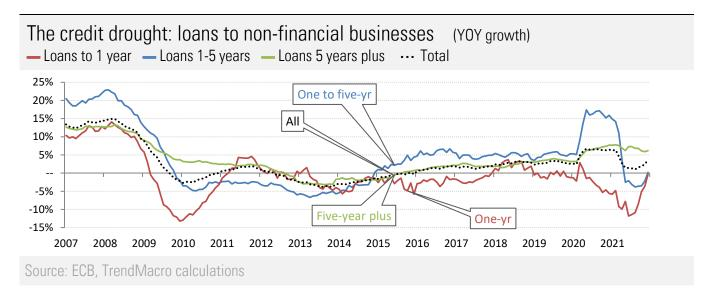
Copyright 2022 Trend Macrolytics LLC. All rights reserved. This document is not to be forwarded to individuals or organizations not authorized by Trend Macrolytics LLC to receive it. For information purposes only; not to be deemed to be recommendations for buying or selling specific securities or to constitute personalized investment advice. Derived from sources deemed to be reliable, but no warranty is made as to accuracy.

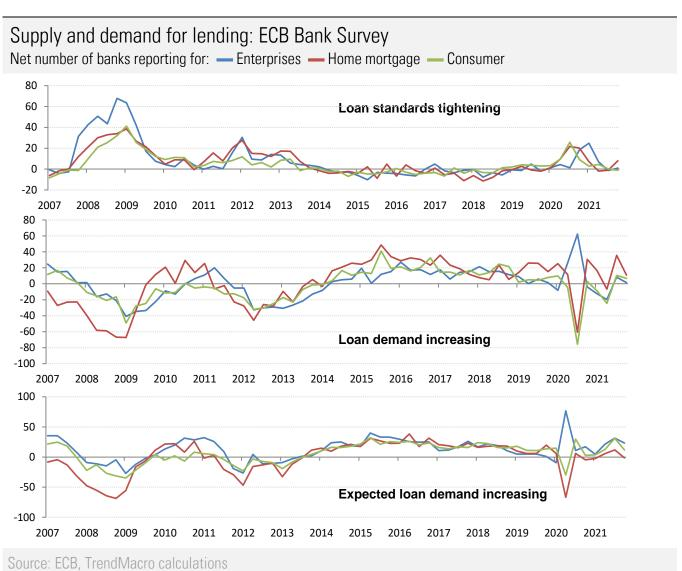


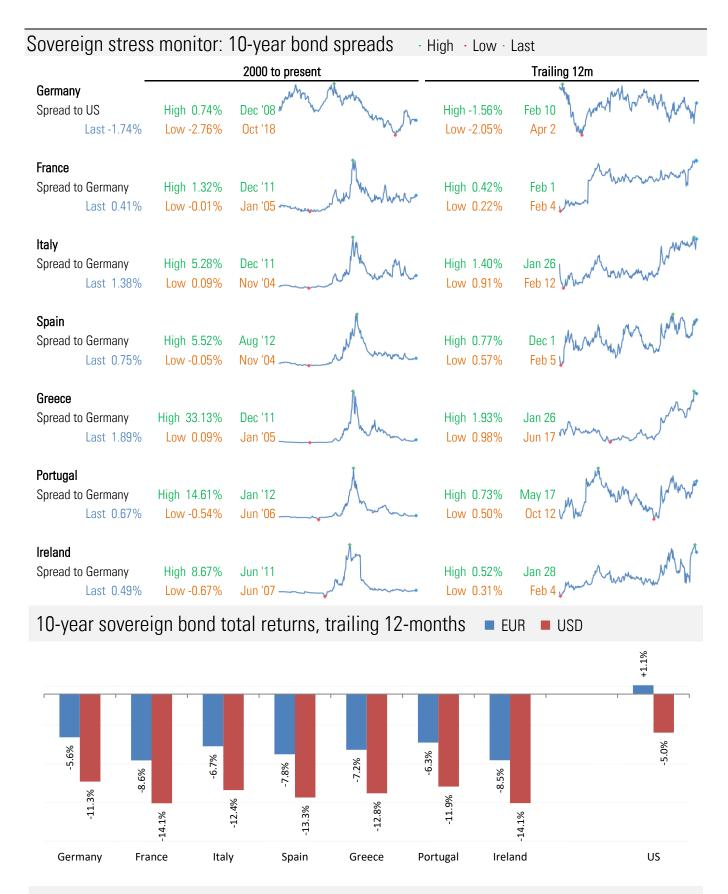
Source: ECB, National central banks, TrendMacro calculations



Source: Bloomberg, TrendMacro calculations



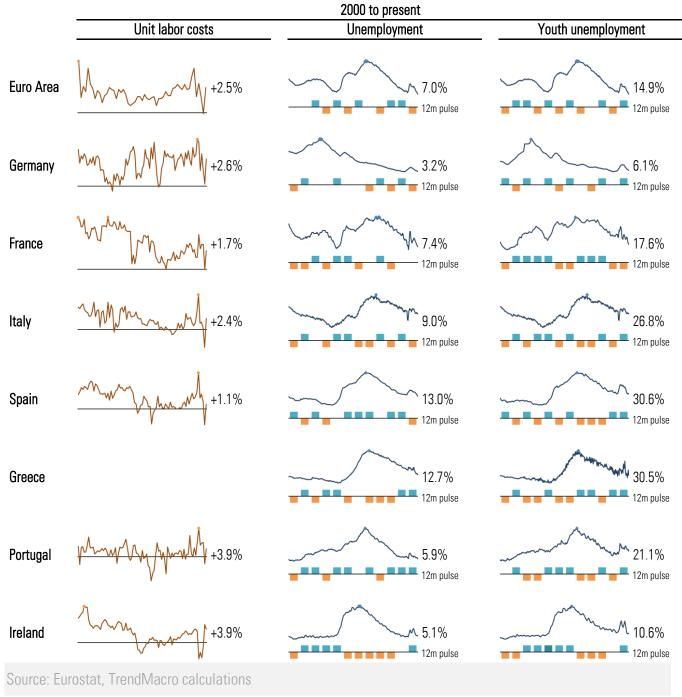




Source: Bloomberg, TrendMacro calculations

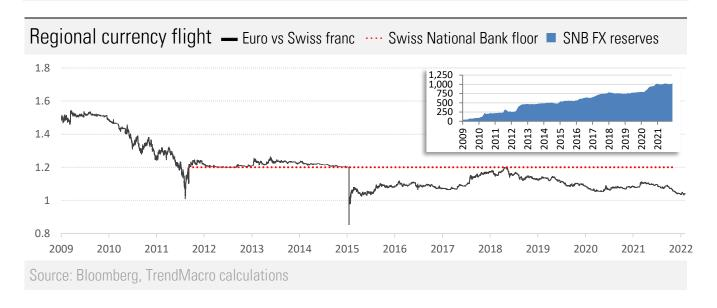
Labor market in intensive care

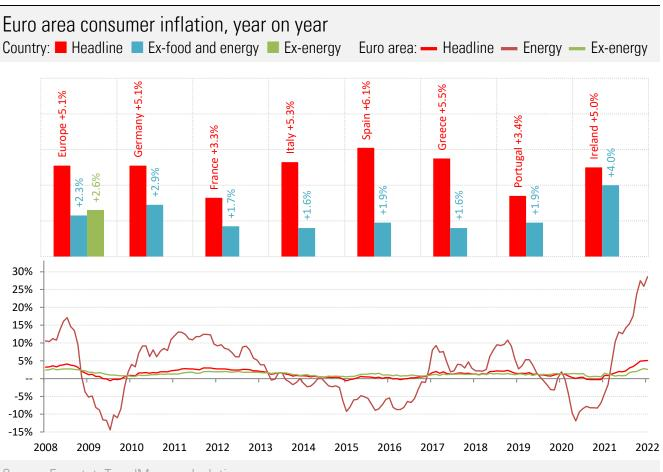
ULC: Nominal, quarterly YOY UE: · High 12m pulse: monthly ■improvement or ■worsening in rate of change



Purchasing Manager Indices							
Manufacturing	Last	Prev	13-month history	Services	Last	Prev	13-month history
Eurozone Jan	58.7	58.0		Eurozone Jan	51.2	53.1	
UK Jan	57.3	57.9		UK Jan	53.3	53.6	
Germany Jan	59.8	57.4		Germany Jan	52.2	48.7	
France Jan	55.5	55.6		France Jan	53.1	57.0	
Italy Jan	58.3	62.0		Italy Dec	44.7	48.8	
Spain Jan	56.2	56.2		Spain Dec	55.8	59.8	
Ireland Jan	59.4	58.3		Ireland Dec	55.4	59.3	
Netherlands Jan	60.1	58.7					
Austria Jan	61.5	58.7					
Greece Jan	57.9	59.0					
Czech Rep Jan	59.0	59.1					

Source: Markit, TrendMacro calculations



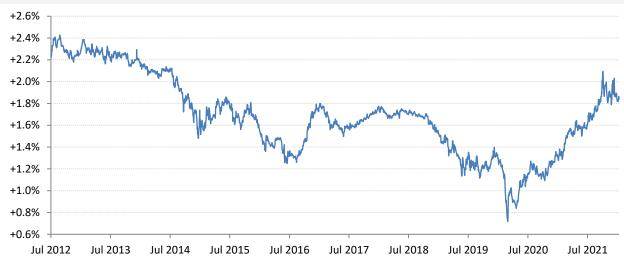


Source: Eurostat, TrendMacro calculations

Draghi's old dashboard:

Swap-implied inflation expectations since "Whatever it takes"

- 5-year inflation-swap rate, 5 years forward



Source: Bloomberg, TrendMacro calculations