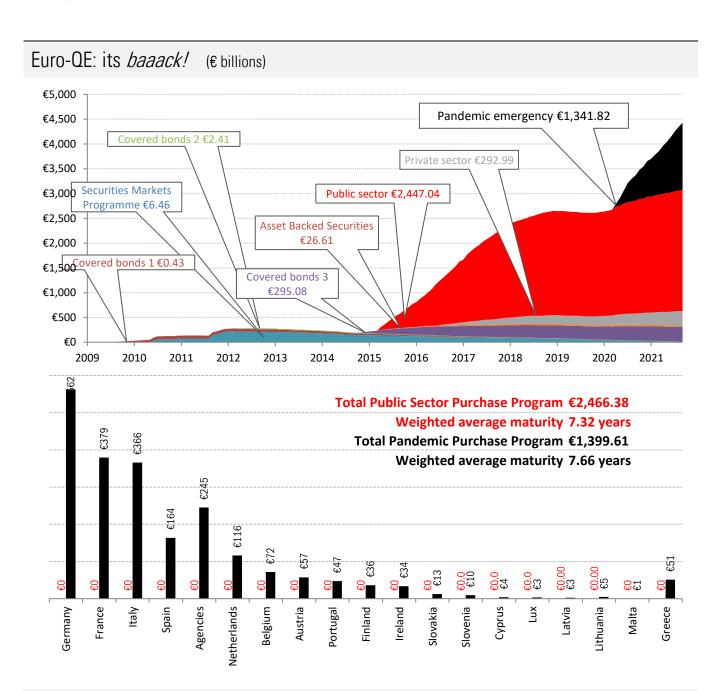


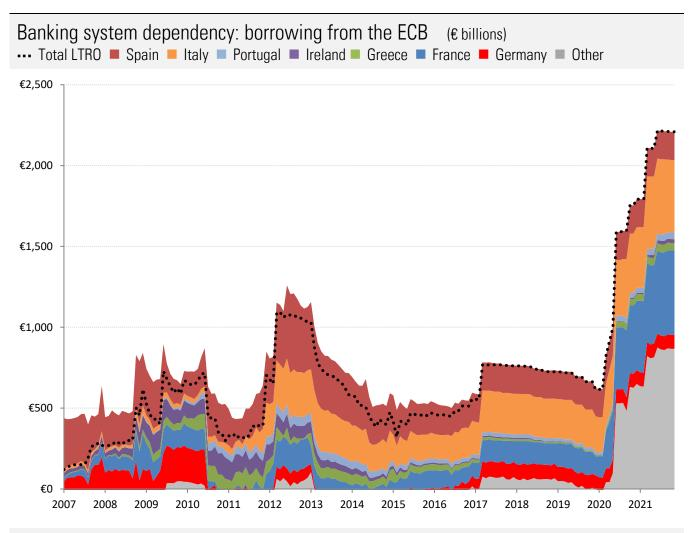
Data Insights: Euro Area Recovery Monitor

Thursday, December 16, 2021

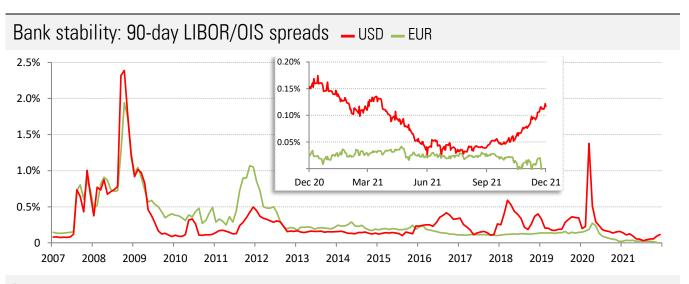


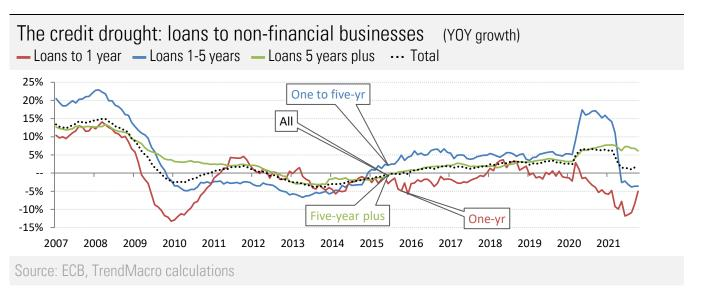
Source: ECB, TrendMacro calculations

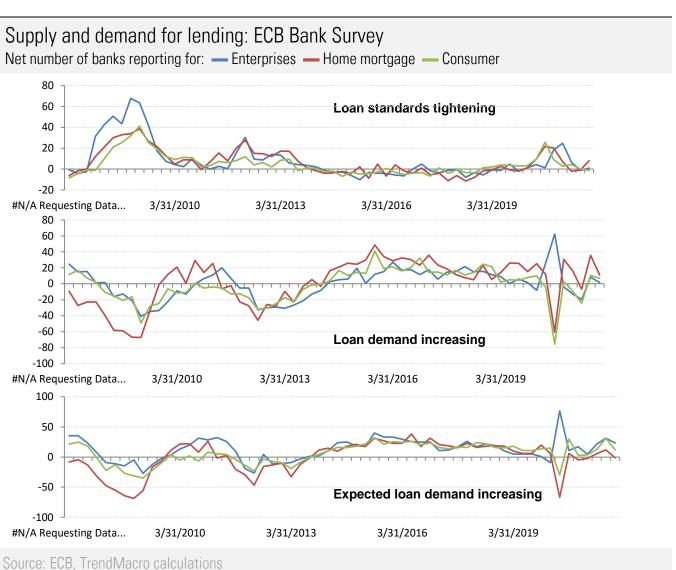
Copyright 2021 Trend Macrolytics LLC. All rights reserved. This document is not to be forwarded to individuals or organizations not authorized by Trend Macrolytics LLC to receive it. For information purposes only; not to be deemed to be recommendations for buying or selling specific securities or to constitute personalized investment advice. Derived from sources deemed to be reliable, but no warranty is made as to accuracy.

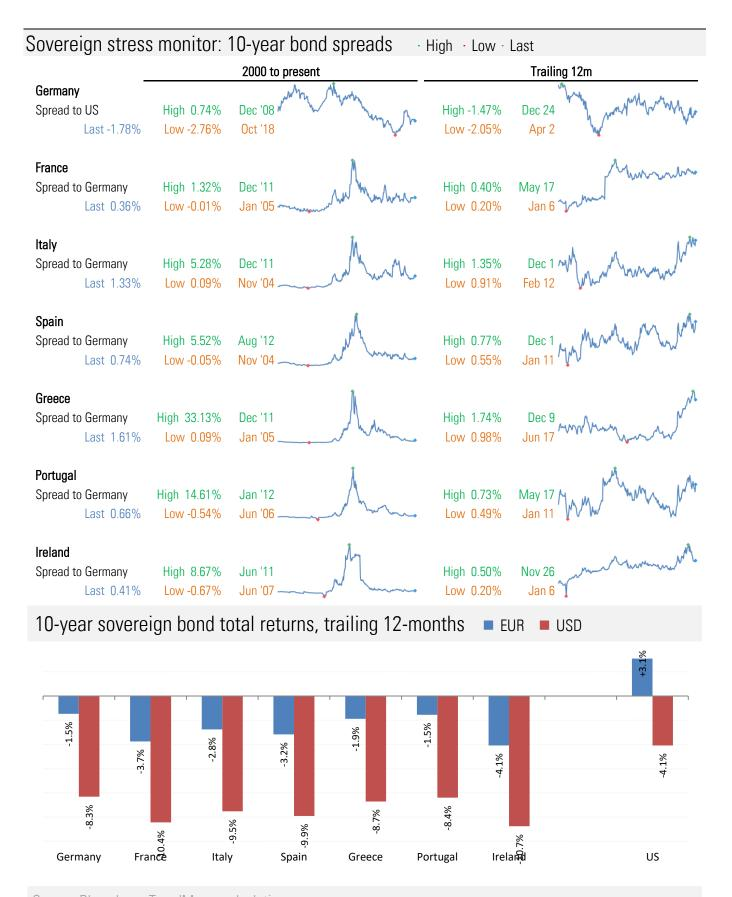


Source: ECB, National central banks, TrendMacro calculations



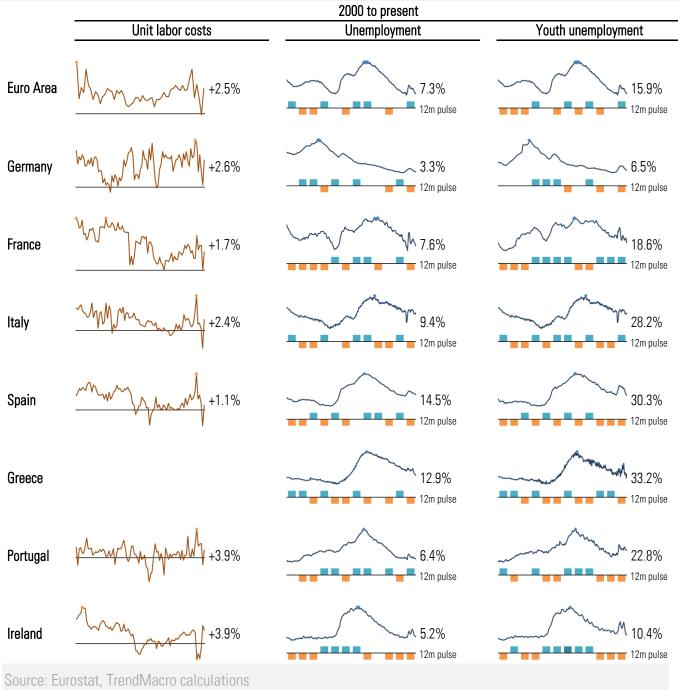






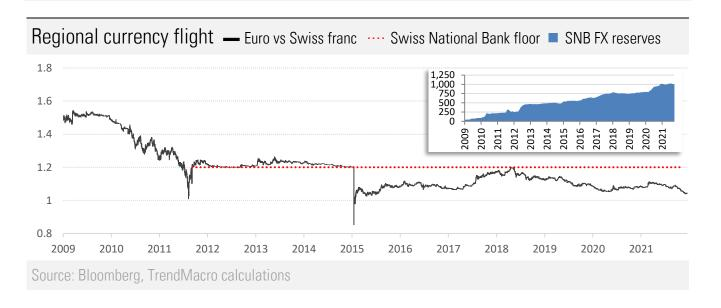
Labor market in intensive care

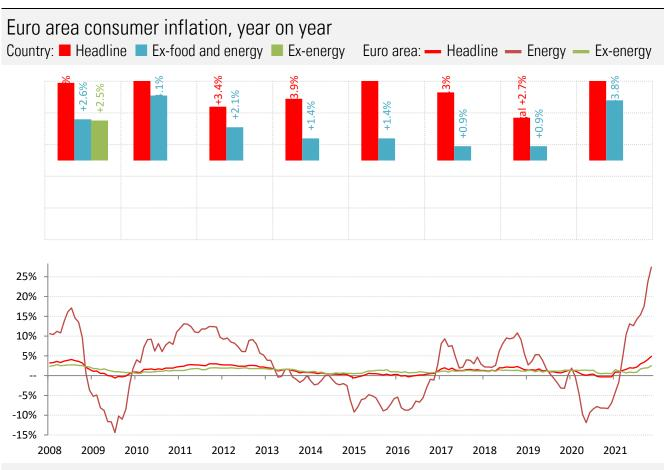
ULC: Nominal, quarterly YOY UE: · High 12m pulse: monthly ■improvement or ■worsening in rate of change



Purchasing M	anage	r Indio	ces				
Manufacturing	Last	Prev	13-month history	Services	Last	Prev	13-month history
Eurozone Dec	58.0	58.4		Eurozone Dec	53.3	55.9	
UK Dec	57.6	58.1		UK Dec	53.2	58.5	
Germany Dec	57.9	57.4		Germany Dec	48.4	52.7	
France Dec	54.9	55.9		France Dec	57.1	57.4	
Italy Nov	62.8	61.1		Italy Nov	39.7	44.7	
Spain Nov	57.1	57.4		Spain Nov	59.8	56.6	
Ireland Nov	59.9	62.1		Ireland Nov	59.3	63.4	
Netherlands Nov	60.7	62.5					
Austria Nov	58.1	60.6					
Greece Nov	58.8	58.9					
Czech Rep Nov	57.1	55.1					

Source: Markit, TrendMacro calculations



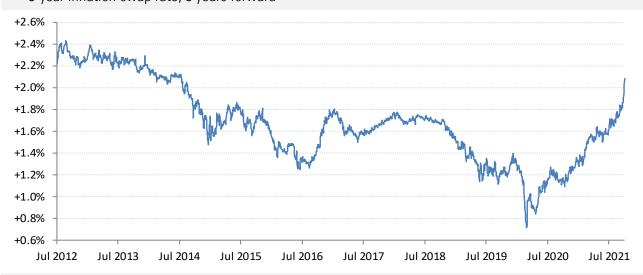


Source: Eurostat, TrendMacro calculations

Draghi's old dashboard:

Swap-implied inflation expectations since "Whatever it takes"

- 5-year inflation-swap rate, 5 years forward



Source: Bloomberg, TrendMacro calculations