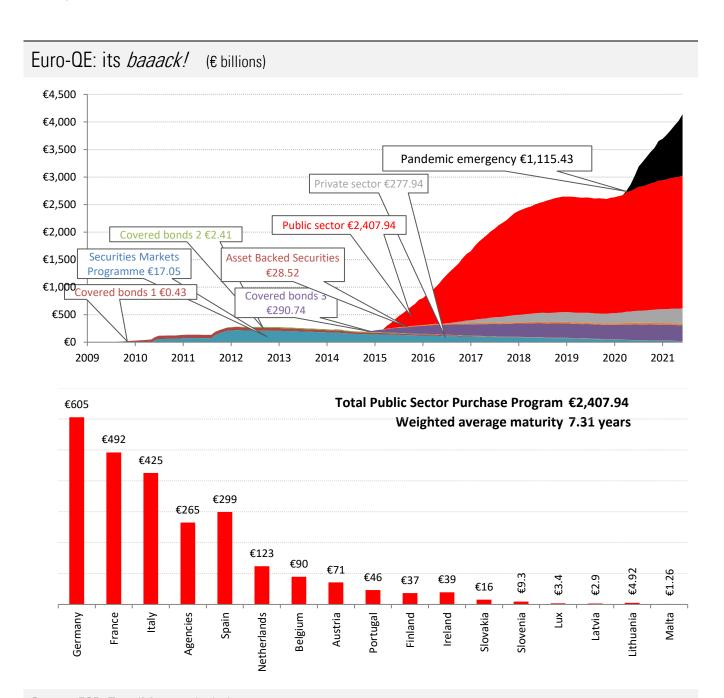


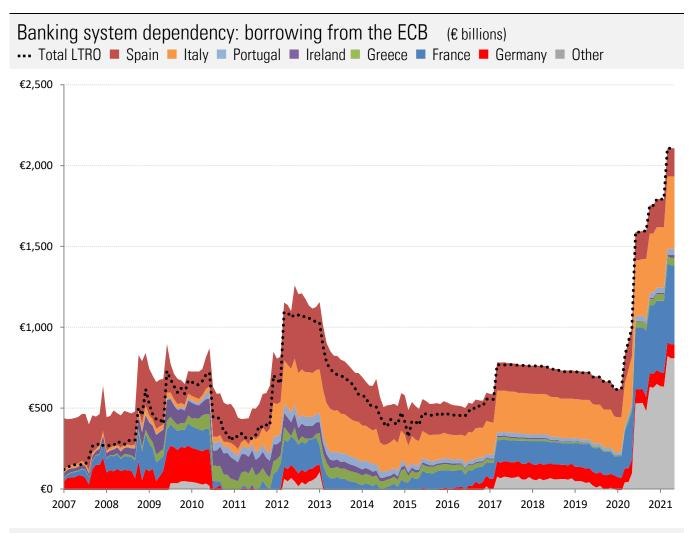
Data Insights: Euro Area Recovery Monitor

Thursday, June 10, 2020

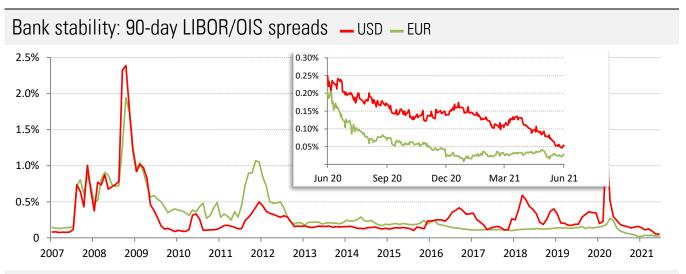


Source: ECB, TrendMacro calculations

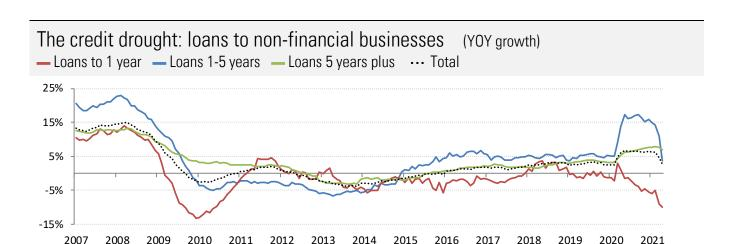
Copyright 2021 Trend Macrolytics LLC. All rights reserved. This document is not to be forwarded to individuals or organizations not authorized by Trend Macrolytics LLC to receive it. For information purposes only; not to be deemed to be recommendations for buying or selling specific securities or to constitute personalized investment advice. Derived from sources deemed to be reliable, but no warranty is made as to accuracy.



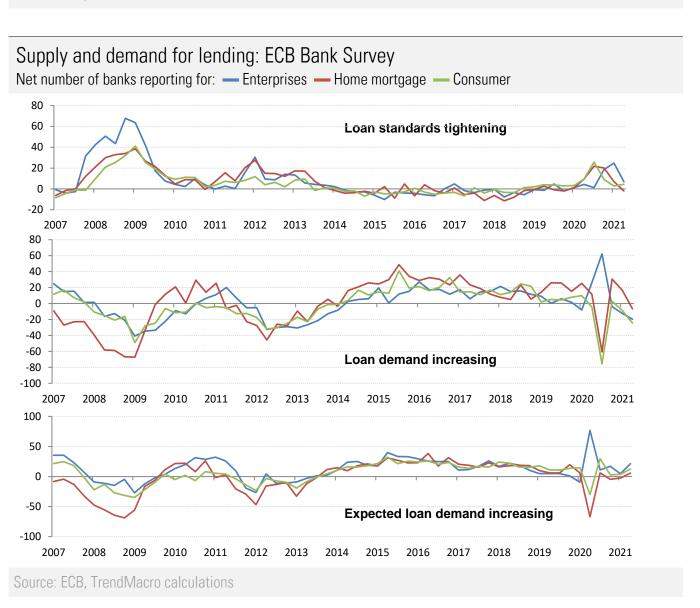
Source: ECB, National central banks, TrendMacro calculations

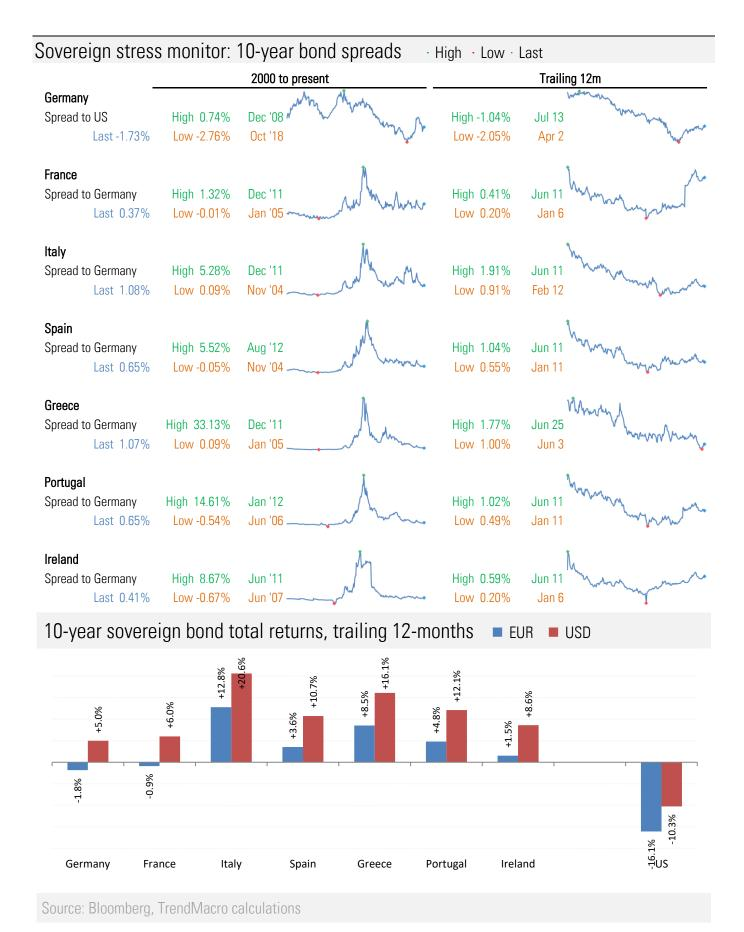


Source: Bloomberg, TrendMacro calculations



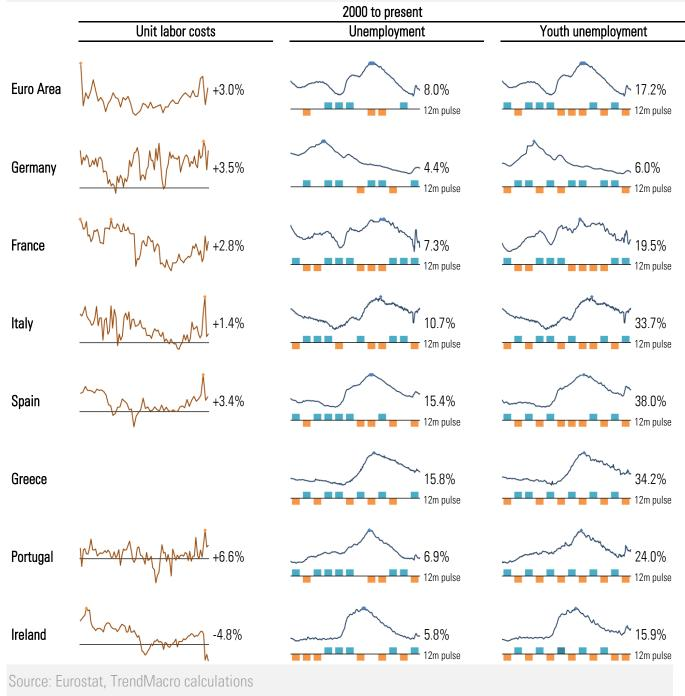
Source: ECB, TrendMacro calculations





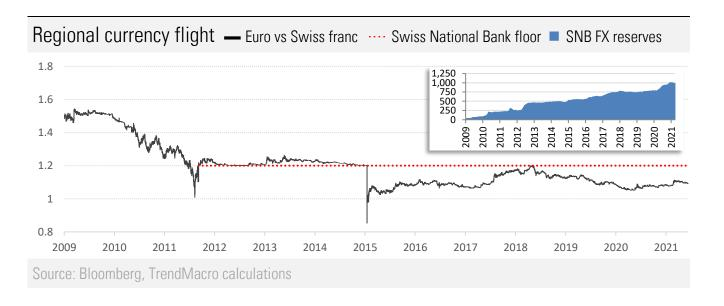
Labor market in intensive care

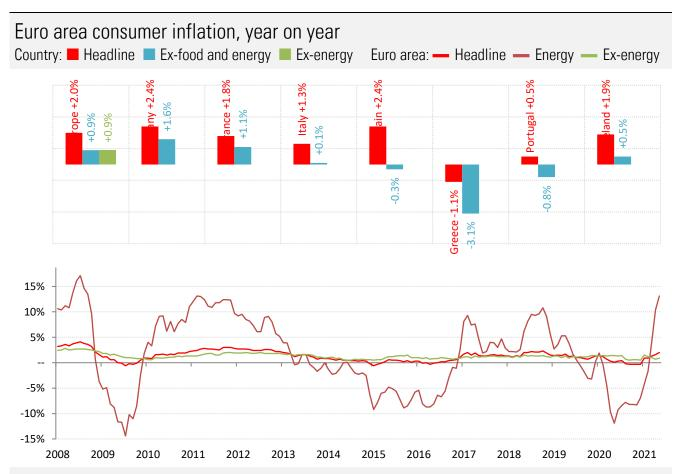
ULC: Nominal, quarterly YOY UE: · High 12m pulse: monthly ■improvement or ■worsening in rate of change



Purchasing Manager Indices							
Manufacturing	Last	Prev	13-month history	Services	Last	Prev	13-month history
Eurozone May	63.1	62.9		Eurozone May	55.2	50.5	
UK May	65.6	60.9		UK May	62.9	61.0	
Germany May	64.4	66.2		Germany May	52.8	49.9	
France May	59.4	58.9		France May	56.6	50.3	
Italy May	62.3	60.7		Italy May	46.4	51.6	
Spain May	59.4	57.7		Spain May	59.4	54.6	
Ireland May	64.1	60.8		Ireland May	62.1	57.7	
Netherlands May	69.4	67.2					
Austria May	66.4	64.7					
Greece May	58.0	54.4					
Czech Rep May	61.8	58.9					

Source: Markit, TrendMacro calculations



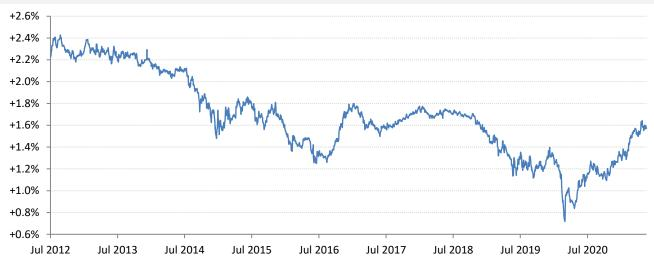


Source: Eurostat, TrendMacro calculations

Draghi's old dashboard:

Swap-implied inflation expectations since "Whatever it takes"

- 5-year inflation-swap rate, 5 years forward



Source: Bloomberg, TrendMacro calculations