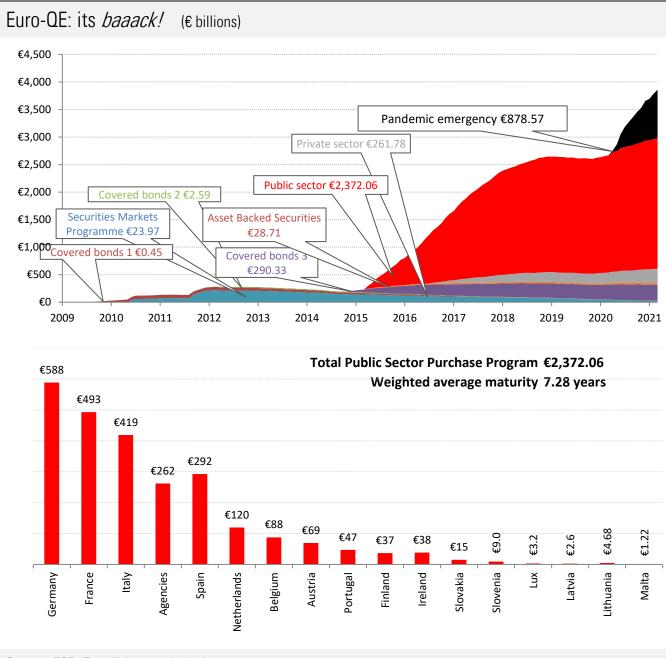


Trend Macrolytics, LLC Donald Luskin, Chief Investment Officer Thomas Demas, Managing Director Michael Warren, Energy Strategist

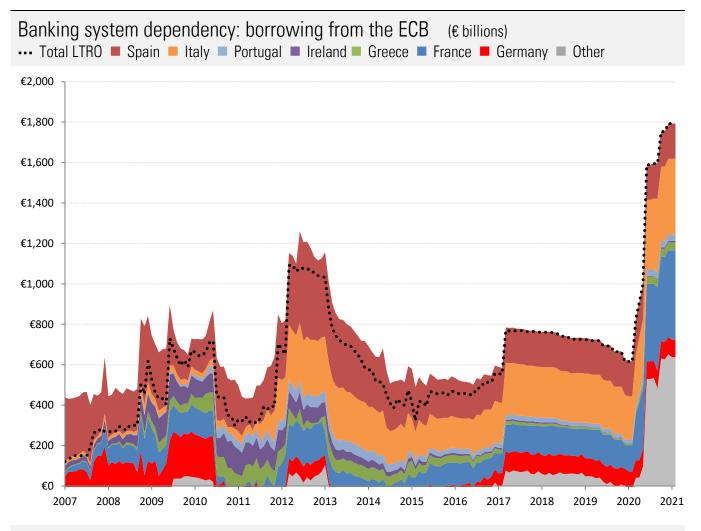
Data Insights: Euro Area Recovery Monitor

Thursday, March 11, 2020

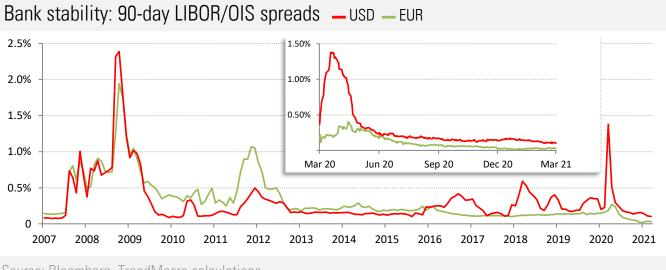


Source: ECB, TrendMacro calculations

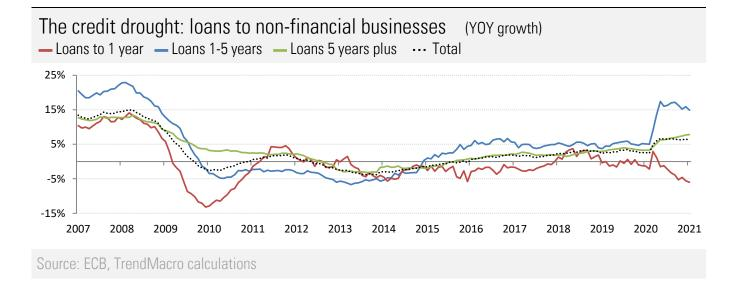
Copyright 2021 Trend Macrolytics LLC. All rights reserved. This document is not to be forwarded to individuals or organizations not authorized by Trend Macrolytics LLC to receive it. For information purposes only; not to be deemed to be recommendations for buying or selling specific securities or to constitute personalized investment advice. Derived from sources deemed to be reliable, but no warranty is made as to accuracy.



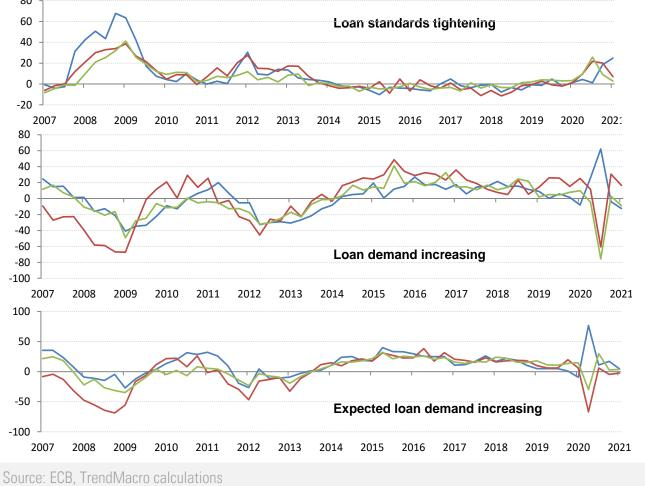
Source: ECB, National central banks, TrendMacro calculations

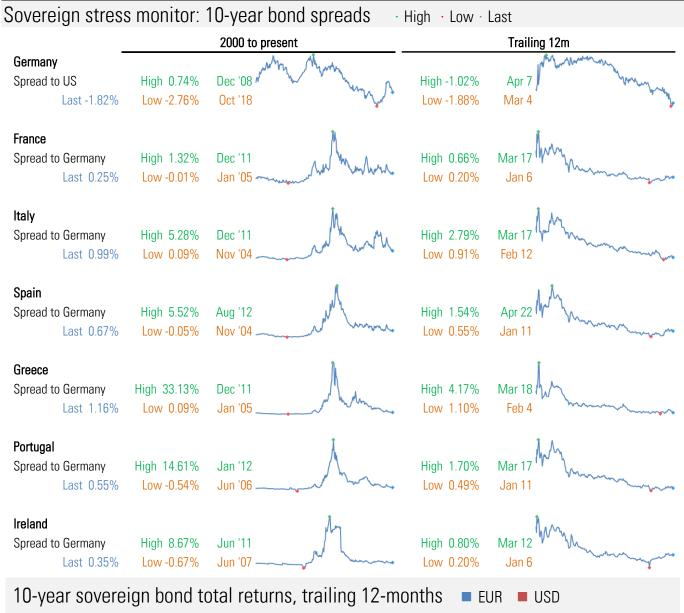


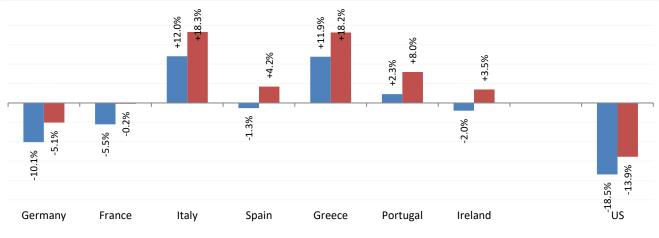
Source: Bloomberg, TrendMacro calculations



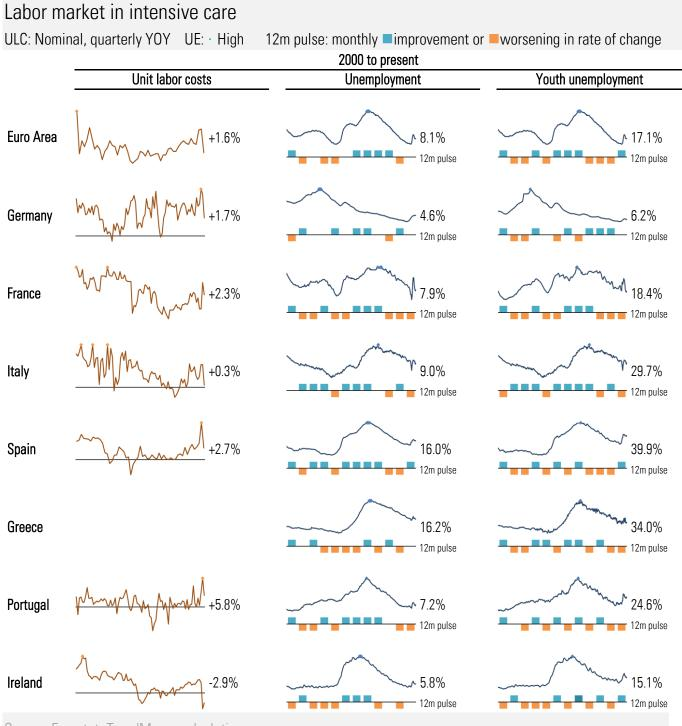






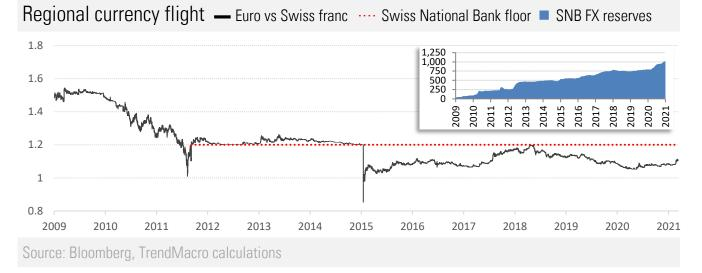


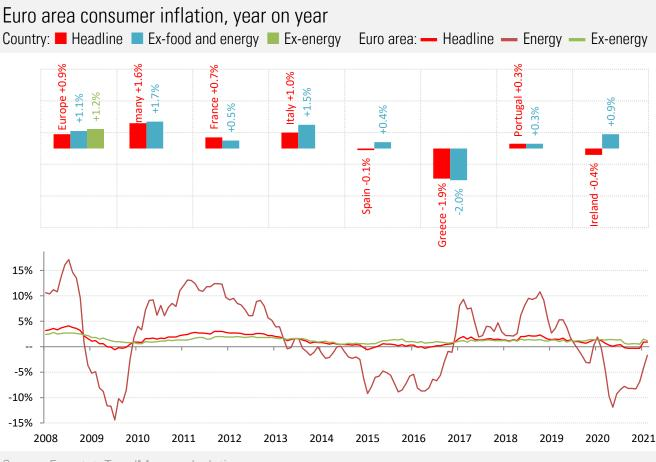
Source: Bloomberg, TrendMacro calculations



Source: Eurostat, TrendMacro calculations

| Purchasing Manager Indices | | | | | | | |
|---|------|------|--|--------------|------|------|--|
| Manufacturing | Last | Prev | 13-month history | Services | Last | Prev | 13-month history |
| Eurozone Feb | 57.9 | 54.8 | \checkmark | Eurozone Feb | 45.7 | 45.4 | |
| UK Feb | 55.1 | 54.1 | | UK Feb | 49.5 | 39.5 | |
| Germany Feb | 60.7 | 57.1 | | Germany Feb | 45.7 | 46.7 | \bigvee |
| France Feb | 56.1 | 51.6 | \bigvee | France Feb | 45.6 | 47.3 | $\bigvee \\$ |
| Italy Feb | 56.9 | 55.1 | | Italy Feb | 17.4 | 10.8 | \bigvee |
| Spain Feb | 52.9 | 49.3 | \bigvee | Spain Feb | 43.1 | 41.7 | $\bigvee \\ \\ \\ \\ \\ \\ \\ \\ \\ \\ \\ \\ \\ \\ \\ \\ \\ \\ \\$ |
| Ireland Feb | 52.0 | 51.8 | $\bigvee \\$ | Ireland Feb | 41.2 | 36.2 | |
| Netherlands Feb | 59.6 | 58.8 | | | | | |
| Austria Feb | 58.3 | 54.2 | \checkmark | | | | |
| Greece Feb | 49.4 | 50.0 | $\bigvee \\ \\ \\ \\ \\ \\ \\ \\ \\ \\ \\ \\ \\ \\ \\ \\ \\ \\ \\$ | | | | |
| Czech Rep Feb | 56.5 | 57.0 | ~ | | | | |
| Source: Markit, TrendMacro calculations | | | | | | | |

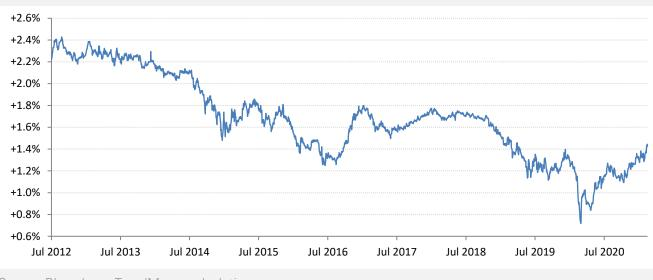




Source: Eurostat, TrendMacro calculations

Draghi's old dashboard:

swap-implied inflation expectations since "Whatever it takes"



- 5-year inflation-swap rate, 5 years forward

Source: Bloomberg, TrendMacro calculations