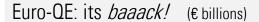
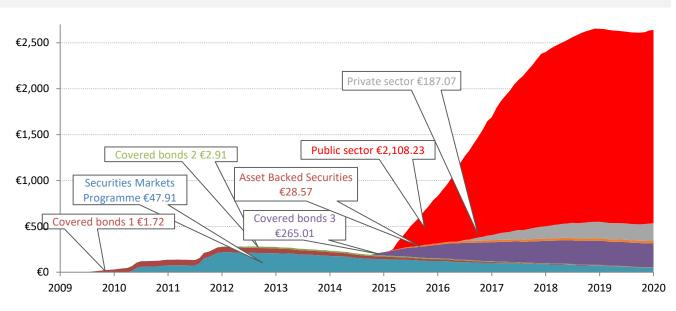
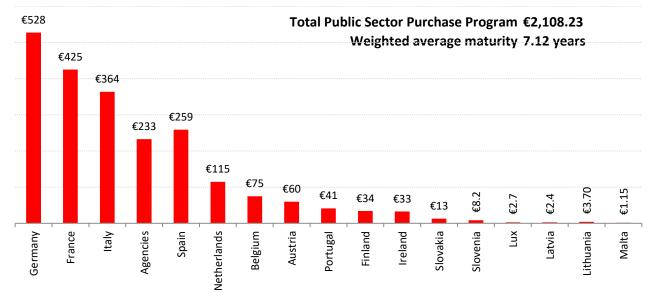


Data Insights: Euro Area Recovery Monitor

Thursday, January 23, 2020

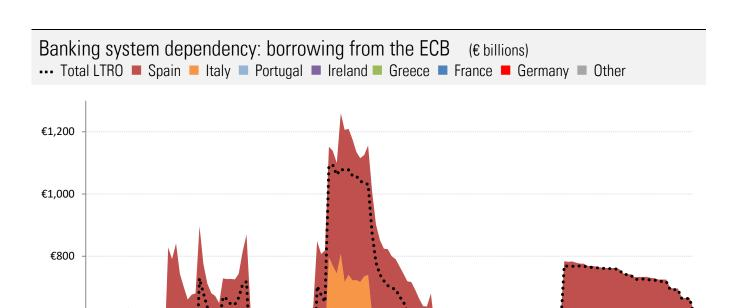






Source: ECB, TrendMacro calculations

Copyright 2020 Trend Macrolytics LLC. All rights reserved. This document is not to be forwarded to individuals or organizations not authorized by Trend Macrolytics LLC to receive it. For information purposes only; not to be deemed to be recommendations for buying or selling specific securities or to constitute personalized investment advice. Derived from sources deemed to be reliable, but no warranty is made as to accuracy.



Source: ECB, National central banks, TrendMacro calculations

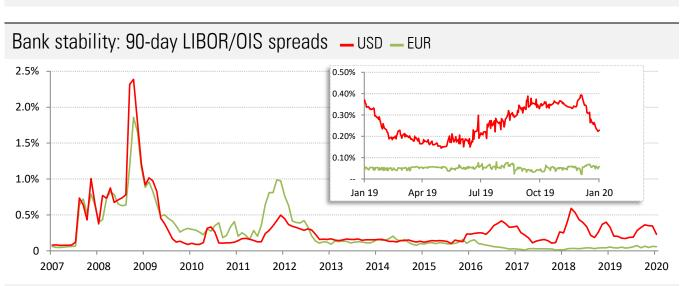
Source: Bloomberg, TrendMacro calculations

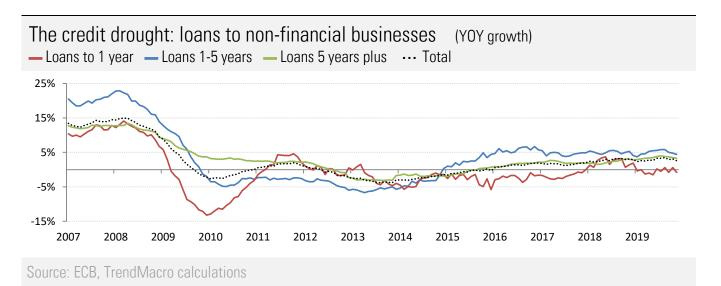
€600

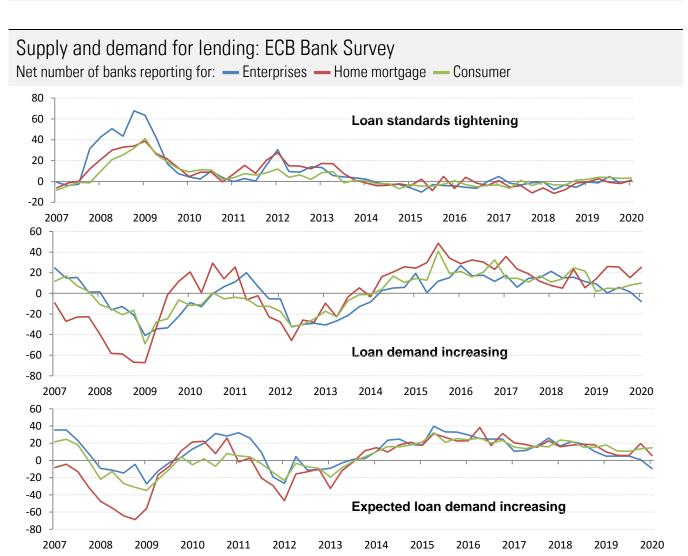
€400

€200

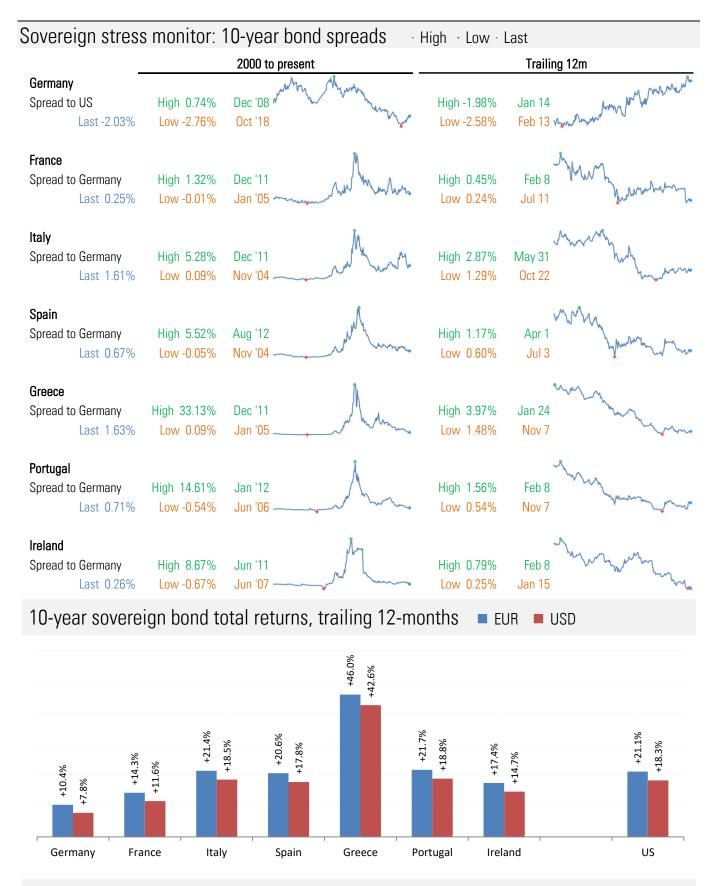
€0 -





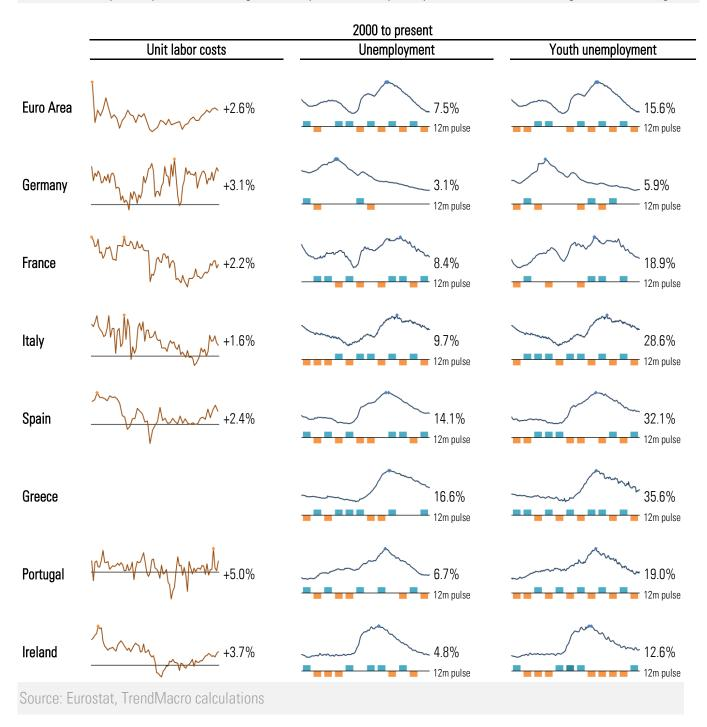


Source: ECB, TrendMacro calculations



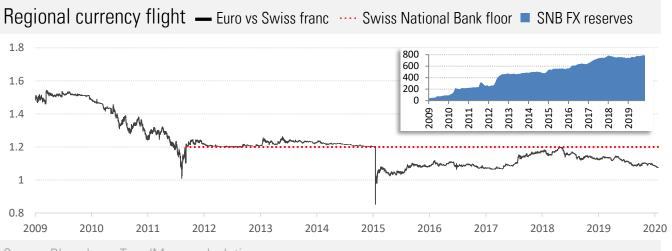
Labor market in intensive care

ULC: Nominal, quarterly YOY UE: · High 12m pulse: monthly ■improvement or ■worsening in rate of change



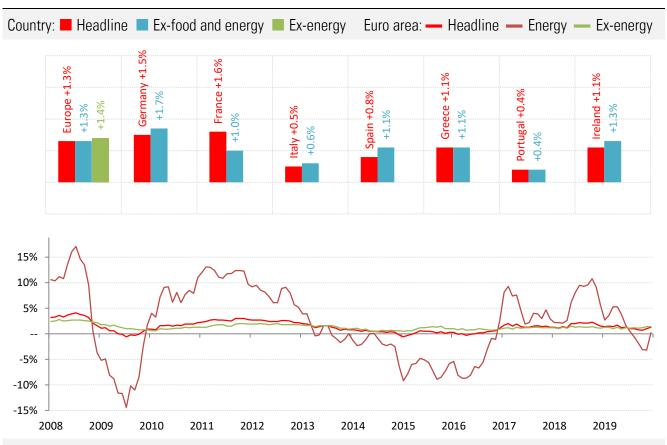
Purchasing Manager Indices							
Manufacturing	Last	Prev	13-month history	Services	Last	Prev	13-month history
Eurozone Dec	46.3	46.9		Eurozone Dec	52.8	51.9	
UK Dec	47.5	48.9		UK Dec	50.0	49.3	
Germany Dec	43.7	44.1		Germany Dec	52.9	51.7	
France Dec	50.4	51.7		France Dec	52.4	52.2	\\\\\\\\\\\\\\\\\\\\\\\\\\\\\\\\\\\\\\
Italy Dec	46.2	47.6		Italy Dec	49.7	50.4	
Spain Dec	47.4	47.5		Spain Dec	54.9	53.2	
Ireland Dec	49.5	49.7		Ireland Dec	55.9	53.7	
Netherlands Dec	48.3	49.6					
Austria Dec	46.0	46.0					
Greece Dec	53.9	54.1					
Czech Rep Dec	43.6	43.5					

Source: Markit, TrendMacro calculations



 $Source: Bloomberg, Trend Macro\ calculations$

Euro area consumer inflation, year on year



Source: Eurostat, TrendMacro calculations

Draghi's old dashboard:

swap-implied inflation expectations since "Whatever it takes"

- 5-year inflation-swap rate, 5 years forward



Source: Bloomberg, TrendMacro calculations