

Data Insights: Jobs

Friday, January 10, 2020

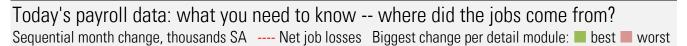
roddy o jobo data. What you hood to know						
Non-farm payrolls	Change Dec:	+145	Revision Nov:	-10	Revision Oct -4	المعدود أ
Private payrolls	Change Dec:	+139	Revision Nov:	-11	Revision Oct +1	of seath
Employment	Change Dec:	+267				ويطعرو
Unemployment	Change Dec:	-58				"marine
Long -term unemployment	Change Dec:	-21				
Civilian labor force	Change Dec:	+209	1.58 million abo	ove trend	More than all entrants employed	
Unemployment rate	Dec:	3.50%	Change Dec:	-0.04%		
Underemployment rate	Dec:	6.7%	Change Dec:	-0.2%		\
Participation rate	Dec:	63.2%	Change Dec:	unch		
UE adjusted for participation	Dec:	7.6%	Change Dec:	-0.04%		
Average weeks unemployed	Dec:	20.8	Change Dec:	+0.6		
% longterm unemployed	Dec:	20.5%	Change Dec:	-0.3%		\sim
Aggregate hours worked index	Dec:	111.7	Change Dec:	+0.1%	Revision Nov: -0	~~~
Average hourly earnings	Dec:	+0.11%	Change Dec:	-0.21%	Revision Nov: +0.07%	$\sim \sim$
Aggregate weekly earnings	Dec:	151.2	Change Dec:	+0.2%	Revision Nov: +0.2	
Monthly job-finding probability	Dec:	36.5%	Change Dec:	+1.2%		$\sim\sim$
Monthly separation probability	Dec:	1.6%	Change Dec:	+0.1%		W
% involuntary part-time	Dec:	2.6%	Change Dec:	-0.1%		\\\\\\\\\\\\\\\\\\\\\\\\\\\\\\\\\\\\\\
"Household" vs "Payroll" jobs	Change Dec:	-144				$(a_{n+1})_{n=1}$

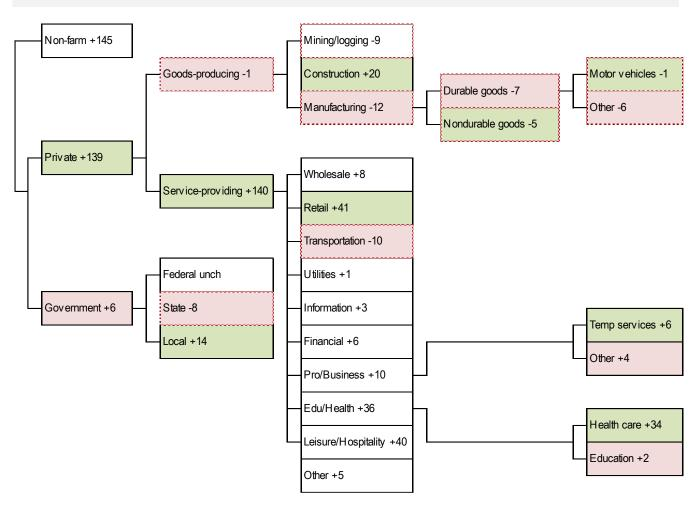
Source: Bureau of Labor Statistics, TrendMacro calculations

For more information contact us:

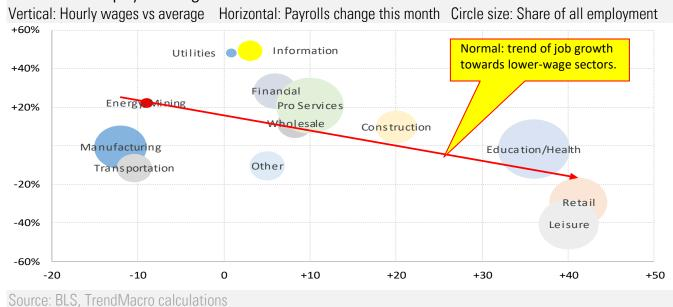
Donald Luskin: 312 273 6766 don@trendmacro.com
Thomas Demas: 704 552 3625 tdemas@trendmacro.com

Copyright 2020 Trend Macrolytics LLC. All rights reserved. This document is not to be forwarded to individuals or organizations not authorized by Trend Macrolytics LLC to receive it. For information purposes only; not to be deemed to be recommendations for buying or selling specific securities or to constitute personalized investment advice. Derived from sources deemed to be reliable, but no warranty is made as to accuracy.



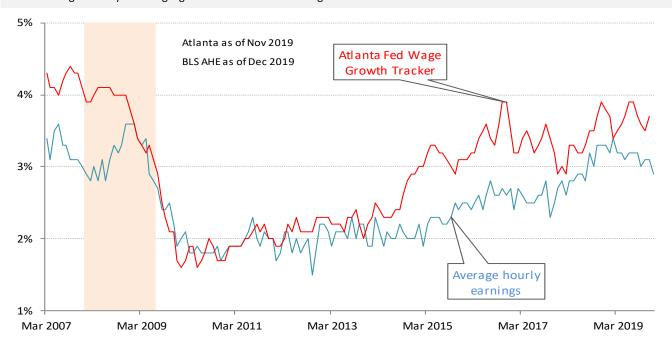


Where is the pay coming from?



Solving the wage-growth puzzle

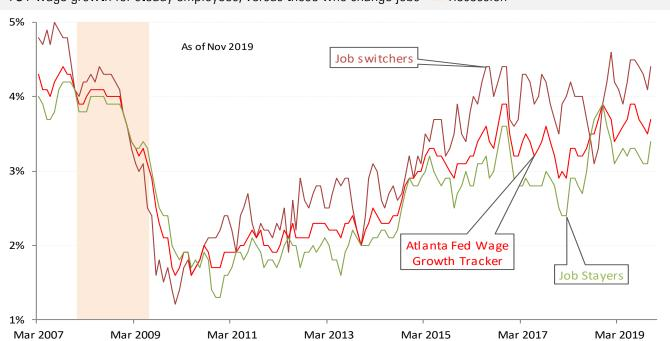
YOY average hourly earnings growth Atlanta Fed Wage Growth Index Recession



Source: BLS Current Employment Statistics, Atlanta Federal Reserve Bank, TrendMacro calculations

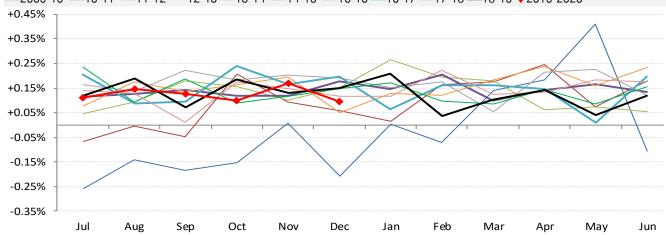
The wages of dynamism

YOY wage growth for steady employees, versus those who change jobs Recession



Source: Atlanta Federal Reserve Bank, TrendMacro calculations

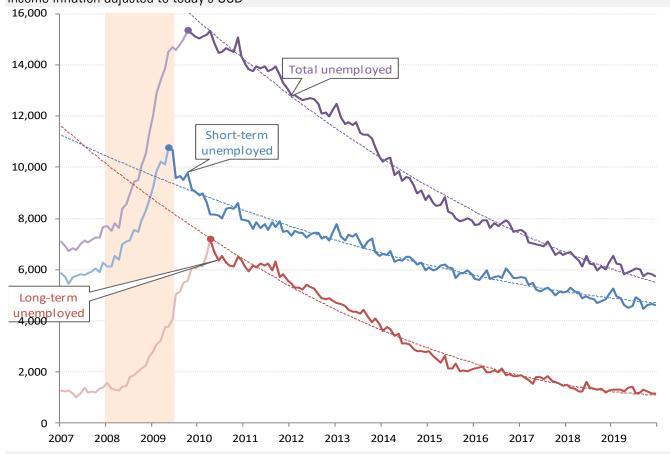




Source: BLS Current Population Survey, TrendMacro calculations

How the ultimate jobless recovery became jobful

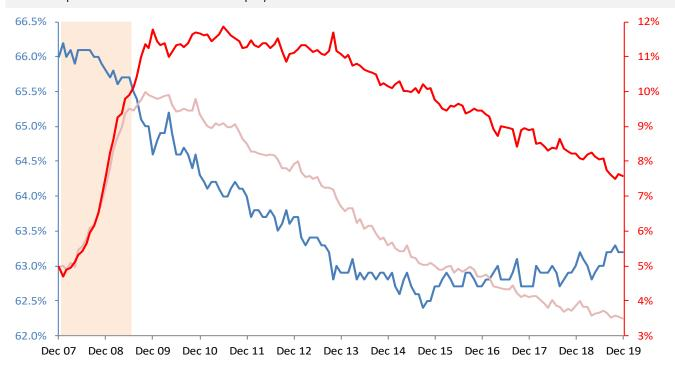
Unemployment: thousands Short-term = <27 weeks Long-term = >27 weeks Income inflation adjusted to today's USD



Source: BLS Current Population Survey, TrendMacro calculations

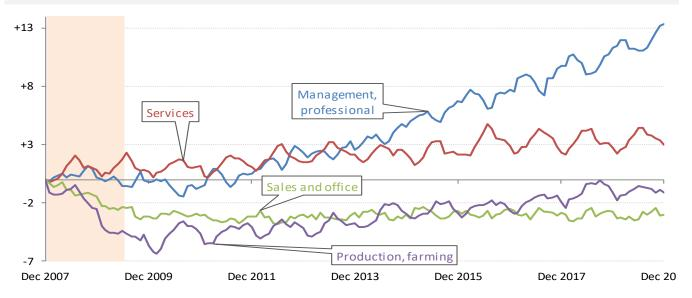
— Unemployment rate normalized for participation rate December 2007

Participation rate — Headline unemployment rate — Recession

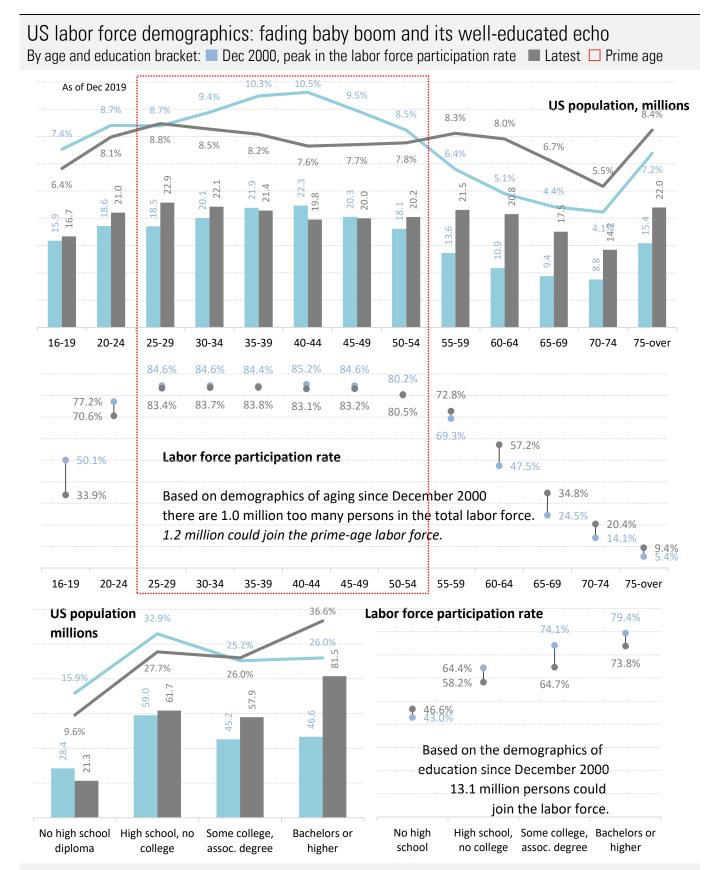


Source: BLS Current Population Survey, TrendMacro calculations

Winner and losers in the Not So Great Expansion following the Great Recession Change in total payrolls from prior business cycle peak, millions



Source: BLS, NBER, TrendMacro calculations



Source: BLS Current Population Survey, TrendMacro calculations

Monthly job-finding probability (the outflow rate from unemployment)

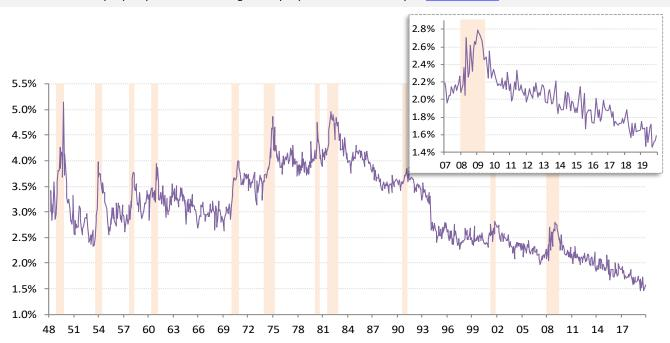
Chance of an unemployed person becoming employed in one month (per Shimer 2005) Recession



Source: BLS Current Population Survey, TrendMacro calculations

Monthly job-separation probability (the inflow rate to unemployment)

Chance of an employed person becoming unemployed in one month (per Shimer 2005) Recession



Source: BLS Current Population Survey, TrendMacro calculations

Involuntary part-time workers as percentage of the employed labor force Persons available for full-time work Recession

7% 6% 5% 4% 3% 2% 7.0% 07 08 09 10 11 12 13 14 15 16 17 18 19 6.5% 6.0% 5.5% 5.0% 4.5% 4.0% 3.5% 3.0% 2.5% 2.0%

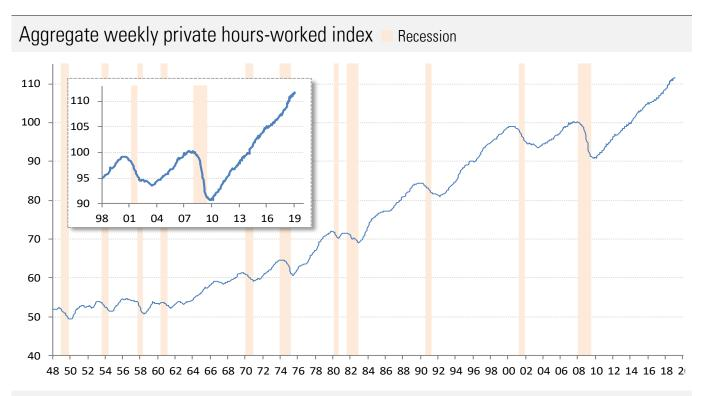
78

81

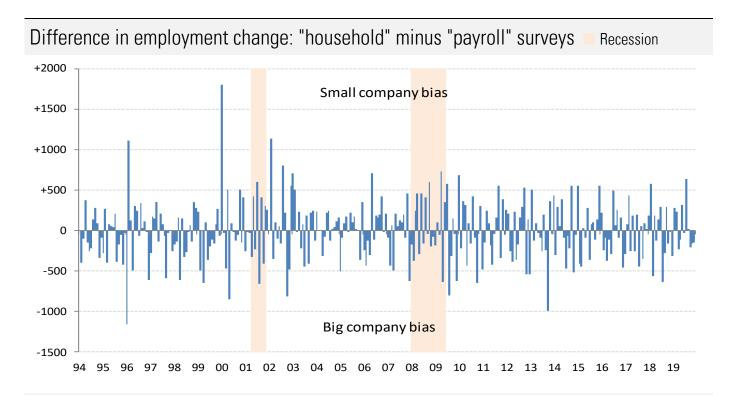
90 93 96

80

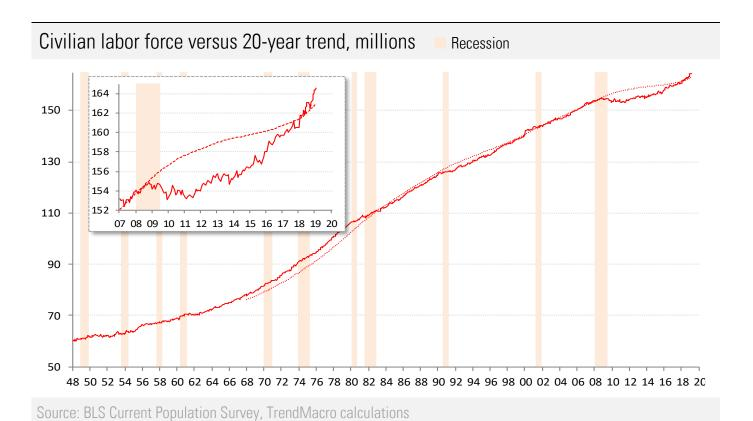
Source: BLS Current Population Survey, TrendMacro calculations

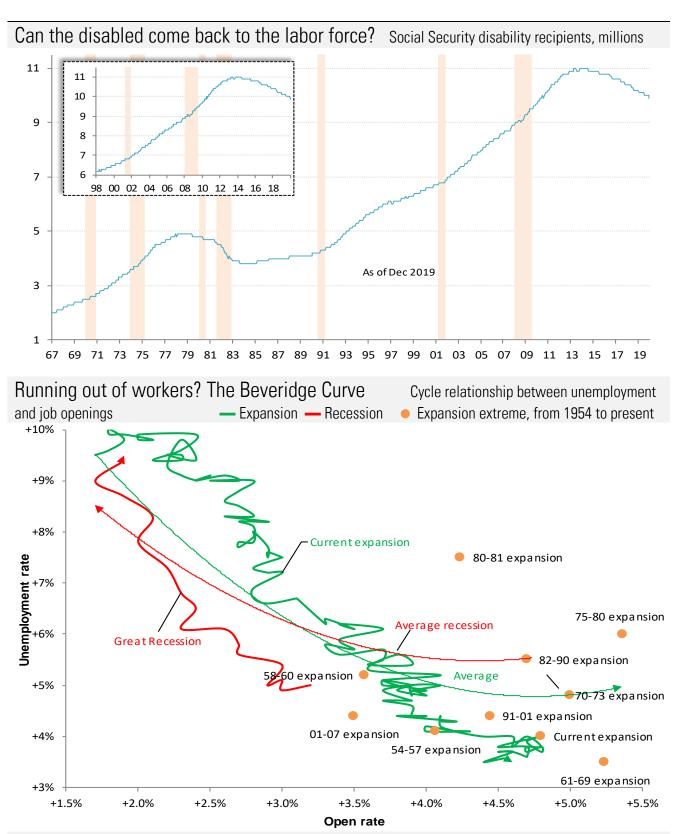


Source: BLS Productivity and Costs (quarterly) and Current Employment Stats (recent monthly), TrendMacro calcs



Source: BLS Current Population Survey and Current Employment Statistics, TrendMacro calculations





Source: BLS Current Population Survey & JOLTS. Pre-2000:Conference Board normalized per <u>Valletta (2005)</u>, TrendMacro calculations