

Data Insights: Jobs

Friday, March 8, 2019

| Today's jobs data: what you need to kn | IOW |
|--|-----|
|--|-----|

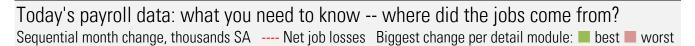
| | | | | | • | | _ |
|---------------------------------|-------------|-------|------------------|----------|----------------------|--------------|-------------|
| Non-farm payrolls | Change Feb: | +20 | Revision Jan: | +7 | Revision Dec: + | 5 | ulhl.lul |
| Private payrolls | Change Feb: | +25 | Revision Jan: | +12 | Revision Dec: + | 18 | ultd.ltd |
| Employment | Change Feb: | +255 | | | | | ակհետ |
| Unemployment | Change Feb: | -300 | | | | | ակումել |
| Long -term unemployment | Change Feb: | -6 | | | | | |
| Civilian labor force | Change Feb: | -45 | 0.92 million abo | ve trend | More than all leaver | s unemployed | المتام أناس |
| Unemployment rate | Feb: | 3.82% | Change Feb: | -0.18% | | | |
| Underemployment rate | Feb: | 7.3% | Change Feb: | -0.8% | | | |
| Participation rate | Feb: | 63.2% | Change Feb: | unch | | | |
| UE adjusted for participation | Feb: | 7.9% | Change Feb: | -0.17% | | | ~~~ |
| Average weeks unemployed | Feb: | 21.7 | Change Feb: | +1.2 | | | \\\. |
| % longterm unemployed | Feb: | 20.4% | Change Feb: | +1.1% | | | |
| Aggregate hours worked index | Feb: | 110.6 | Change Feb: | -0.3% | Revision Jan: - | 0 | |
| Average hourly earnings | Feb: | 0.40% | Change Feb: | 0.33% | Revision Jan: - | 0.04% | |
| Aggregate weekly earnings | Feb: | 146.3 | Change Feb: | +0.1% | Revision Jan: u | nch | • |
| Monthly job-finding probability | Feb: | 38.2% | Change Feb: | +5.1% | | | |
| Monthly separation probability | Feb: | 1.7% | Change Feb: | -0.1% | | | |
| % involuntary part-time | Feb: | 2.7% | Change Feb: | -0.5% | | | |
| "Household" vs "Payroll" jobs | Change Feb: | +305 | | | | | թարեց |

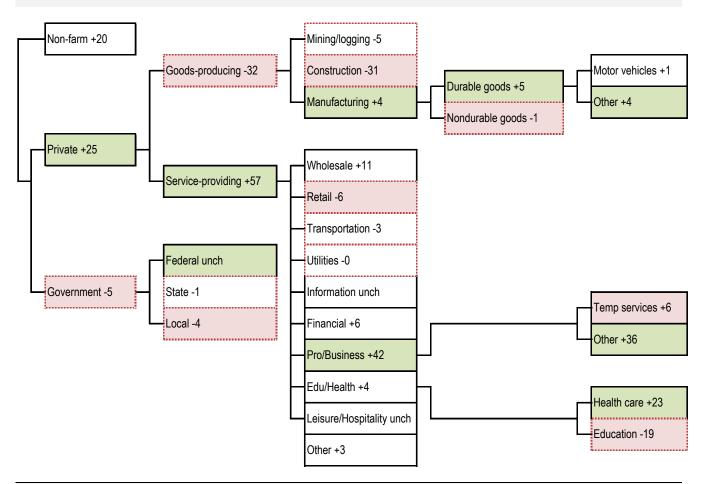
Source: Bureau of Labor Statistics, TrendMacro calculations

For more information contact us:

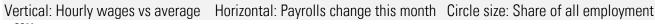
Donald Luskin: 312 273 6766 don@trendmacro.com
Thomas Demas: 704 552 3625 tdemas@trendmacro.com

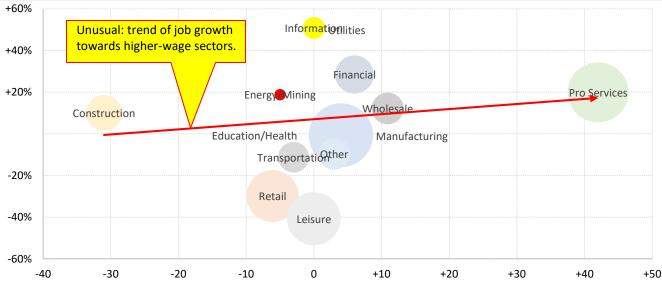
Copyright 2019 Trend Macrolytics LLC. All rights reserved. This document is not to be forwarded to individuals or organizations not authorized by Trend Macrolytics LLC to receive it. For information purposes only; not to be deemed to be recommendations for buying or selling specific securities or to constitute personalized investment advice. Derived from sources deemed to be reliable, but no warranty is made as to accuracy.





Where is the pay coming from?

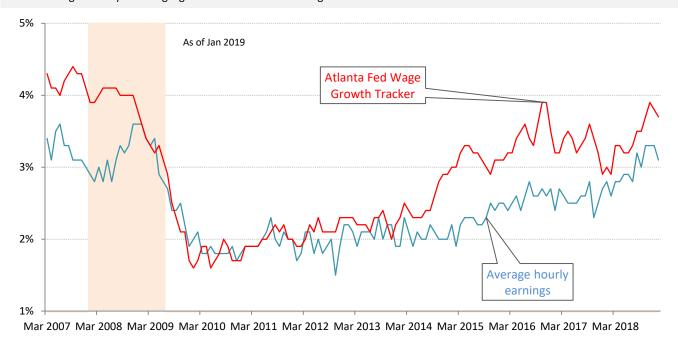




Source: BLS, TrendMacro calculations

Solving the wage-growth puzzle

YOY average hourly earnings growth Atlanta Fed Wage Growth Index Recession



Source: BLS Current Employment Statistics, Atlanta Federal Reserve Bank, TrendMacro calculations

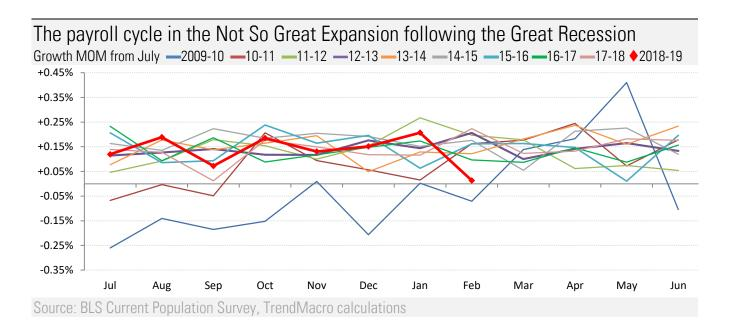
The wages of dynamism

YOY wage growth for steady employees, versus those who change jobs Recession



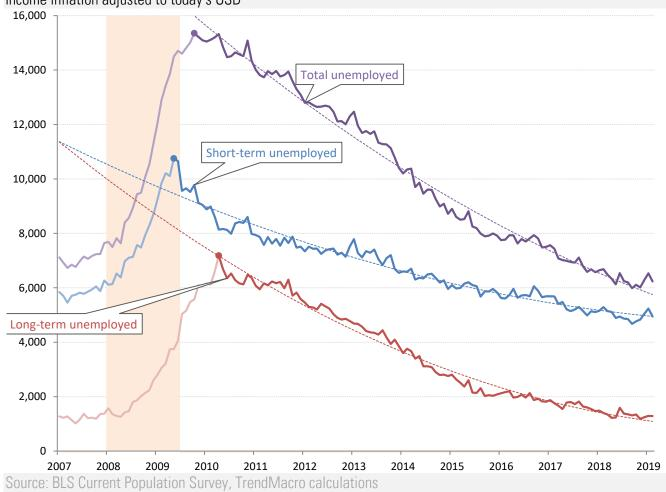
Mar 2007 Mar 2008 Mar 2019 Mar 2010 Mar 2011 Mar 2012 Mar 2013 Mar 2014 Mar 2015 Mar 2016 Mar 2017 Mar 2018

Source: Atlanta Federal Reserve Bank, TrendMacro calculations



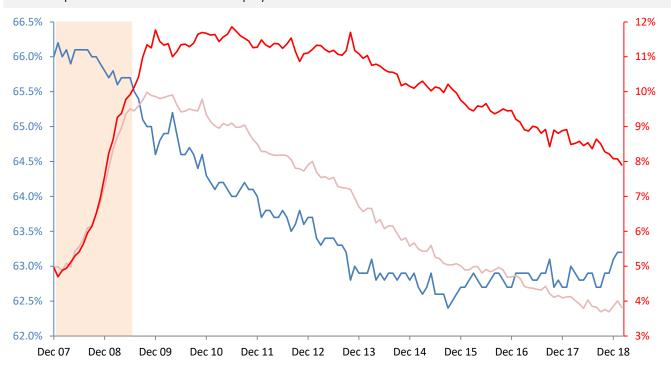
The ultimate jobless recovery is becoming jobful

Unemployment: thousands Short-term = <27 weeks Long-term = >27 weeks Income inflation adjusted to today's USD



— Unemployment rate normalized for participation rate December 2007

Participation rate — Headline unemployment rate — Recession

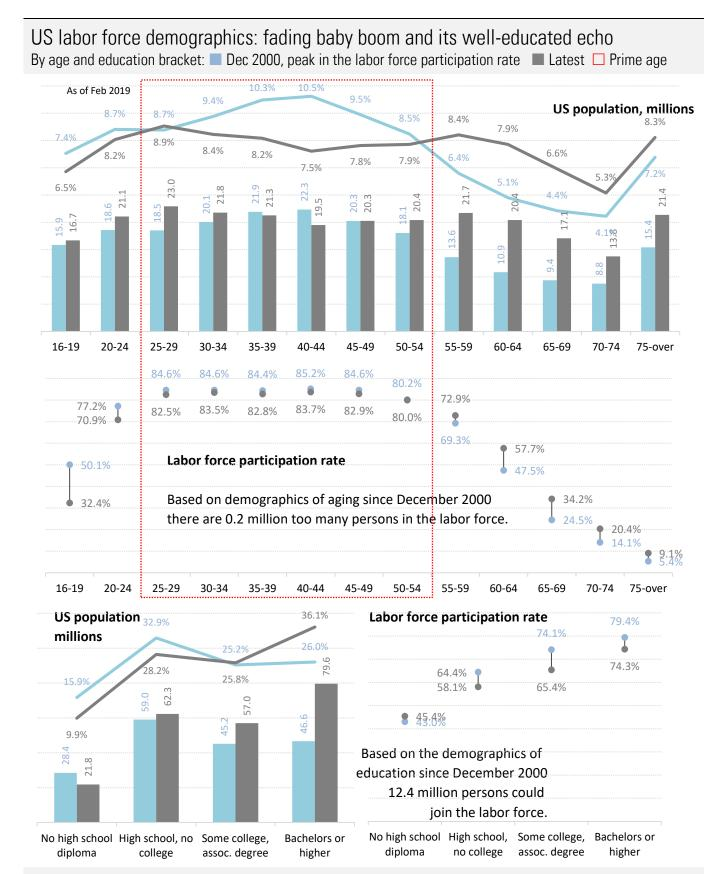


Source: BLS Current Population Survey, TrendMacro calculations

Winner and losers in the Not So Great Expansion following the Great Recession Change in total payrolls from prior business cycle peak, millions



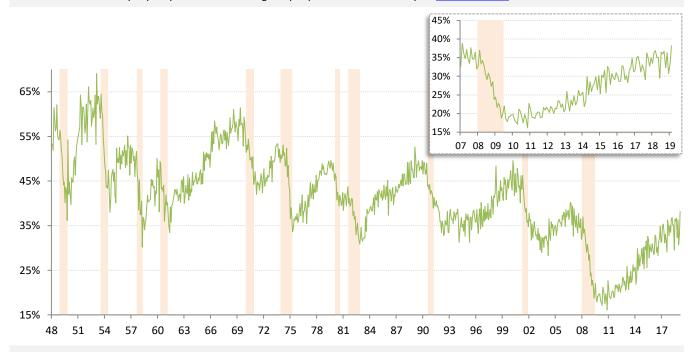
Source: BLS, NBER, TrendMacro calculations



Source: BLS Current Population Survey, TrendMacro calculations

Monthly job-finding probability (the outflow rate from unemployment)

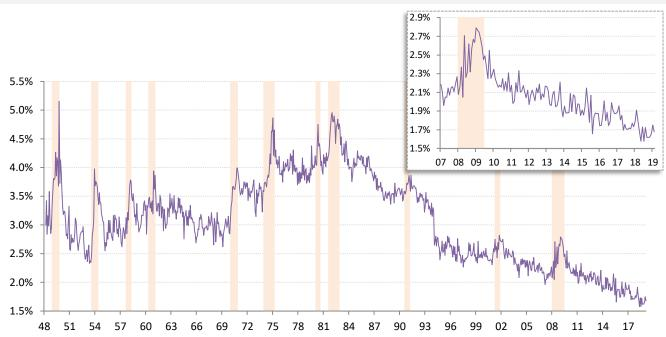
Chance of an unemployed person becoming employed in one month (per Shimer 2005) Recession



Source: BLS Current Population Survey, TrendMacro calculations

Monthly job-separation probability (the inflow rate to unemployment)

Chance of an employed person becoming unemployed in one month (per Shimer 2005) Recession



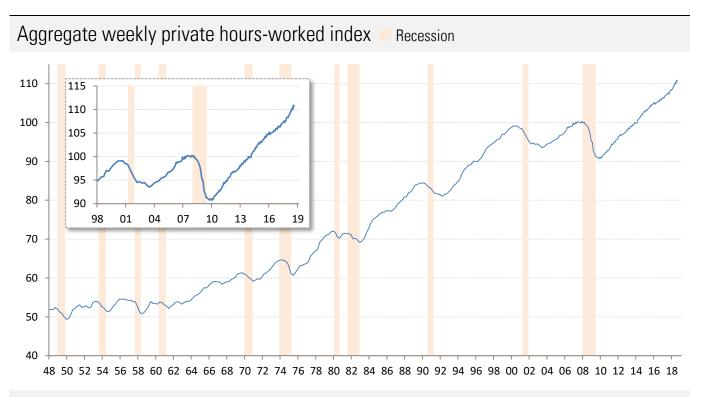
Source: BLS Current Population Survey, TrendMacro calculations

Involuntary part-time workers as percentage of the employed labor force

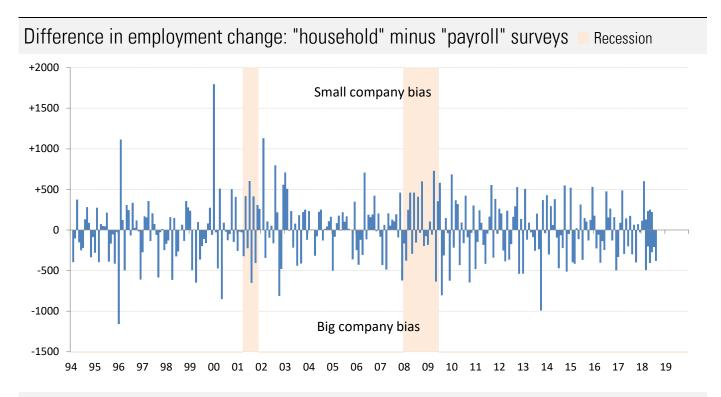
Persons available for full-time work Recession



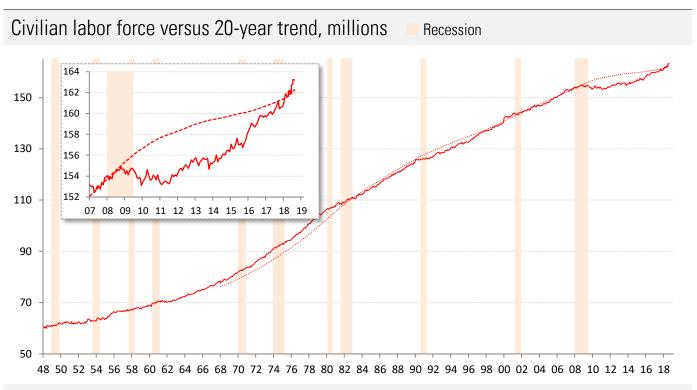
Source: BLS Current Population Survey, TrendMacro calculations



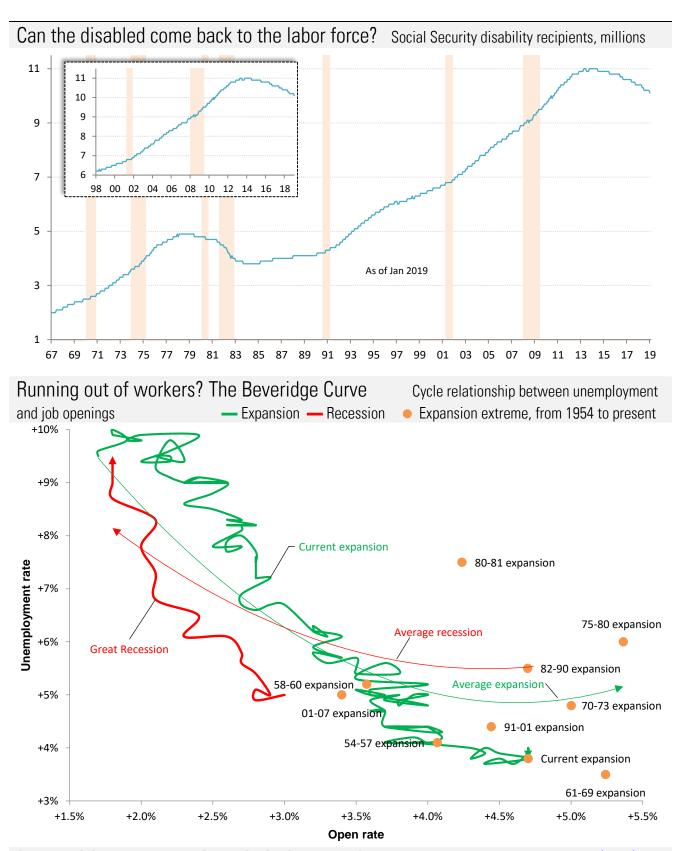
Source: BLS Productivity and Costs (quarterly) and Current Employment Stats (recent monthly), TrendMacro calcs



Source: BLS Current Population Survey and Current Employment Statistics, TrendMacro calculations



Source: BLS Current Population Survey, TrendMacro calculations



Source: BLS Current Population Survey & JOLTS. Pre-2000:Conference Board normalized per <u>Valletta (2005)</u>, TrendMacro calculations