

Data Insights: Jobs

Friday, September 7, 2018

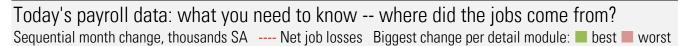
Today's jobs data: what you need to know							
Non-farm payrolls	Change Aug:	+201	Revision Jul:	-10	Revision Jun:	-40	Indula
Private payrolls	Change Aug:	+204	Revision Jul:	-17	Revision Jun:	-42	Indaha
Employment	Change Aug:	-423					بسياسيا
Unemployment	Change Aug:	-46					րուսակո
Long -term unemployment	Change Aug:	-15					
Civilian labor force	Change Aug:	-469	0.06 million bel	ow trend	9.8% of leavers ເ	inemployed	- Կահահ
Unemployment rate	Aug:	3.85%	Change Aug:	-0.02%			
Underemployment rate	Aug:	7.4%	Change Aug:	-0.1%			
Participation rate	Aug:	62.7%	Change Aug:	-0.2%			
UE adjusted for participation	Aug:	8.7%	Change Aug:	+0.27%			
Average weeks unemployed	Aug:	22.6	Change Aug:	-0.6			
% longterm unemployed	Aug:	21.5%	Change Aug:	-1.2%			
Aggregate hours worked index	Aug:	109.9	Change Aug:	+0.2%	Revision Jul:	unch	
Average hourly earnings	Aug:	0.37%	Change Aug:	0.11%	Revision Jul:	0.00%	
Aggregate weekly earnings	Aug:	142.7	Change Aug:	+0.5%	Revision Jul:	unch	•
Monthly job-finding probability	Aug:	35.9%	Change Aug:	-0.3%			
Monthly separation probability	Aug:	1.7%	Change Aug:	+0.2%			
% involuntary part-time	Aug:	2.8%	Change Aug:	-0.1%			
"Household" vs "Payroll" jobs	Change Aug:	-357					թ

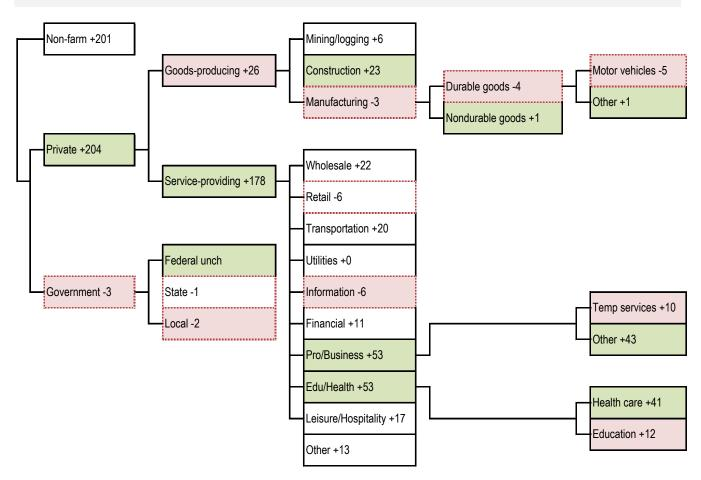
Source: Bureau of Labor Statistics, TrendMacro calculations

For more information contact us:

Donald Luskin: 312 273 6766 don@trendmacro.com
Thomas Demas: 704 552 3625 tdemas@trendmacro.com

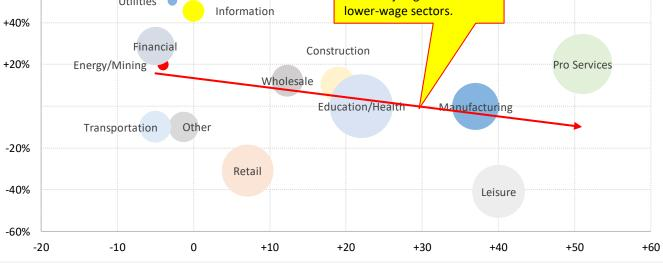
Copyright 2018 Trend Macrolytics LLC. All rights reserved. This document is not to be forwarded to individuals or organizations not authorized by Trend Macrolytics LLC to receive it. For information purposes only; not to be deemed to be recommendations for buying or selling specific securities or to constitute personalized investment advice. Derived from sources deemed to be reliable, but no warranty is made as to accuracy.





Where is the pay coming from?

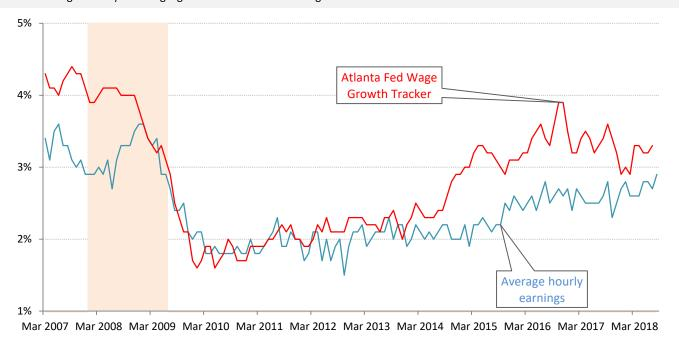




Source: BLS, TrendMacro calculations

Solving the wage-growth puzzle

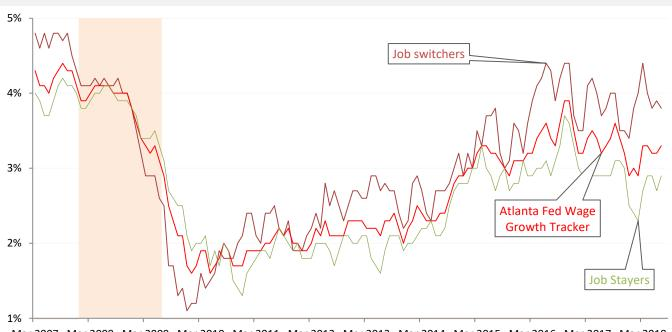
YOY average hourly earnings growth Atlanta Fed Wage Growth Index Recession



Source: BLS Current Employment Statistics, Atlanta Federal Reserve Bank, TrendMacro calculations

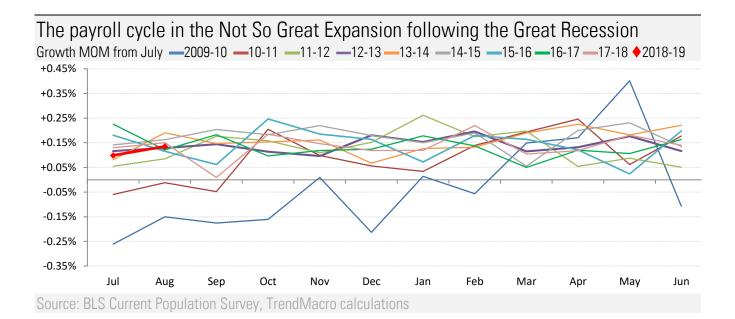
The rewards of dynamism

YOY wage growth for steady employees, versus those who change jobs Recession



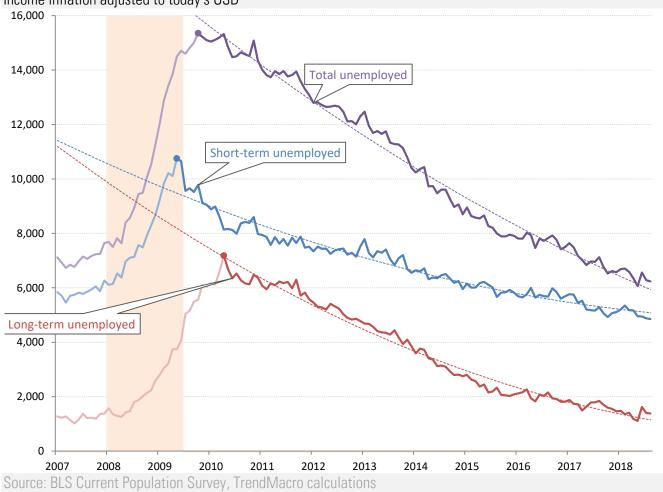
Mar 2007 Mar 2008 Mar 2009 Mar 2010 Mar 2011 Mar 2012 Mar 2013 Mar 2014 Mar 2015 Mar 2016 Mar 2017 Mar 2018

Source: Atlanta Federal Reserve Bank, TrendMacro calculations



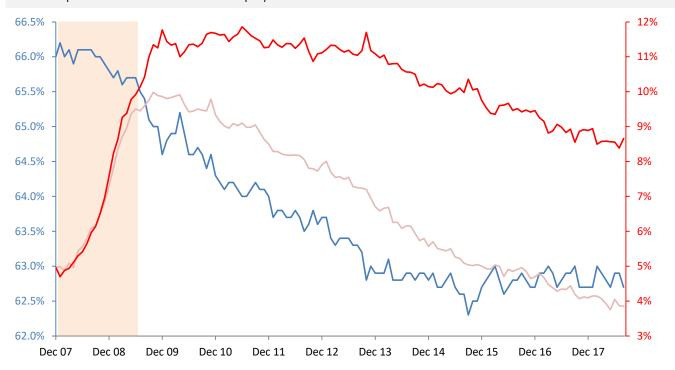
The ultimate jobless recovery is becoming jobful

Unemployment: thousands Short-term = <27 weeks Long-term = >27 weeks Income inflation adjusted to today's USD



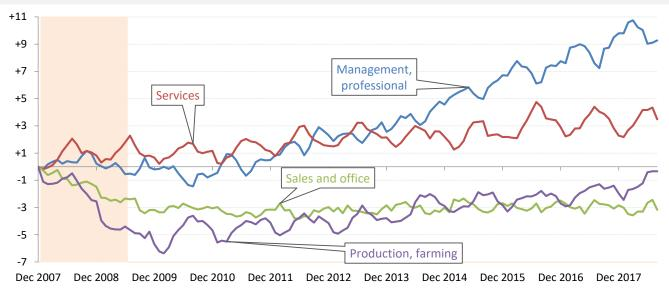
— Unemployment rate normalized for participation rate December 2007

— Participation rate — Headline unemployment rate — Recession

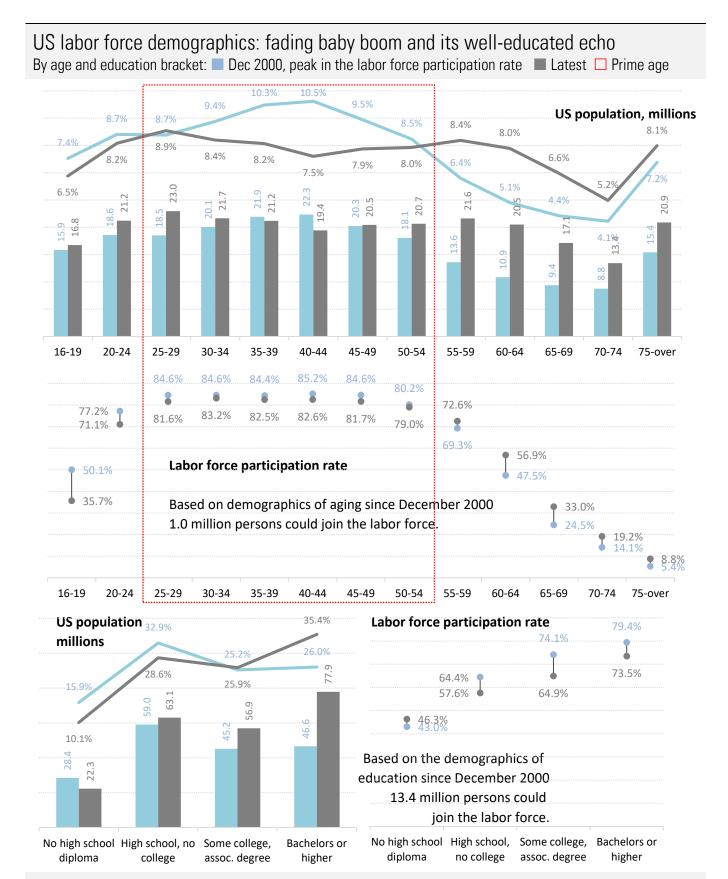


Source: BLS Current Population Survey, TrendMacro calculations

Winner and losers in the Not So Great Expansion following the Great Recession Change in total payrolls from prior business cycle peak, millions



Source: BLS, NBER, TrendMacro calculations



Source: BLS Current Population Survey, TrendMacro calculations

Monthly job-finding probability (the outflow rate from unemployment)

Chance of an unemployed person becoming employed in one month (per Shimer 2005) Recession



Source: BLS Current Population Survey, TrendMacro calculations

Monthly job-separation probability (the inflow rate to unemployment)

Chance of an employed person becoming unemployed in one month (per Shimer 2005) Recession



Source: BLS Current Population Survey, TrendMacro calculations

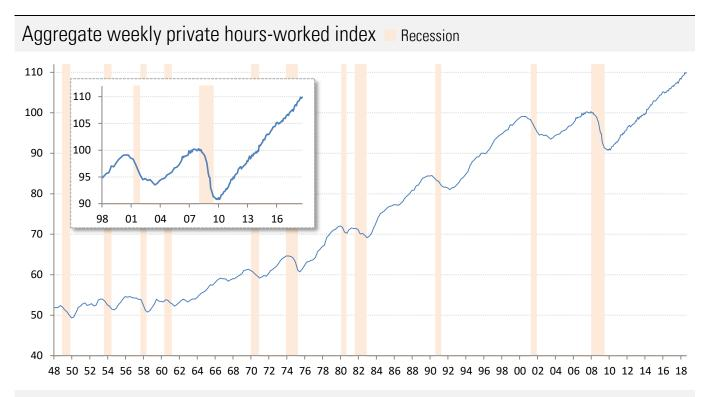
Involuntary part-time workers as percentage of the employed labor force Persons available for full-time work Recession

7.0% | 7.0% | 7.0% | 7.0% | 7.0% | 7.0% | 7.0% | 7.0% | 7.0% | 7.0% | 7.0% | 7.0% | 7.0% | 7.0% | 7.0% | 7.0% | 7.0% | 7.0% | 7.0% | 7.0% | 7.0% | 7.0% | 7.0% | 7.0% | 7.0% | 7.0% | 7.0% | 7.0% | 7.0% | 7.0% | 7.0% | 7.0% | 7.0% | 7.0% | 7.0% | 7.0% | 7.0% | 7.0% | 7.0% | 7.0% | 7.0% | 7.0% | 7.0% | 7.0% | 7.0% | 7.0% | 7.0% | 7.0% | 7.0% | 7.0% | 7.0% | 7.0% | 7.0% | 7.0% | 7.0% | 7.0% | 7.0% | 7.0% | 7.0% | 7.0% | 7.0% | 7.0% | 7.0% | 7.0% | 7.0% | 7.0% | 7.0% | 7.0% | 7.0% | 7.0% | 7.0% | 7.0% | 7.0% | 7.0% | 7.0% | 7.0% | 7.0% | 7.0% | 7.0% | 7.0% | 7.0% | 7.0% | 7.0% | 7.0% | 7.0% | 7.0% | 7.0% | 7.0% | 7.0% | 7.0% | 7.0% | 7.0% | 7.0% | 7.0% | 7.0% | 7.0% | 7.0% | 7.0% | 7.0% | 7.0% | 7.0% | 7.0% | 7.0% | 7.0% | 7.0% | 7.0% | 7.0% | 7.0% | 7.0% | 7.0% | 7.0% | 7.0% | 7.0% | 7.0% | 7.0% | 7.0% | 7.0% | 7.0% | 7.0% | 7.0% | 7.0% | 7.0% | 7.0% | 7.0% | 7.0% | 7.0% | 7.0% | 7.0% | 7.0% | 7.0% | 7.0% | 7.0% | 7.0% | 7.0% | 7.0% | 7.0% | 7.0% | 7.0% | 7.0% | 7.0% | 7.0% | 7.0% | 7.0% | 7.0% | 7.0% | 7.0% | 7.0% | 7.0% | 7.0% | 7.0% | 7.0% | 7.0% | 7.0% | 7.0% | 7.0% | 7.0% | 7.0% | 7.0% | 7.0% | 7.0% | 7.0% | 7.0% | 7.0% | 7.0% | 7.0% | 7.0% | 7.0% | 7.0% | 7.0% | 7.0% | 7.0% | 7.0% | 7.0% | 7.0% | 7.0% | 7.0% | 7.0% | 7.0% | 7.0% | 7.0% | 7.0% | 7.0% | 7.0% | 7.0% | 7.0% | 7.0% | 7.0% | 7.0% | 7.0% | 7.0% | 7.0% | 7.0% | 7.0% | 7.0% | 7.0% | 7.0% | 7.0% | 7.0% | 7.0% | 7.0% | 7.0% | 7.0% | 7.0% | 7.0% | 7.0% | 7.0% | 7.0% | 7.0% | 7.0% | 7.0% | 7.0% | 7.0% | 7.0% | 7.0% | 7.0% | 7.0% | 7.0% | 7.0% | 7.0% | 7.0% | 7.0% | 7.0% | 7.0% | 7.0% | 7.0% | 7.0% | 7.0% | 7.0% | 7.0% | 7.0% | 7.0% | 7.0% | 7.0% | 7.0% | 7.0% | 7.0% | 7.0% | 7.0% | 7.0% | 7.0% | 7.0% | 7.0% | 7.0% | 7.0% | 7.0% | 7.0% | 7.0% | 7.0% | 7.0% | 7.0% | 7.0% | 7.0% | 7.0% | 7.0% | 7.0% | 7.0% | 7.0% | 7.0% | 7.0% | 7.0% | 7.0% | 7.0% | 7.0% | 7.0% | 7.0% | 7.0% | 7.0% | 7.0% | 7.0% | 7.0% | 7.0% | 7.0% | 7.0% | 7.0% | 7.0% | 7.0% | 7.0% | 7.0% | 7.0% | 7.0% | 7.0% | 7.0% | 7.0% | 7.0% | 7.0% | 7.0% | 7.0% | 7.0% | 7.0% | 7.0% | 7.0% | 7.0% | 7.

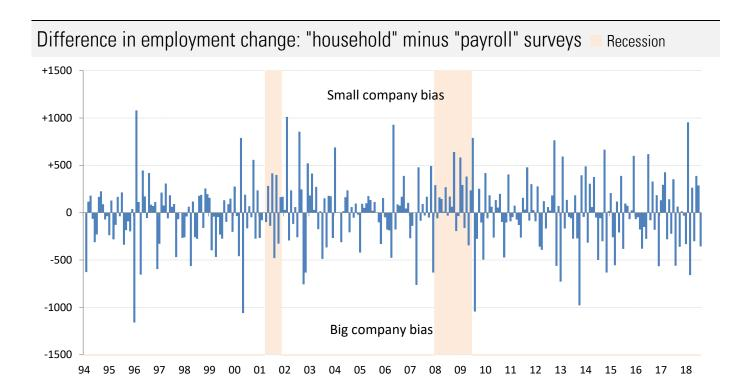
90

Source: BLS Current Population Survey, TrendMacro calculations

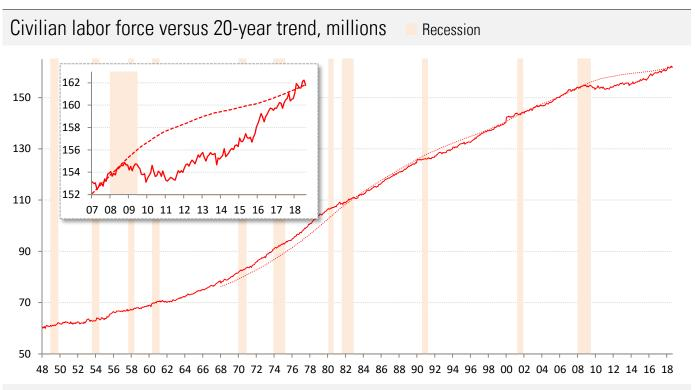
4.0% 3.5% 3.0% 2.5% 2.0%

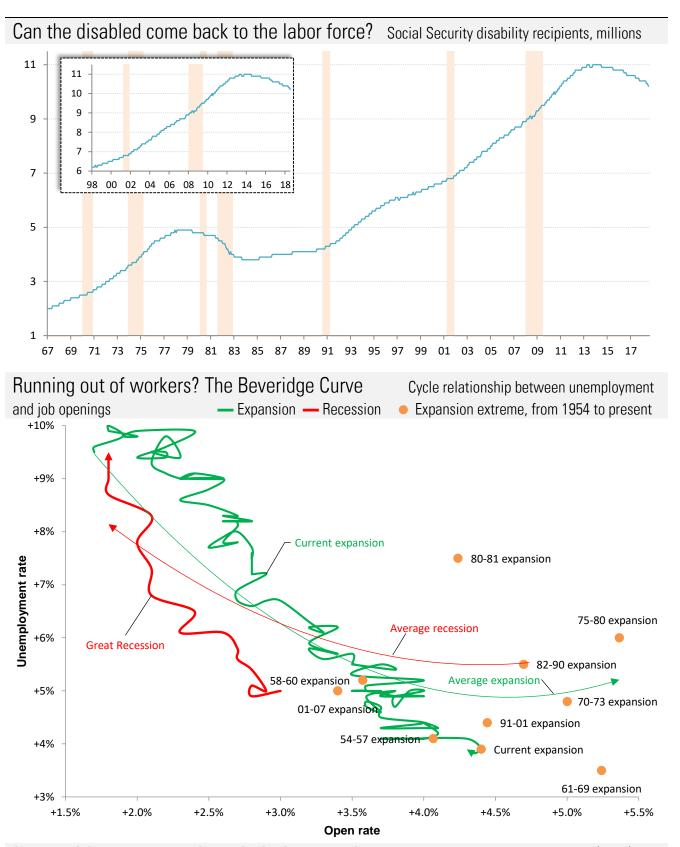


Source: BLS Productivity and Costs (quarterly) and Current Employment Stats (recent monthly), TrendMacro calcs



Source: BLS Current Population Survey and Current Employment Statistics, TrendMacro calculations





Source: BLS Current Population Survey & JOLTS. Pre-2000:Conference Board normalized per <u>Valletta (2005)</u>, TrendMacro calculations