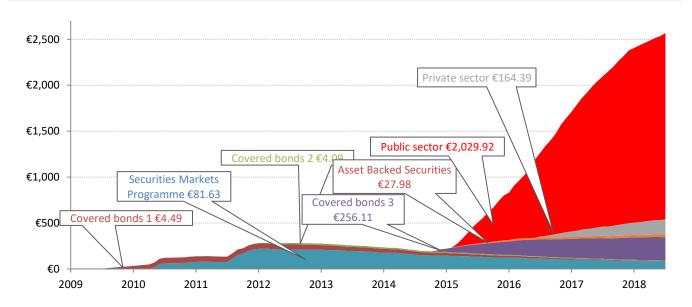
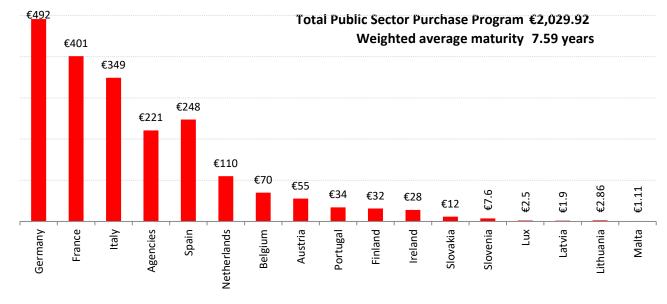


Data Insights: Euro Area Recovery Monitor

Thursday, July 26, 2018

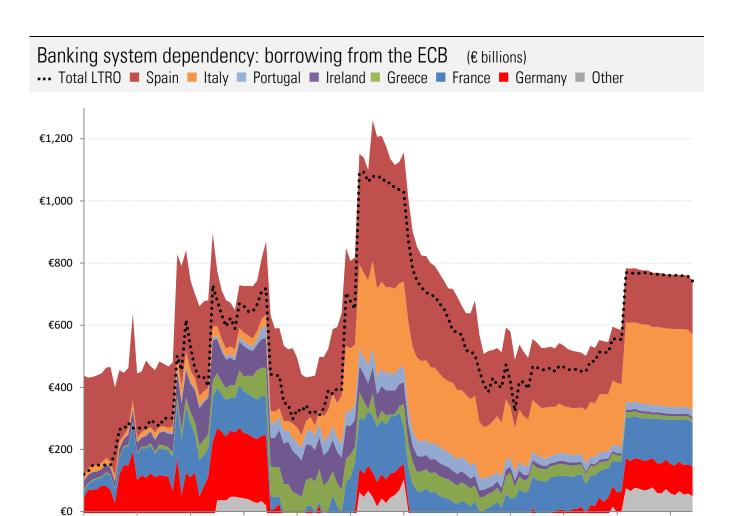
The ECB's drive to build purchased assets (€ billions)



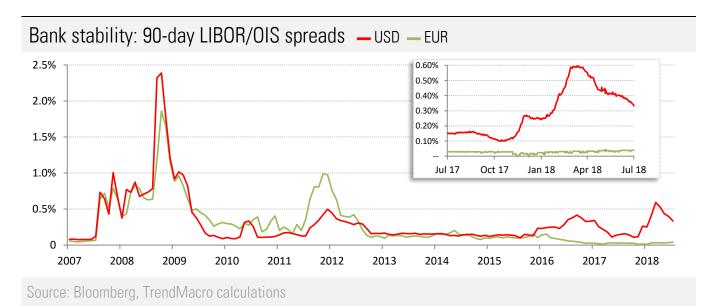


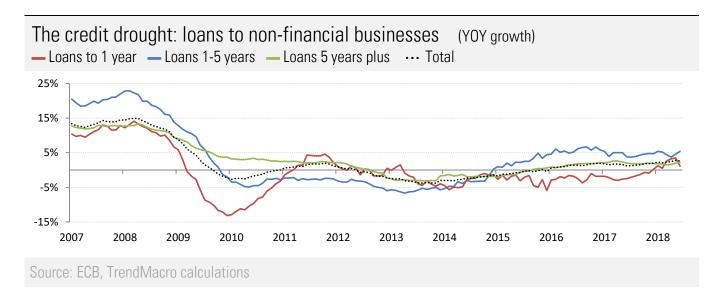
Source: ECB, TrendMacro calculations

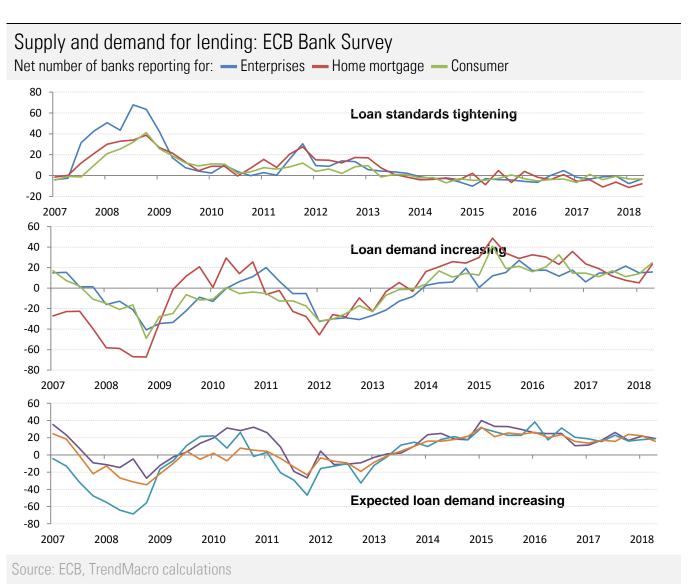
Copyright 2018 Trend Macrolytics LLC. All rights reserved. This document is not to be forwarded to individuals or organizations not authorized by Trend Macrolytics LLC to receive it. For information purposes only; not to be deemed to be recommendations for buying or selling specific securities or to constitute personalized investment advice. Derived from sources deemed to be reliable, but no warranty is made as to accuracy.

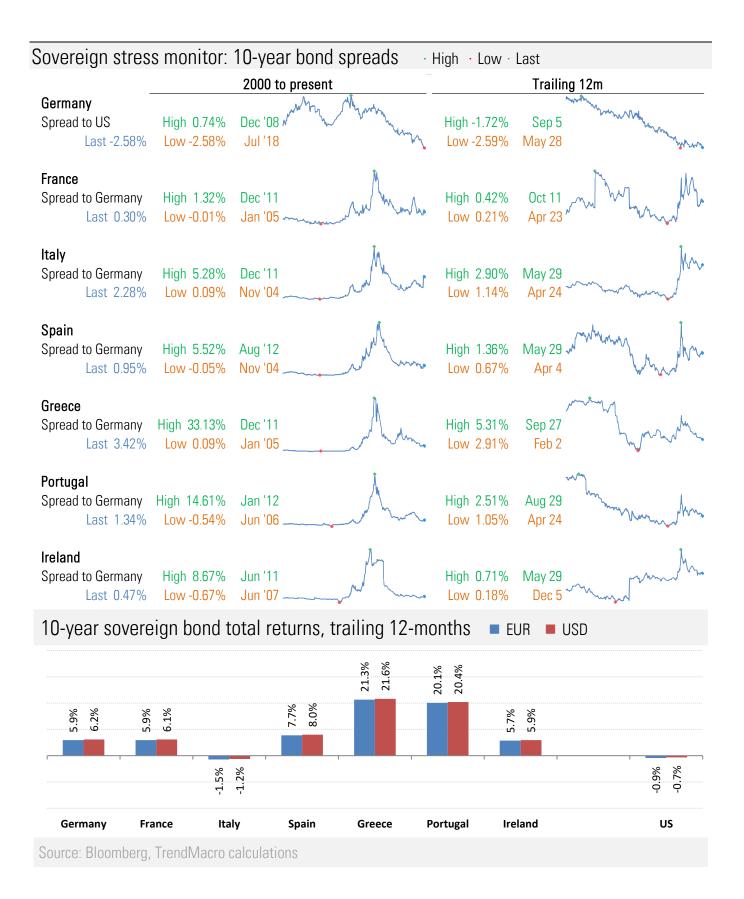


Source: ECB, National central banks, TrendMacro calculations



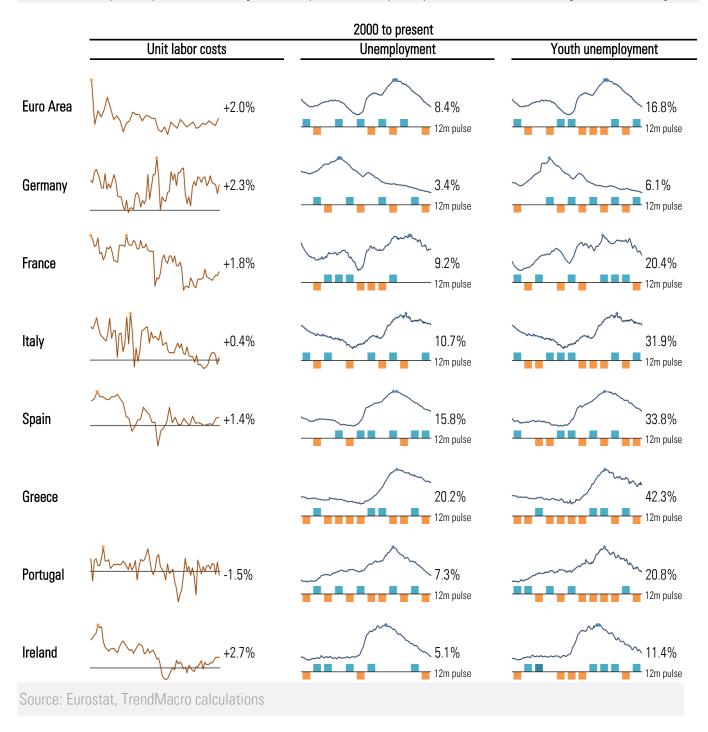




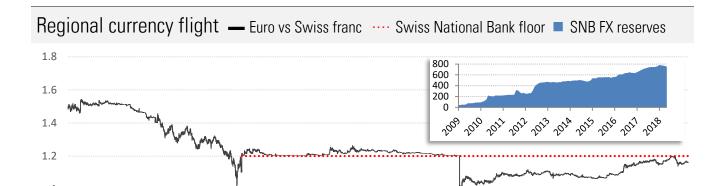


Labor market in intensive care

ULC: Nominal, quarterly YOY UE: · High 12m pulse: monthly ■improvement or ■worsening in rate of change

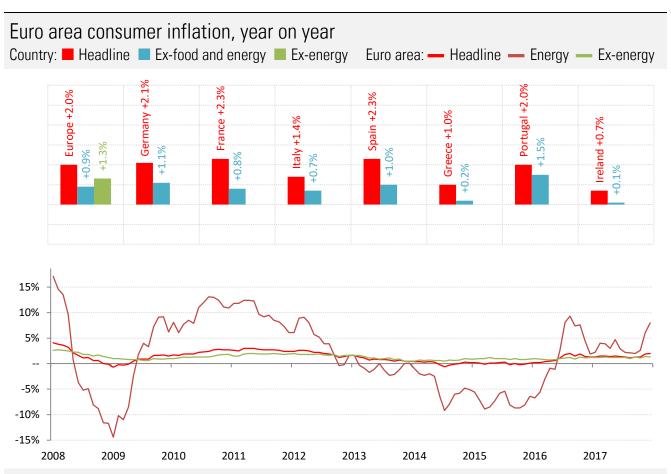


Purchasing Manager Indices							
Manufacturing	Last	Prev	13-month history	Services	Last	Prev	13-month history
Eurozone Jul	55.1	54.9		Eurozone Jul	54.4	55.2	
UK Jun	54.4	54.3		UK Jun	55.1	54.0	
Germany Jul	57.3	55.9		Germany Jul	54.4	54.5	\\\\\\\\\\\\\\\\\\\\\\\\\\\\\\\\\\\\\\
France Jul	53.1	52.5		France Jul	55.3	55.9	
Italy Jun	53.3	52.7		Italy Jun	56.3	55.1	
Spain Jun	53.4	53.4		Spain Jun	55.4	56.4	
Ireland Jun	56.6	55.4		Ireland Jun	59.5	59.3	
Netherlands Jun	60.1	60.3					
Austria Jun	56.6	57.3	~				
Greece Jun	53.5	54.2					
Czech Rep Jun	56.8	56.5					
Source: Markit, TrendMacro calculations							



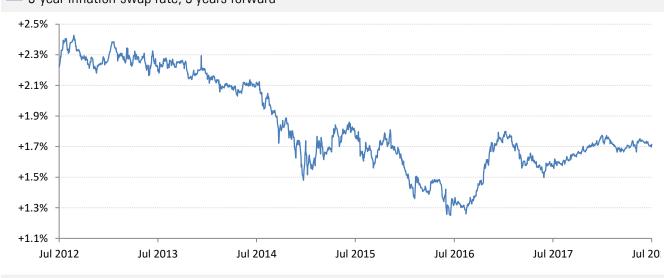
Source: Bloomberg, TrendMacro calculations

0.8



Source: Eurosat, TrendMacro calculations

Draghi's dashboard: swap-implied inflation expectations since "Whatever it takes" — 5-year inflation-swap rate, 5 years forward



Source: Bloomberg, TrendMacro calculations