

Today's jobs data: what you need to know

Data Insights: Jobs

Friday, July 6, 2018

Non-farm payrolls	Change Jun:	+213	Revision May: +21	Revision Apr: +16	n halati
Private payrolls	Change Jun:	+202	Revision May: +21	Revision Apr: +12	n halah
Employment	Change Jun:	+102			مدالسالية
Unemployment	Change Jun:	+499			
Long -term unemployment	Change Jun:	+510			այնությիս
Civilian labor force	Change Jun:	+601	0.43 million above trend	83.0% of entrants unemployed	espellant
Unemployment rate	Jun:	4.05%	Change Jun: +0.29%		
Underemployment rate	Jun:	7.8%	Change Jun: +0.2%		
Participation rate	Jun:	62.9%	Change Jun: +0.2%		
UE adjusted for participation	Jun:	8.6%	Change Jun: -0.01%		

Change Jun:

-0.1

+3.6%

+0.2%

-0.0%

+0.4%

-8.0%

+0.2%

-0.1%

Revision May: unch

Revision May: unch

Revision May: -0

Source: Bureau of Labor Statistics, TrendMacro calculations

Jun:

Jun:

Jun:

Jun:

Jun:

Jun:

Jun:

Jun:

Change Jun:

21.2

23.0%

109.6

0.2%

141.4

28.5%

1.8%

3.0%

+383

For more information contact us:

% involuntary part-time

Average weeks unemployed

Aggregate hours worked index

% longterm unemployed

Average hourly earnings

Aggregate weekly earnings

Monthly job-finding probability

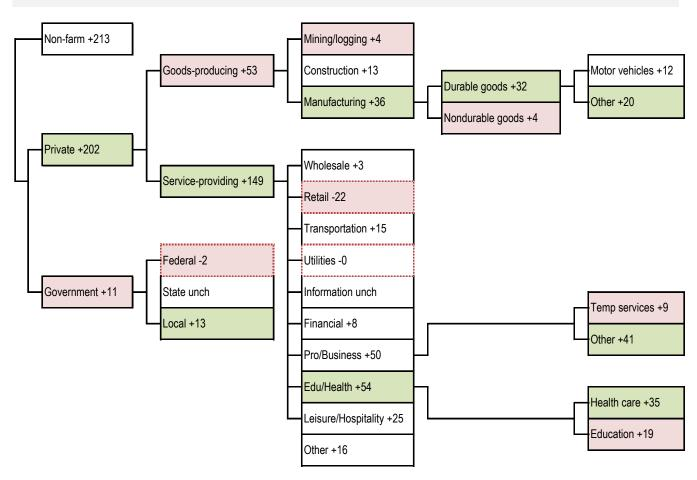
Monthly separation probability

"Household" vs "Payroll" jobs

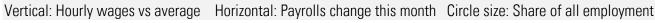
Donald Luskin: 312 273 6766 don@trendmacro.com
Thomas Demas: 704 552 3625 tdemas@trendmacro.com

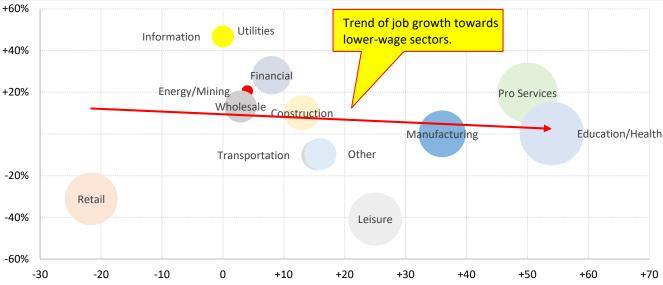
Copyright 2018 Trend Macrolytics LLC. All rights reserved. This document is not to be forwarded to individuals or organizations not authorized by Trend Macrolytics LLC to receive it. For information purposes only; not to be deemed to be recommendations for buying or selling specific securities or to constitute personalized investment advice. Derived from sources deemed to be reliable, but no warranty is made as to accuracy.

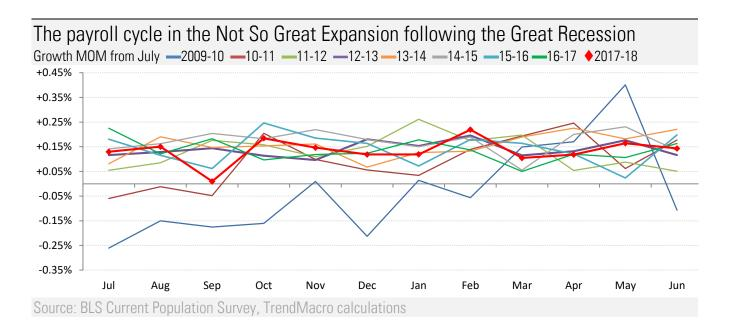




Where is the pay coming from?

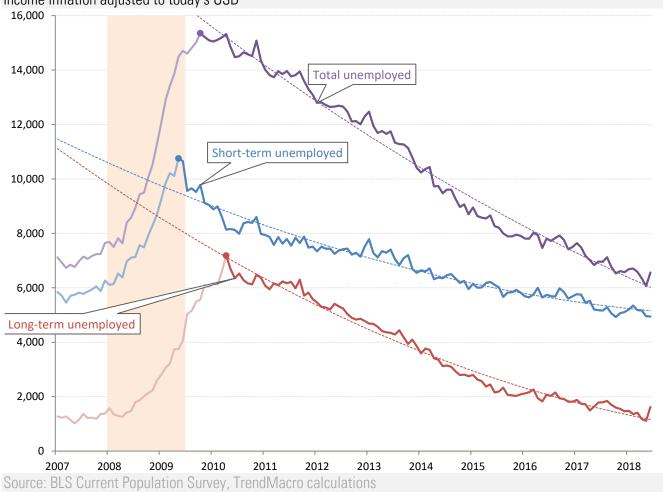






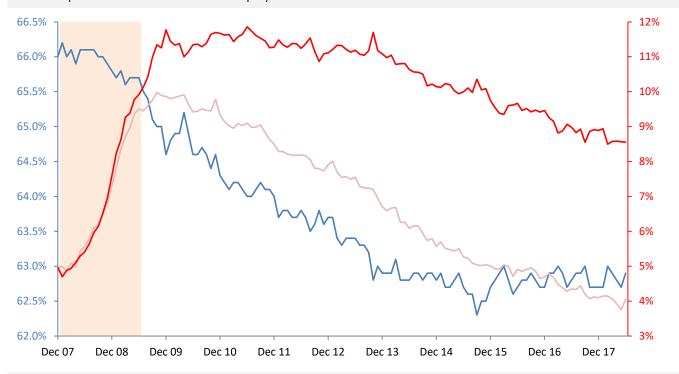
The ultimate jobless recovery is becoming jobful

Unemployment: thousands Short-term = <27 weeks Long-term = >27 weeks Income inflation adjusted to today's USD



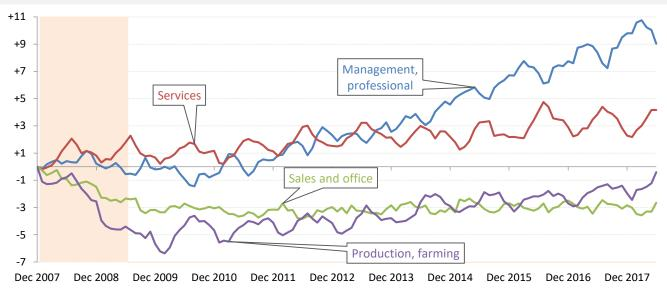
— Unemployment rate normalized for participation rate December 2007

— Participation rate — Headline unemployment rate — Recession

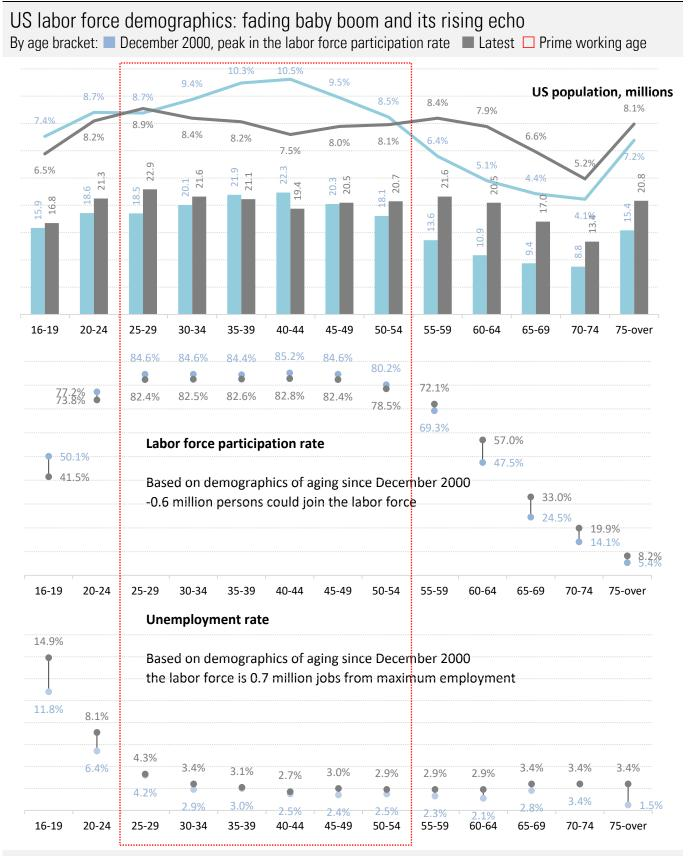


Source: BLS Current Population Survey, TrendMacro calculations

Winner and losers in the Not So Great Expansion following the Great Recession Change in total payrolls from prior business cycle peak, millions



Source: BLS, NBER, TrendMacro calculations



Source: BLS Current Population Survey, TrendMacro calculations

Monthly job-finding probability (the outflow rate from unemployment)

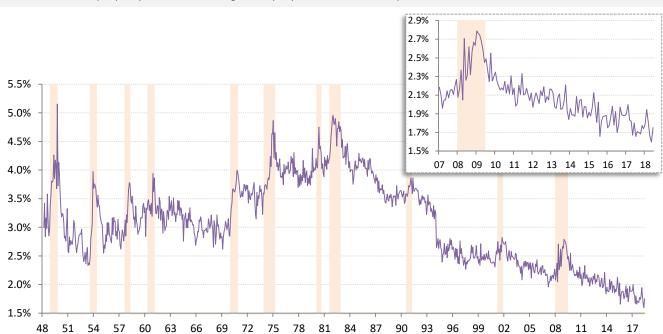
Chance of an unemployed person becoming employed in one month (per Shimer 2005) Recession



Source: BLS Current Population Survey, TrendMacro calculations

Monthly job-separation probability (the inflow rate to unemployment)

Chance of an employed person becoming unemployed in one month (per $\underline{\text{Shimer 2005}}$) \blacksquare Recession



Source: BLS Current Population Survey, TrendMacro calculations

Involuntary part-time workers as percentage of the employed labor force Persons available for full-time work Recession

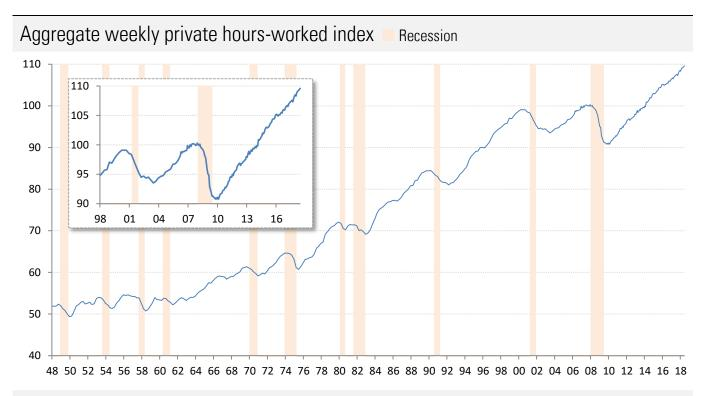
6% 5% 4% 3% 2% 7.0% 07 08 09 10 11 12 13 15 16 6.5% 6.0% 5.5% 5.0% 4.5% 4.0% 3.5% 3.0% 2.5% 2.0%

90

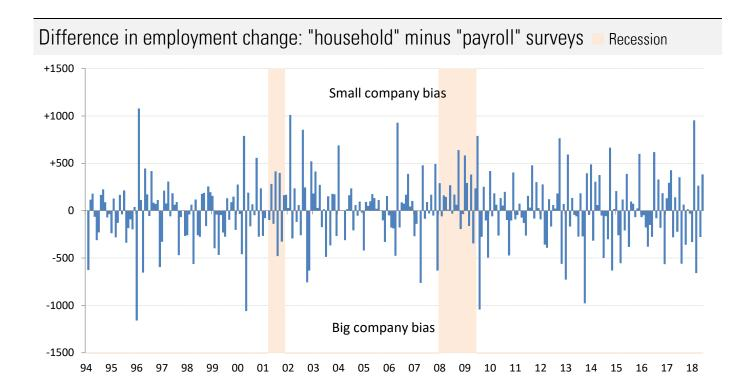
80

14 17

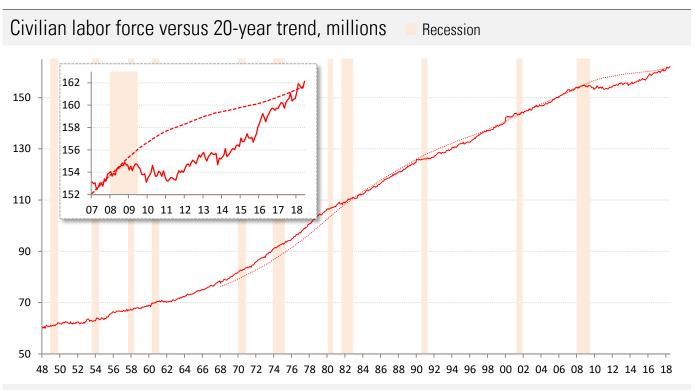
Source: BLS Current Population Survey, TrendMacro calculations

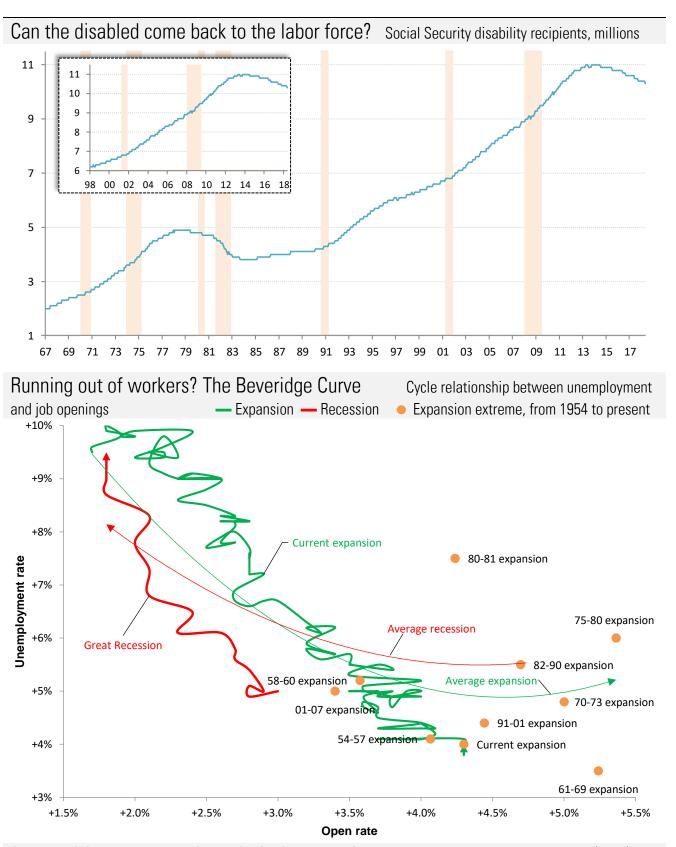


Source: BLS Productivity and Costs (quarterly) and Current Employment Stats (recent monthly), TrendMacro calcs



Source: BLS Current Population Survey and Current Employment Statistics, TrendMacro calculations





Source: BLS Current Population Survey & JOLTS. Pre-2000:Conference Board normalized per <u>Valletta (2005)</u>, TrendMacro calculations