

Data Insights: Jobs

Friday, June 1, 2018

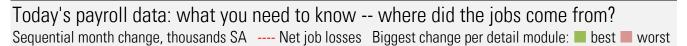
• •	•						
Non-farm payrolls	Change May:	+223	Revision Apr:	-5	Revision Mar:	+20	III.liulut
Private payrolls	Change May:	+218	Revision Apr:	-6	Revision Mar:	+18	m.hulat
Employment	Change May:	+293					المحاليس أحس
Unemployment	Change May:	-281					, , ի , , , ու
Long -term unemployment	Change May:	-69					լուսումի
Civilian labor force	Change May:	+12	0.11 million belo	ow trend	More than all entr	rants employed	Trip-th
Unemployment rate	Мау:	3.75%	Change May:	-0.17%			
Underemployment rate	Мау:	7.6%	Change May:	-0.2%			
Participation rate	Мау:	62.7%	Change May:	-0.1%			
UE adjusted for participation	Мау:	8.6%	Change May:	-0.02%			
Average weeks unemployed	Мау:	21.3	Change May:	-1.8			~~~
% longterm unemployed	Мау:	19.4%	Change May:	-0.6%			
Aggregate hours worked index	Мау:	109.4	Change May:	+0.2%	Revision Apr:	unch	
Average hourly earnings	Мау:	+0.3%	Change May:	+0.2%	Revision Apr:	unch	
Aggregate weekly earnings	Мау:	140.8	Change May:	+0.5%	Revision Apr:	unch	,
Monthly job-finding probability	Мау:	36.5%	Change May:	+0.7%			
Monthly separation probability	Мау:	1.6%	Change May:	-0.1%			
% involuntary part-time	Мау:	3.2%	Change May:	-0.0%			
"Household" vs "Payroll" jobs	Change May:	-257					والمستوان

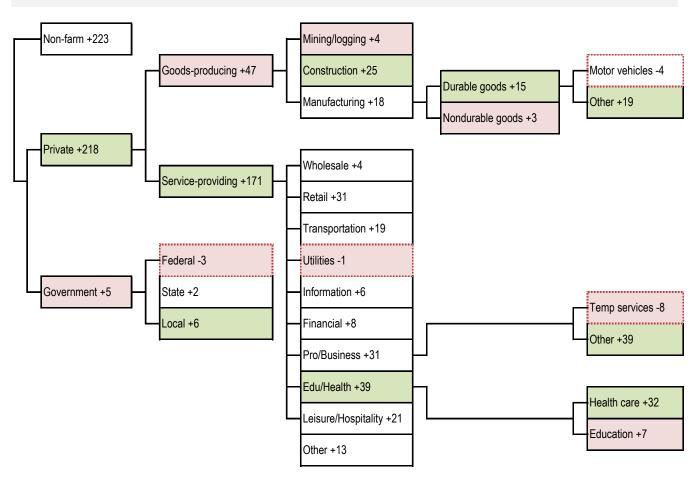
Source: Bureau of Labor Statistics, TrendMacro calculations

For more information contact us:

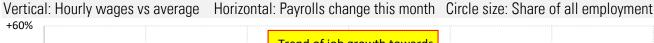
Donald Luskin: 312 273 6766 don@trendmacro.com
Thomas Demas: 704 552 3625 tdemas@trendmacro.com

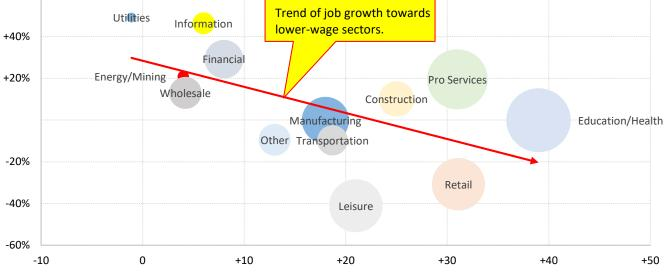
Copyright 2018 Trend Macrolytics LLC. All rights reserved. This document is not to be forwarded to individuals or organizations not authorized by Trend Macrolytics LLC to receive it. For information purposes only; not to be deemed to be recommendations for buying or selling specific securities or to constitute personalized investment advice. Derived from sources deemed to be reliable, but no warranty is made as to accuracy.



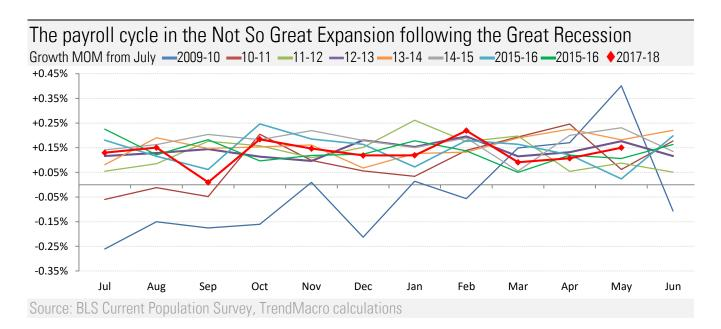


Where is the pay coming from?



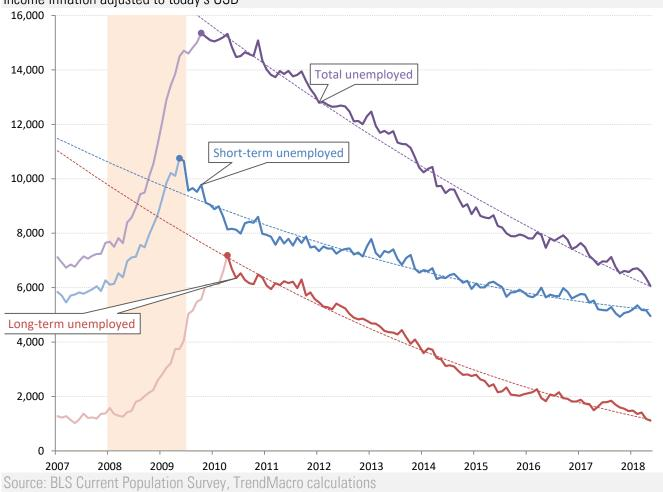


Source: BLS, TrendMacro calculations



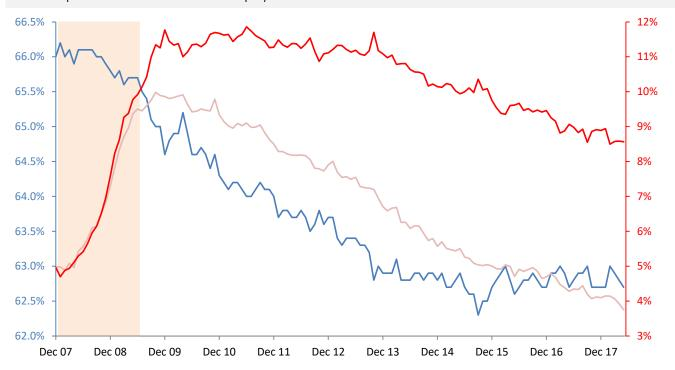
The ultimate jobless recovery is becoming jobful

Unemployment: thousands Short-term = <27 weeks Long-term = >27 weeks Income inflation adjusted to today's USD



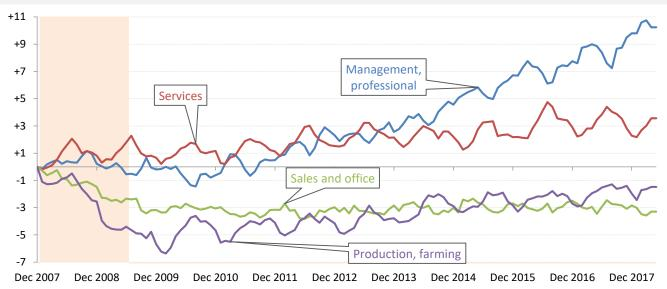
— Unemployment rate normalized for participation rate December 2007

— Participation rate — Headline unemployment rate — Recession

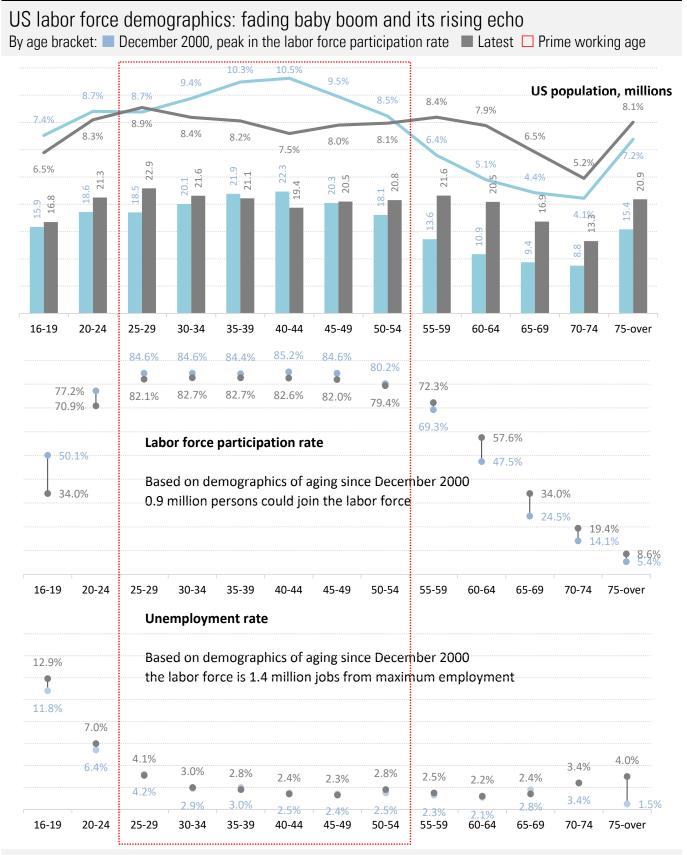


Source: BLS Current Population Survey, TrendMacro calculations

Winner and losers in the Not So Great Expansion following the Great Recession Change in total payrolls from prior business cycle peak, millions



Source: BLS, NBER, TrendMacro calculations



Source: BLS Current Population Survey, TrendMacro calculations

Monthly job-finding probability (the outflow rate from unemployment)

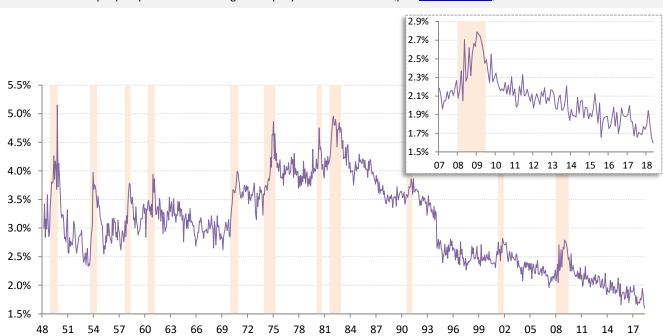
Chance of an unemployed person becoming employed in one month (per Shimer 2005) Recession



Source: BLS Current Population Survey, TrendMacro calculations

Monthly job-separation probability (the inflow rate to unemployment)

Chance of an employed person becoming unemployed in one month (per Shimer 2005) Recession



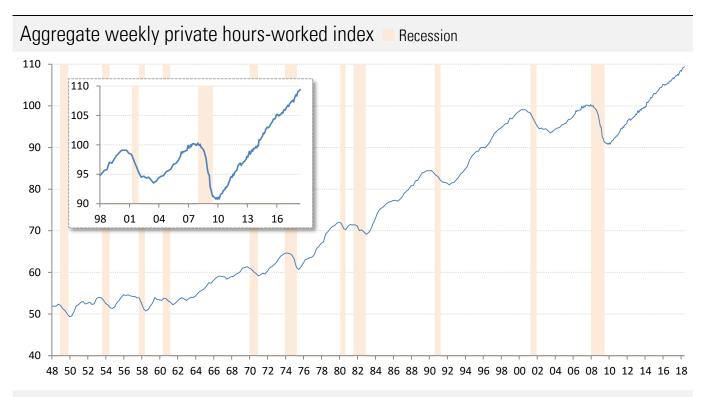
Source: BLS Current Population Survey, TrendMacro calculations

Involuntary part-time workers as percentage of the employed labor force

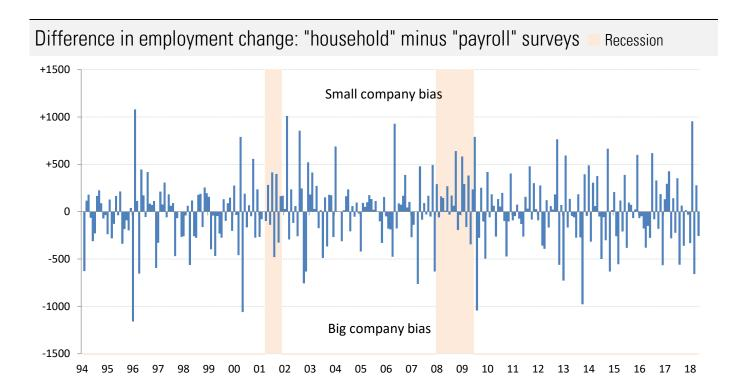
Persons available for full-time work Recession



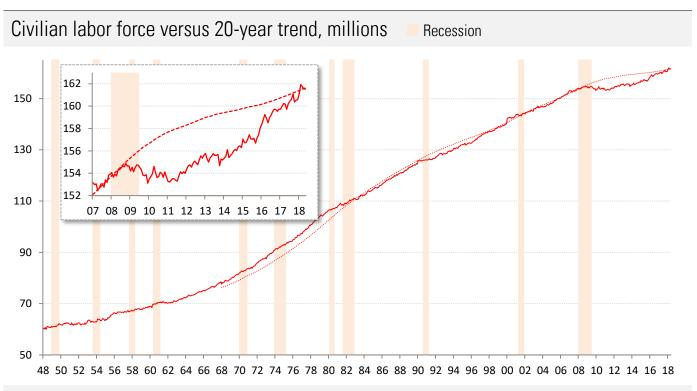
Source: BLS Current Population Survey, TrendMacro calculations

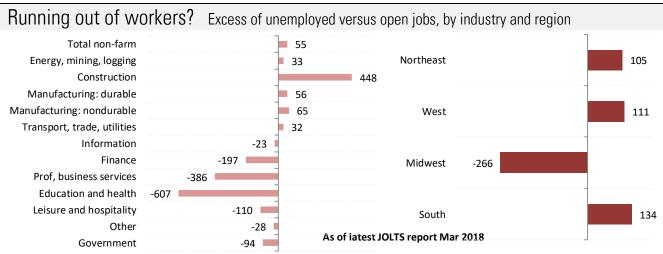


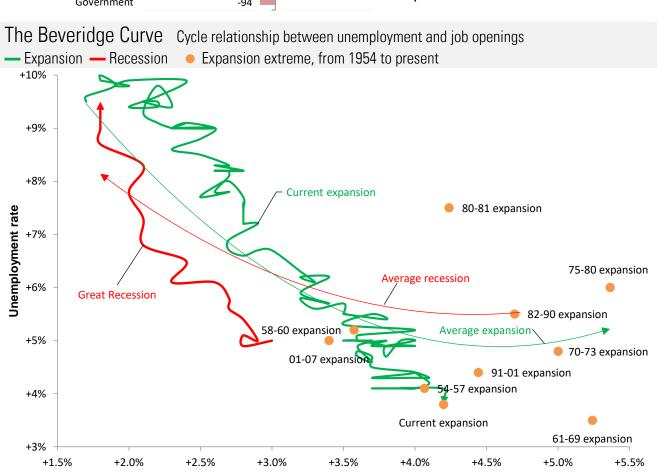
Source: BLS Productivity and Costs (quarterly) and Current Employment Stats (recent monthly), TrendMacro calcs



Source: BLS Current Population Survey and Current Employment Statistics, TrendMacro calculations







Source: BLS Current Population Survey & JOLTS. Pre-2000:Conference Board normalized per <u>Valletta (2005)</u>, TrendMacro calculations

Open rate