

## Data Insights: Jobs Friday, April 6, 2018

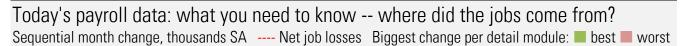
, ,	,						
Non-farm payrolls	Change Mar:	+103	Revision Feb:	+13	Revision Jan:	-63	ntit link
Private payrolls	Change Mar:	+102	Revision Feb:	+33	Revision Jan:	-50	ntii.liul.
Employment	Change Mar:	-37					արկան
Unemployment	Change Mar:	-121					ուրկութ
Long -term unemployment	Change Mar:	+51					I <sub>11</sub> -desem
Civilian labor force	Change Mar:	-158	0.23 million abo	ve trend	76.6% of leavers	unemployed	պետրահ
Unemployment rate	Mar:	4.07%	Change Mar:	-0.07%			
Underemployment rate	Mar:	8.0%	Change Mar:	-0.2%			
Participation rate	Mar:	62.9%	Change Mar:	-0.1%			
UE adjusted for participation	Mar:	8.6%	Change Mar:	+0.08%			
Average weeks unemployed	Mar:	24.1	Change Mar:	+1.2			
% longterm unemployed	Mar:	20.3%	Change Mar:	-0.4%			
Aggregate hours worked index	Mar:	109.0	Change Mar:	+0.1%	Revision Feb:	+0	
Average hourly earnings	Mar:	+0.3%	Change Mar:	+0.2%	Revision Feb:	unch	
Aggregate weekly earnings	Mar:	139.8	Change Mar:	+0.4%	Revision Feb:	+0.1	,
Monthly job-finding probability	Mar:	35.9%	Change Mar:	-1.3%			
Monthly separation probability	Mar:	1.8%	Change Mar:	-0.1%			\\\\\\\\\\\\\\\\\\\\\\\\\\\\\\\\\\\\\\
% involuntary part-time	Mar:	3.2%	Change Mar:	-0.1%			
"Household" vs "Payroll" jobs	Change Mar:	-607					որովոր

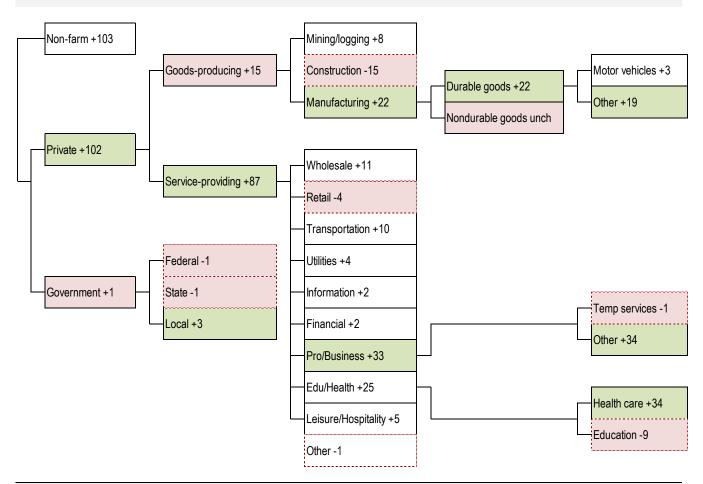
Source: Bureau of Labor Statistics, TrendMacro calculations

#### For more information contact us:

Donald Luskin: 312 273 6766 don@trendmacro.com Thomas Demas: 704 552 3625 tdemas@trendmacro.com

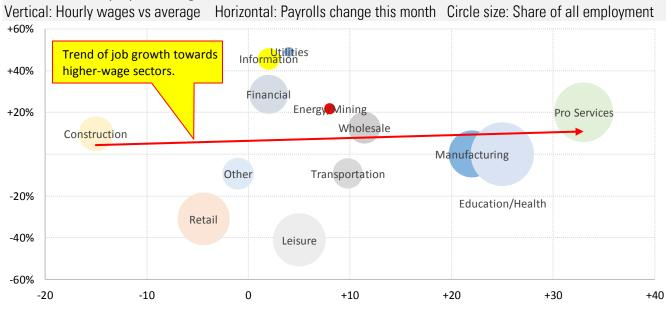
Copyright 2018 Trend Macrolytics LLC. All rights reserved. This document is not to be forwarded to individuals or organizations not authorized by Trend Macrolytics LLC to receive it. For information purposes only; not to be deemed to be recommendations for buying or selling specific securities or to constitute personalized investment advice. Derived from sources deemed to be reliable, but no warranty is made as to accuracy.

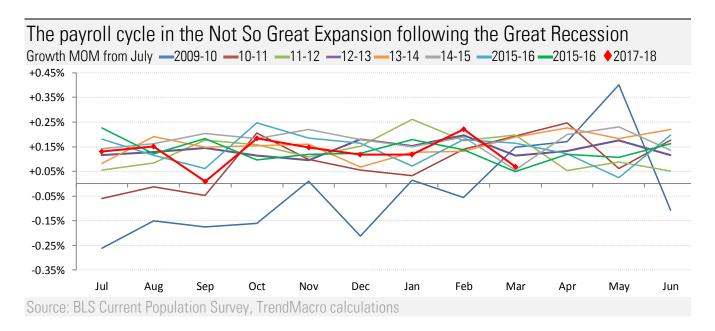




#### Where is the pay coming from?

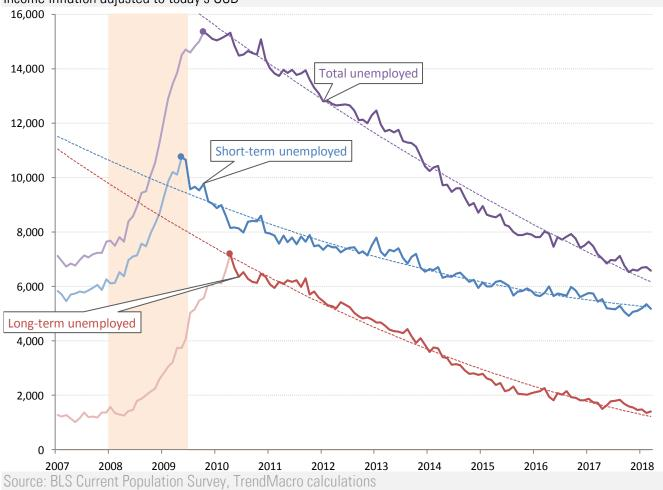
Source: BLS, TrendMacro calculations





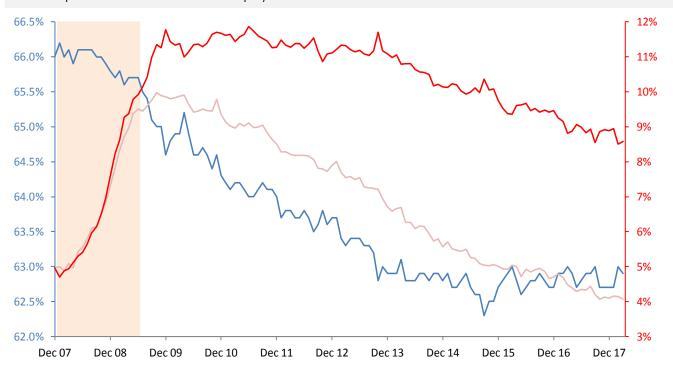
#### The ultimate jobless recovery is becoming jobful

Unemployment: thousands Short-term = <27 weeks Long-term = >27 weeks Income inflation adjusted to today's USD



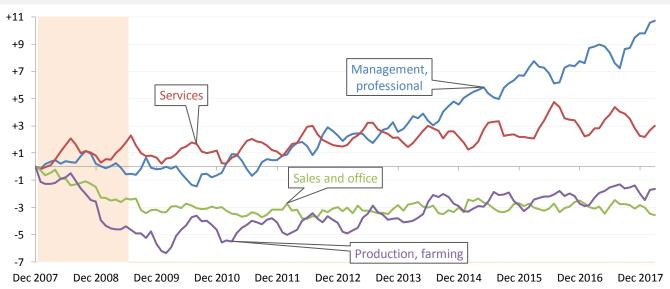
#### — Unemployment rate normalized for participation rate December 2007

Participation rate — Headline unemployment rate — Recession

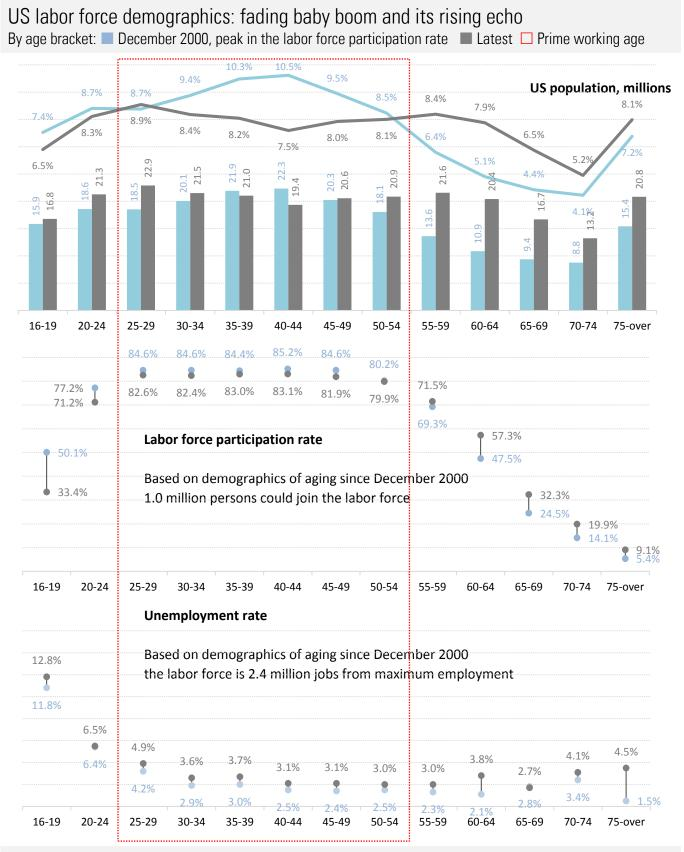


Source: BLS Current Population Survey, TrendMacro calculations

# Winner and losers in the Not So Great Expansion following the Great Recession Change in total payrolls from prior business cycle peak, millions



Source: BLS, NBER, TrendMacro calculations



Source: BLS Current Population Survey, TrendMacro calculations

### Monthly job-finding probability (the outflow rate from unemployment)

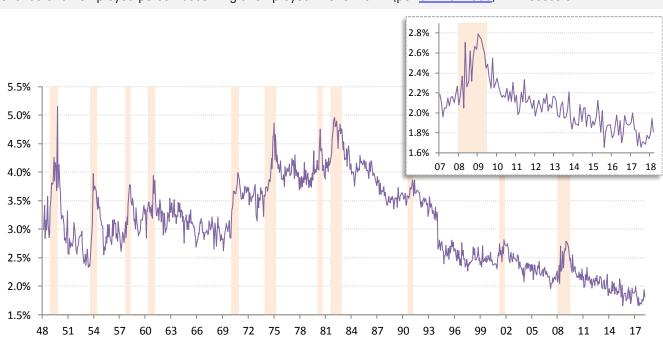
Chance of an unemployed person becoming employed in one month (per Shimer 2005) Recession



Source: BLS Current Population Survey, TrendMacro calculations

#### Monthly job-separation probability (the inflow rate to unemployment)

Chance of an employed person becoming unemployed in one month (per Shimer 2005) Recession



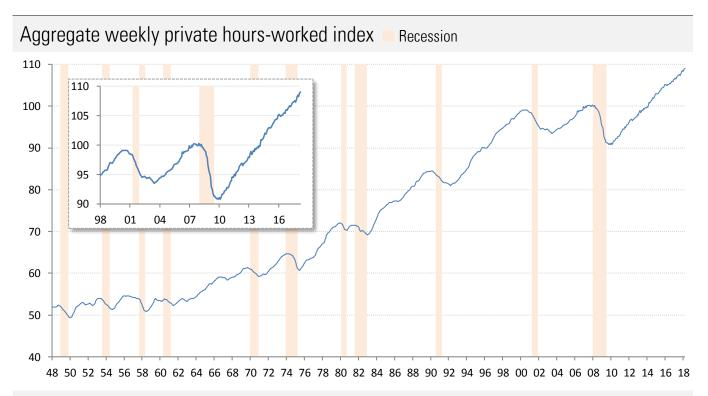
Source: BLS Current Population Survey, TrendMacro calculations

# Involuntary part-time workers as percentage of the employed labor force Persons available for full-time work Recession

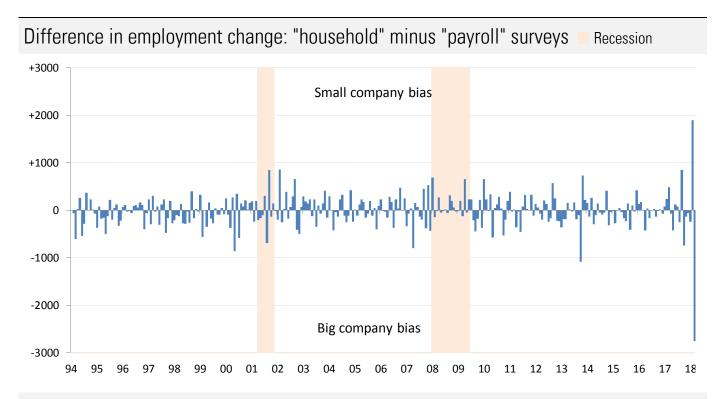
7% 6% 5% 4% 3% 2% 7.0% 07 08 09 10 11 14 16 6.5% 6.0% 5.5% 5.0% 4.5% 4.0% 3.5% 3.0% 2.5% 2.0%

14

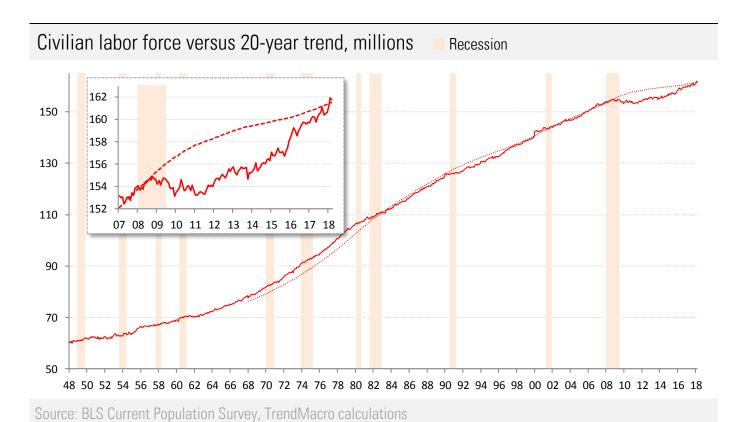
Source: BLS Current Population Survey, TrendMacro calculations

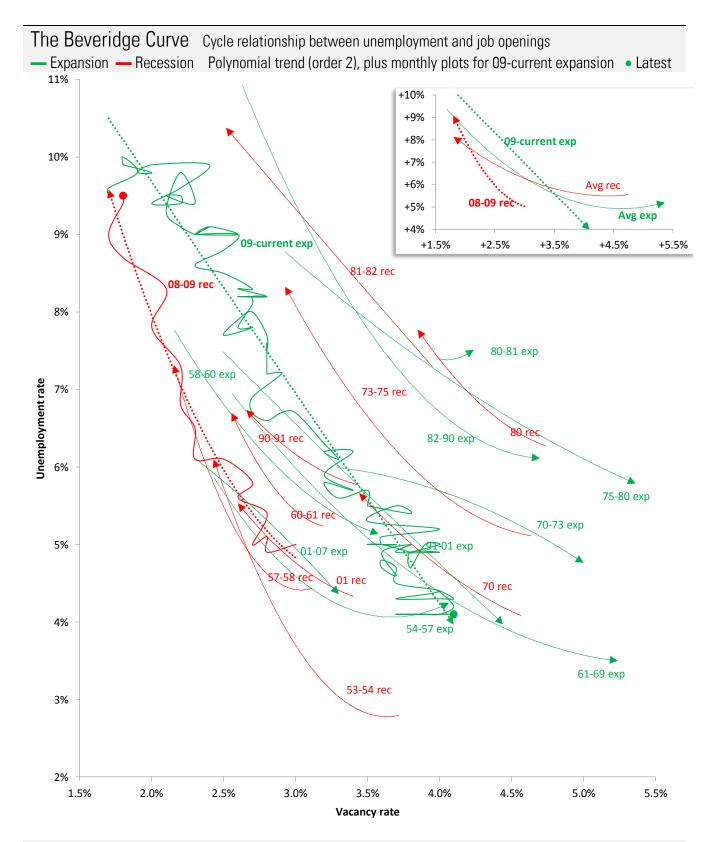


Source: BLS Productivity and Costs (quarterly) and Current Employment Stats (recent monthly), TrendMacro calcs



Source: BLS Current Population Survey and Current Employment Statistics, TrendMacro calculations





Source: BLS Current Population Survey & JOLTS. Pre-2000:Conference Board normalized per <u>Valletta (2005)</u>, TrendMacro calculations