

Data Insights: Jobs

Friday, February 2, 2018

Today's jobs data: what you need to know
--

	•					
Non-farm payrolls	Change Jan:	+200	Revision Dec:	+12	Revision Nov: -36	. 664
Private payrolls	Change Jan:	+196				
Employment	Change Jan:	+409				արդեր
Unemployment	Change Jan:	+108				ժուրի
Long -term unemployment	Change Jan:	+15				t.l _{it.} .to.o.
Civilian labor force	Change Jan:	+518	4.72 million belo	ow trend	20.9% of entrants unemp	oloyed ————————————————————————————————————
Unemployment rate	Jan:	4.15%	Change Jan:	+0.05%		
Underemployment rate	Jan:	8.2%	Change Jan:	+0.1%		
Participation rate	Jan:	62.7%	Change Jan:	unch		
UE adjusted for participation	Jan:	8.9%	Change Jan:	+0.05%		
Average weeks unemployed	Jan:	24.1	Change Jan:	+0.5		
% longterm unemployed	Jan:	21.5%	Change Jan:	-1.4%		
Aggregate hours worked index	Jan:	108.0	Change Jan:	-0.5%	Revision Dec: unch	
Average hourly earnings	Jan:	+0.3%	Change Jan:	-0.1%	Revision Dec: +0.1%	%
Aggregate weekly earnings	Jan:	138.1	Change Jan:	-0.1%	Revision Dec: +0.1	
Monthly job-finding probability	Jan:	33.0%	Change Jan:	-1.4%		
Monthly separation probability	Jan:	1.8%	Change Jan:	+0.0%		
% involuntary part-time	Jan:	3.2%	Change Jan:	+0.0%		
"Household" vs "Payroll" jobs	Change Jan:	-355				արդելու

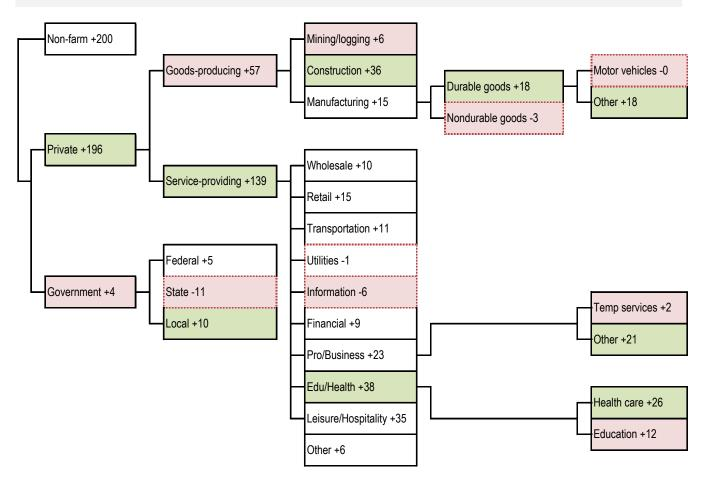
Source: Bureau of Labor Statistics, TrendMacro calculations

For more information contact us:

Donald Luskin: 312 273 6766 don@trendmacro.com
Thomas Demas: 704 552 3625 tdemas@trendmacro.com

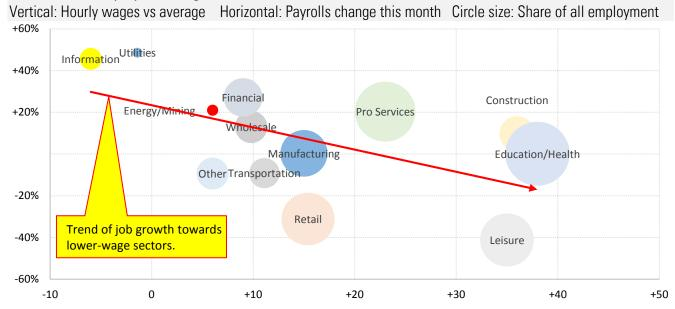
Copyright 2018 Trend Macrolytics LLC. All rights reserved. This document is not to be forwarded to individuals or organizations not authorized by Trend Macrolytics LLC to receive it. For information purposes only; not to be deemed to be recommendations for buying or selling specific securities or to constitute personalized investment advice. Derived from sources deemed to be reliable, but no warranty is made as to accuracy.



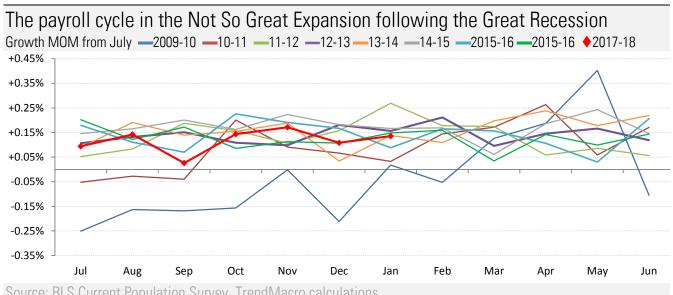


Where is the pay coming from?

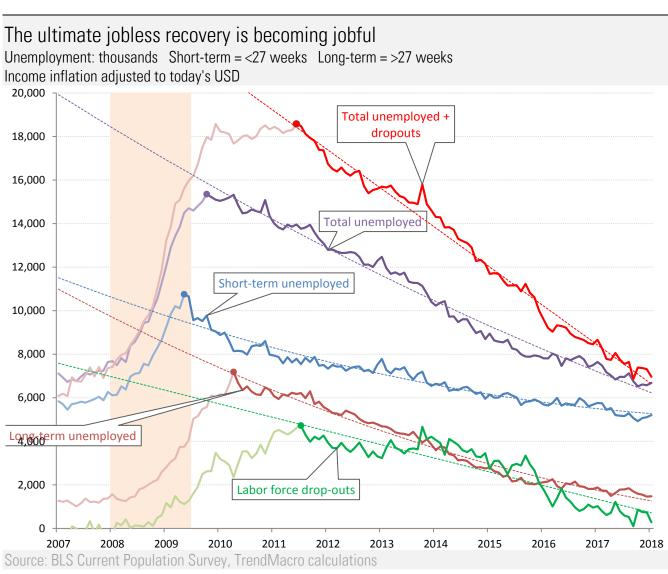
Source: BLS, TrendMacro calculations



2

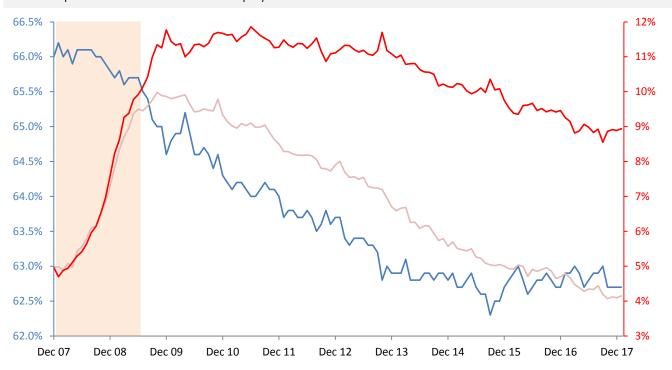


Source: BLS Current Population Survey, TrendMacro calculations



— Unemployment rate normalized for participation rate December 2007

- Participation rate - Headline unemployment rate Recession

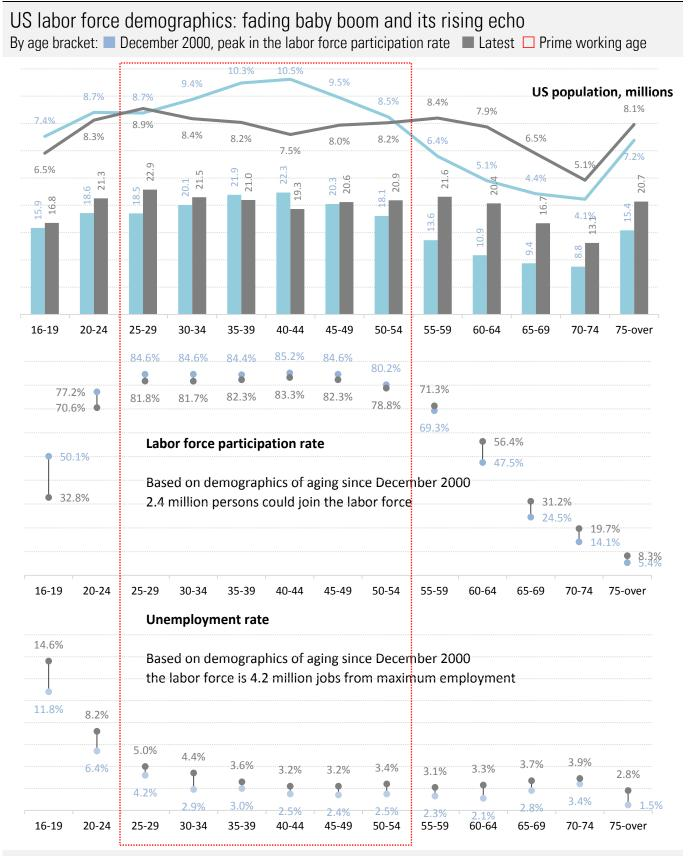


Source: BLS Current Population Survey, TrendMacro calculations

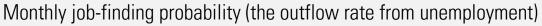
Winner and losers in the Not So Great Expansion following the Great Recession Change in total payrolls from prior business cycle peak, millions



Source: BLS, NBER, TrendMacro calculations



Source: BLS Current Population Survey, TrendMacro calculations



Chance of an unemployed person becoming employed in one month (per Shimer 2005) Recession



Source: BLS Current Population Survey, TrendMacro calculations

Monthly job-separation probability (the inflow rate to unemployment)

Chance of an employed person becoming unemployed in one month (per Shimer 2005) Recession

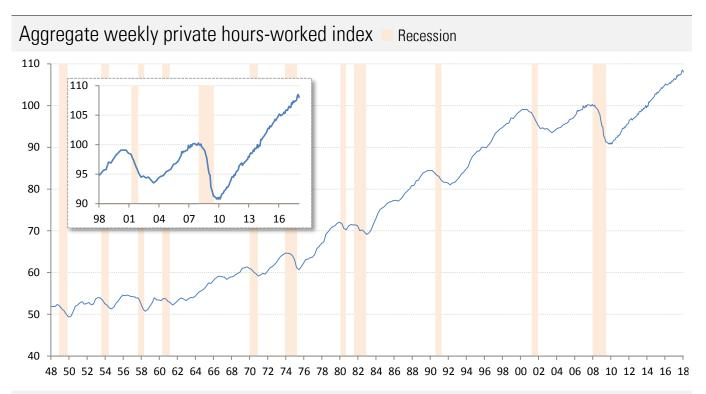


Source: BLS Current Population Survey, TrendMacro calculations

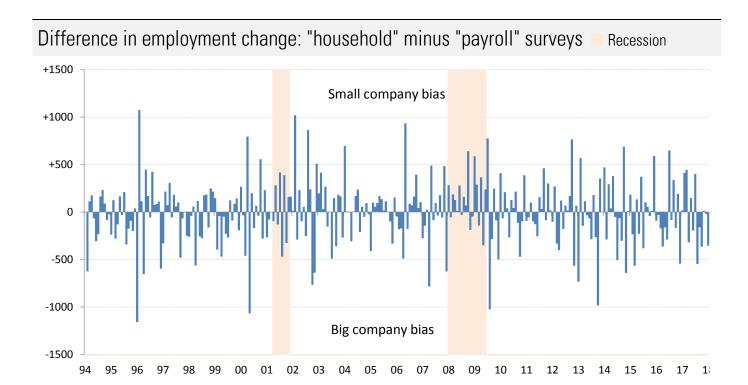
Involuntary part-time workers as percentage of the employed labor force Persons available for full-time work Recession



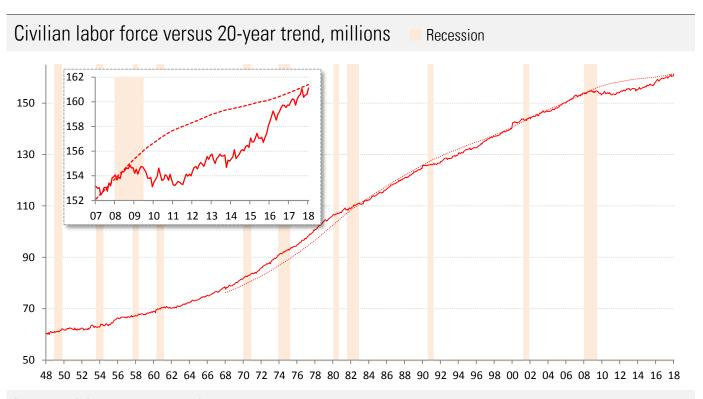
Source: BLS Current Population Survey, TrendMacro calculations

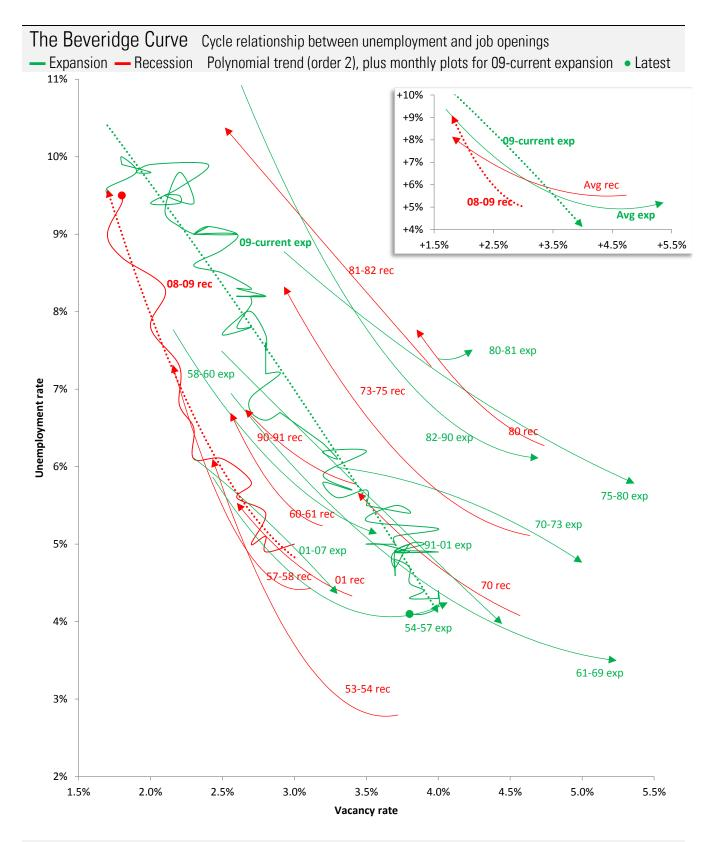


Source: BLS Productivity and Costs (quarterly) and Current Employment Stats (recent monthly), TrendMacro calcs



Source: BLS Current Population Survey and Current Employment Statistics, TrendMacro calculations





Source: BLS Current Population Survey & JOLTS. Pre-2000:Conference Board normalized per <u>Valletta (2005)</u>, TrendMacro calculations