

#### **Data Insights: Jobs**

Friday, November 3, 2017

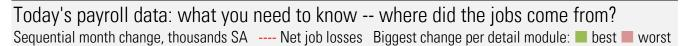
Today's jobs data: what you need to know						
Non-farm payrolls	Change Oct:	+261	Revision Sep:	+51	Revision Aug: +39	ull.hhl
Private payrolls	Change Oct:	+252	Revision Sep:	+55	Revision Aug: +20	1411.1144
Employment	Change Oct:	-484				وأرموسيت
Unemployment	Change Oct:	-281				- Ա II
Long -term unemployment	Change Oct:	-142				
Civilian labor force	Change Oct:	-765	4.72 million belo	ow trend	36.7% of leavers unemployed	- Arrestory
Unemployment rate	Oct:	4.07%	Change Oct:	-0.16%		
Underemployment rate	Oct:	7.9%	Change Oct:	-0.4%		
Participation rate	Oct:	62.7%	Change Oct:	-0.4%		
UE adjusted for participation	Oct:	8.9%	Change Oct:	+0.43%		
Average weeks unemployed	Oct:	26	Change Oct:	-0.8		
% longterm unemployed	Oct:	24.8%	Change Oct:	-0.7%		~~~~
Aggregate hours worked index	Oct:	107.6	Change Oct:	+0.2%	Revision Sep: +0	
Average hourly earnings	Oct:	unch	Change Oct:	-0.5%	Revision Sep: unch	$\sim$
Aggregate weekly earnings	Oct:	136.5	Change Oct:	+0.1%	Revision Sep: +0.2	
Monthly job-finding probability	Oct:	35.4%	Change Oct:	-0.4%		
Monthly separation probability	Oct:	1.7%	Change Oct:	-0.0%		
% involuntary part-time	Oct:	3.1%	Change Oct:	-0.2%		
"Household" vs "Payroll" jobs	Change Oct:	-325				Վարդես

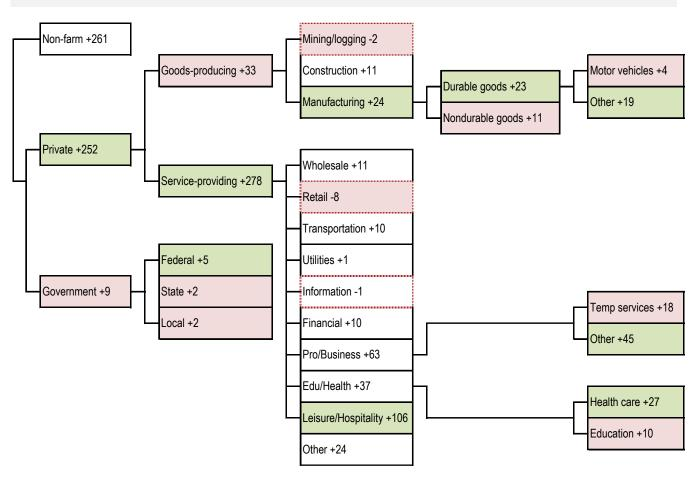
Source: Bureau of Labor Statistics, TrendMacro calculations

#### For more information contact us:

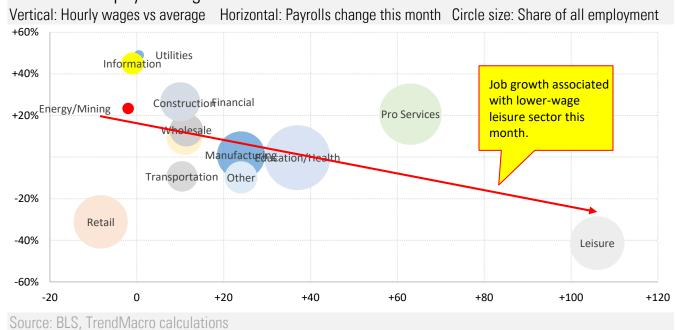
Donald Luskin: 312 273 6766 <a href="mailto:don@trendmacro.com">don@trendmacro.com</a>
Thomas Demas: 704 552 3625 <a href="mailto:tdemas@trendmacro.com">tdemas@trendmacro.com</a>

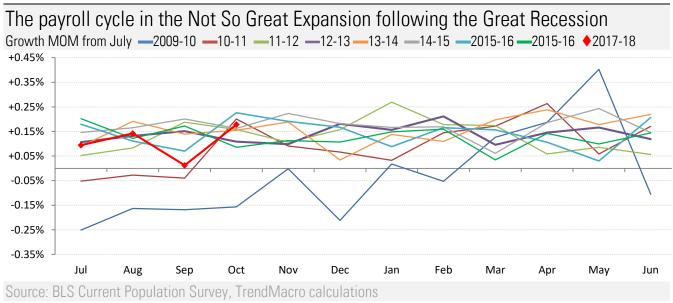
Copyright 2017 Trend Macrolytics LLC. All rights reserved. This document is not to be forwarded to individuals or organizations not authorized by Trend Macrolytics LLC to receive it. For information purposes only; not to be deemed to be recommendations for buying or selling specific securities or to constitute personalized investment advice. Derived from sources deemed to be reliable, but no warranty is made as to accuracy.

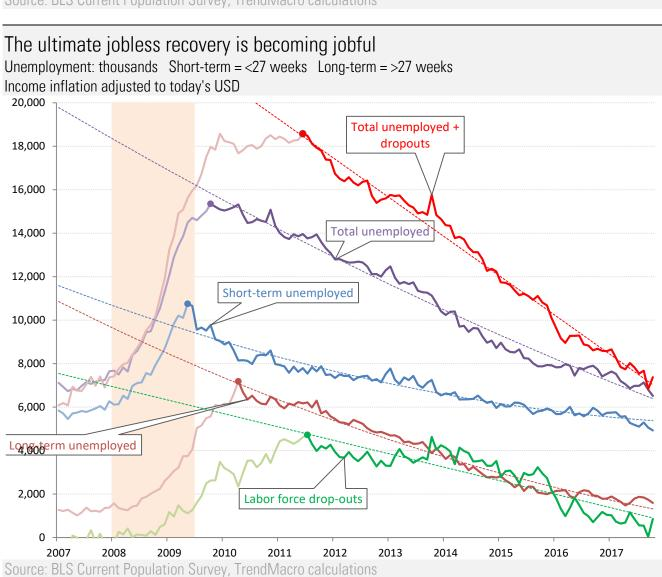




## Where is the pay coming from?

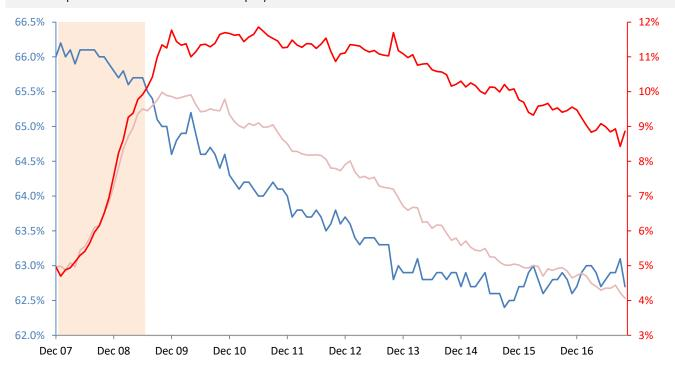






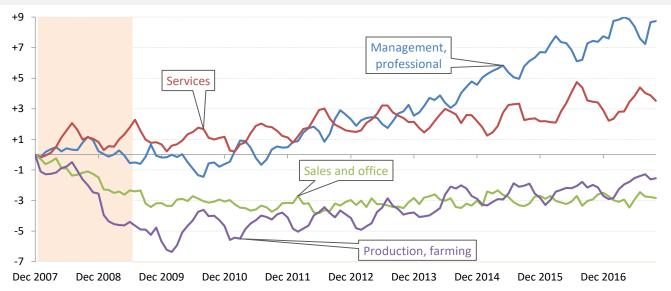
## — Unemployment rate normalized for participation rate December 2007

Participation rate — Headline unemployment rate — Recession

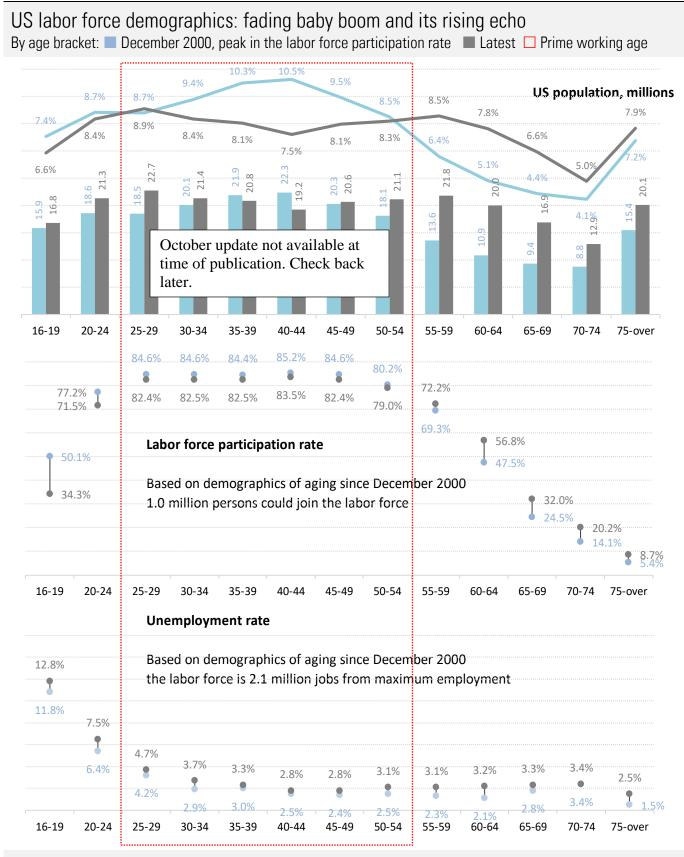


Source: BLS Current Population Survey, TrendMacro calculations

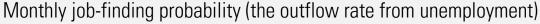
# Winner and losers in the Not So Great Expansion following the Great Recession Change in total payrolls from prior business cycle peak, millions



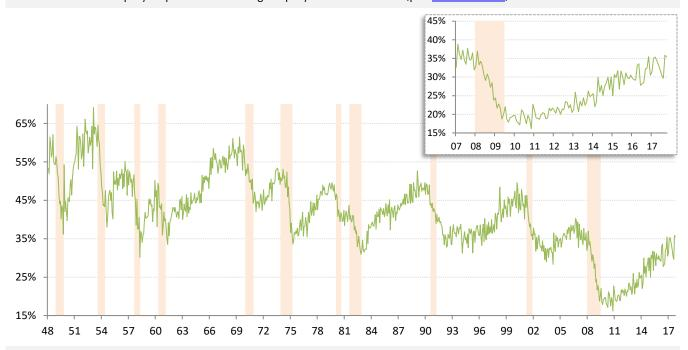
Source: BLS, NBER, TrendMacro calculations



Source: BLS Current Population Survey, TrendMacro calculations



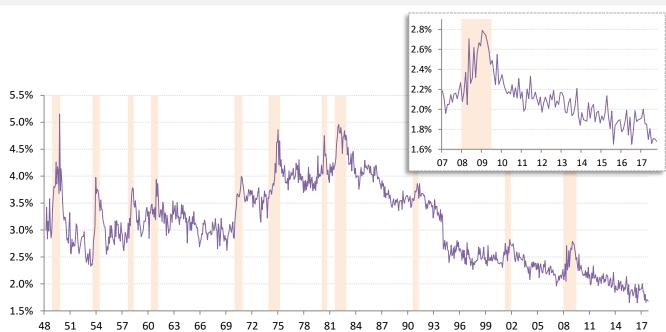
Chance of an unemployed person becoming employed in one month (per Shimer 2005) Recession



Source: BLS Current Population Survey, TrendMacro calculations

### Monthly job-separation probability (the inflow rate to unemployment)

Chance of an employed person becoming unemployed in one month (per Shimer 2005) Recession

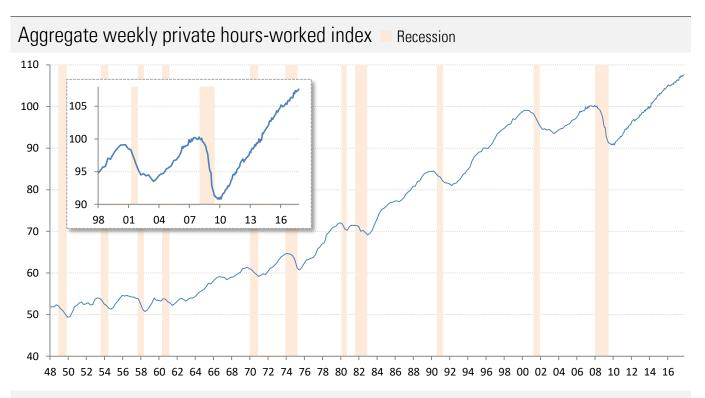


Source: BLS Current Population Survey, TrendMacro calculations

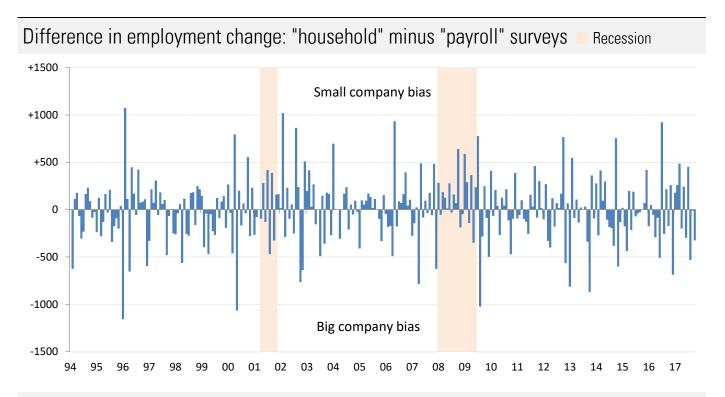
# Involuntary part-time workers as percentage of the employed labor force Persons available for full-time work Recession

6% 5% 4% 3% 2% 7.0% 07 08 09 10 11 12 6.5% 6.0% 5.5% 5.0% 4.5% 4.0% 3.5% 3.0% 2.5% 2.0% 90 93 51 54 11

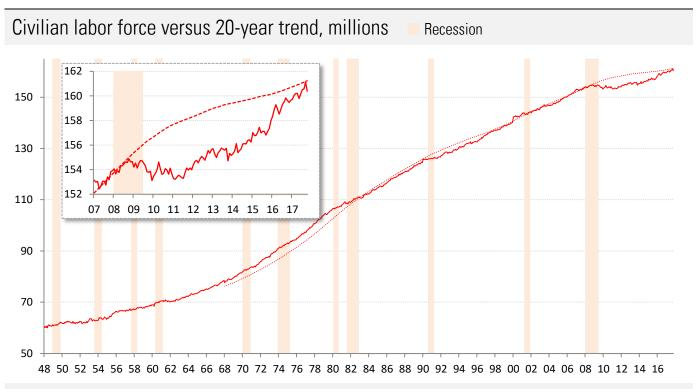
Source: BLS Current Population Survey, TrendMacro calculations

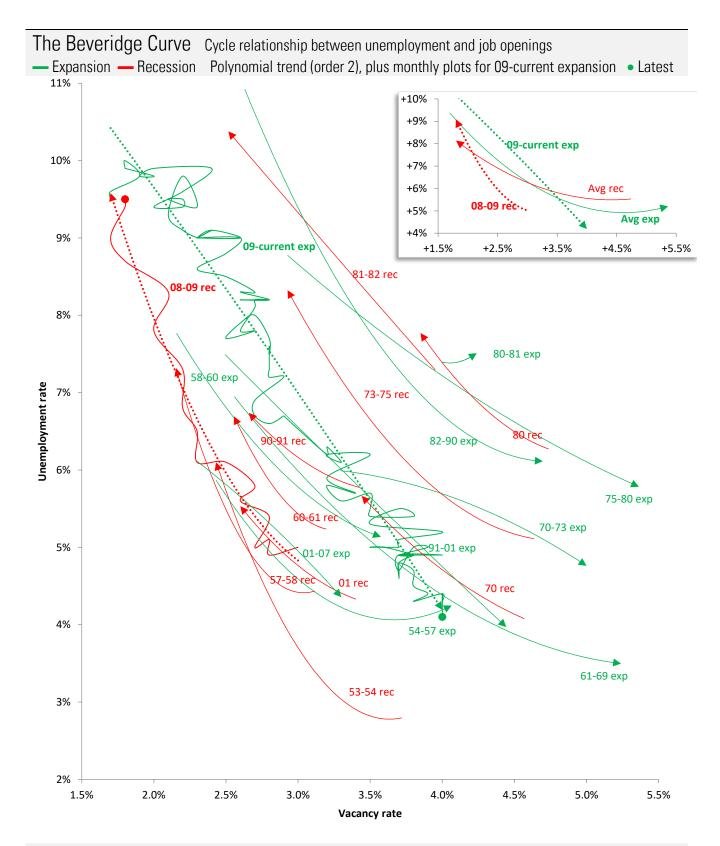


Source: BLS Productivity and Costs (quarterly) and Current Employment Stats (recent monthly), TrendMacro calcs



Source: BLS Current Population Survey and Current Employment Statistics, TrendMacro calculations





Source: BLS Current Population Survey & JOLTS. Pre-2000:Conference Board normalized per <u>Valletta (2005)</u>, TrendMacro calculations