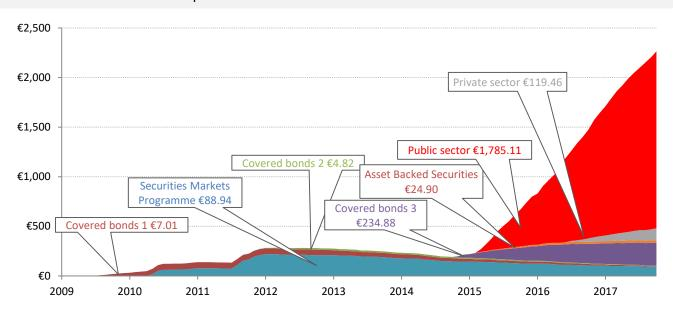
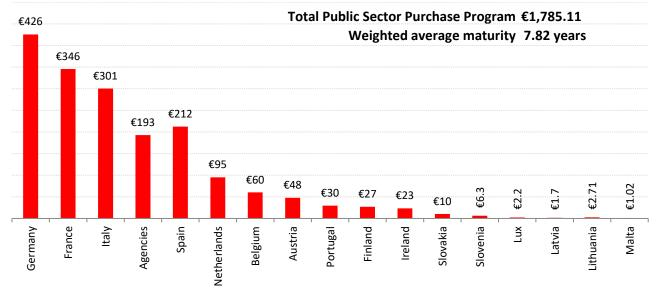


## **Data Insights: Euro Area Recovery Monitor**

Thursday, October 26, 2017

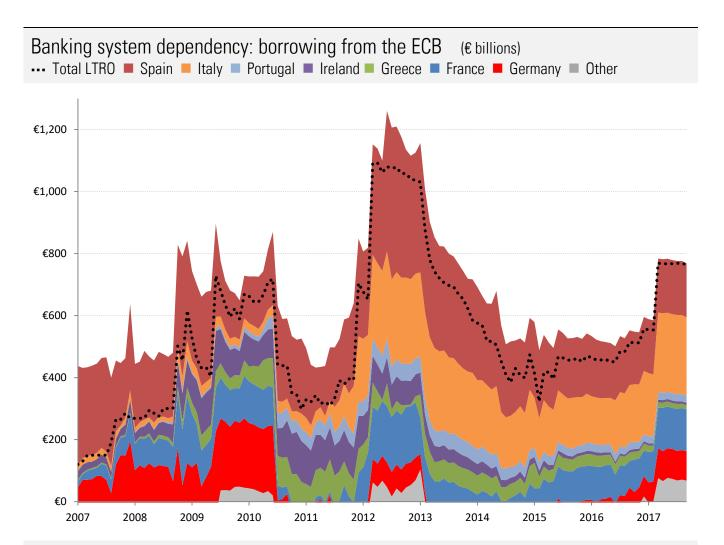
## The ECB's drive to build purchased assets (€ billions)



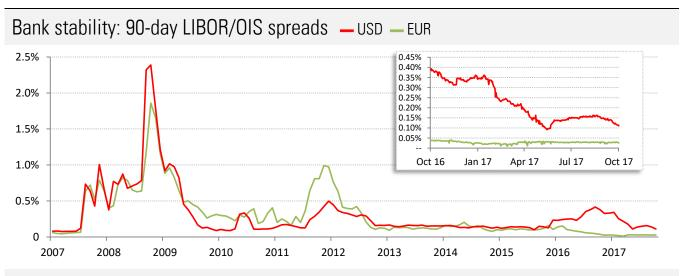


Source: ECB, TrendMacro calculations

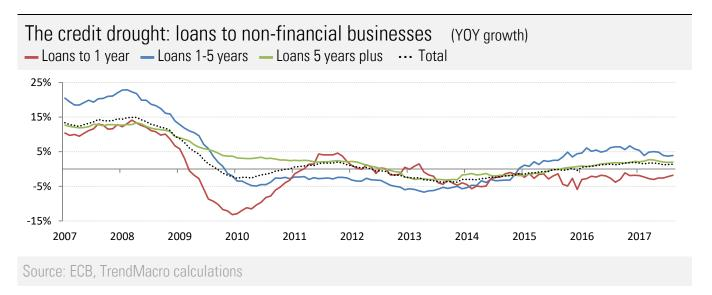
Copyright 2017 Trend Macrolytics LLC. All rights reserved. This document is not to be forwarded to individuals or organizations not authorized by Trend Macrolytics LLC to receive it. For information purposes only; not to be deemed to be recommendations for buying or selling specific securities or to constitute personalized investment advice. Derived from sources deemed to be reliable, but no warranty is made as to accuracy.

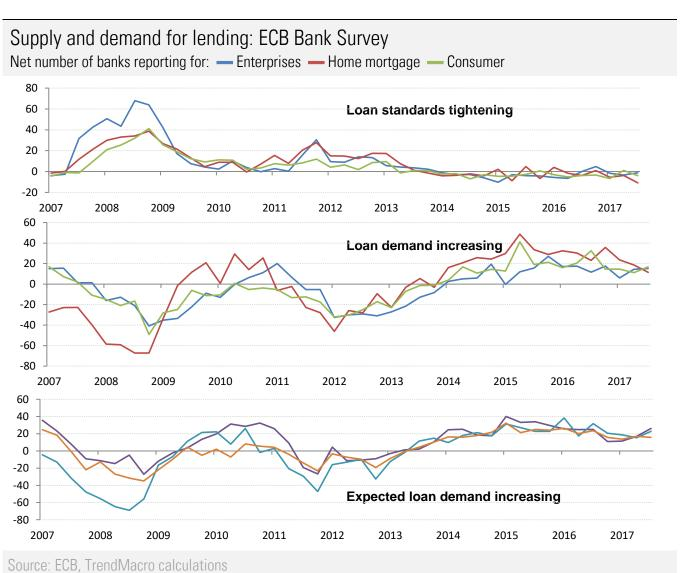


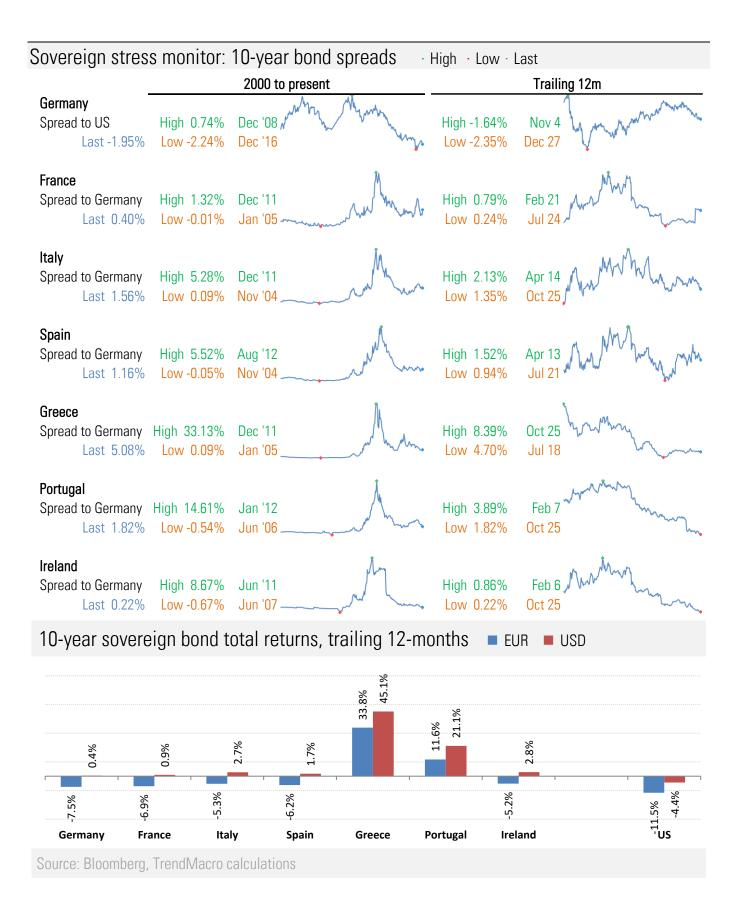
Source: ECB, National central banks, TrendMacro calculations



Source: Bloomberg, TrendMacro calculations

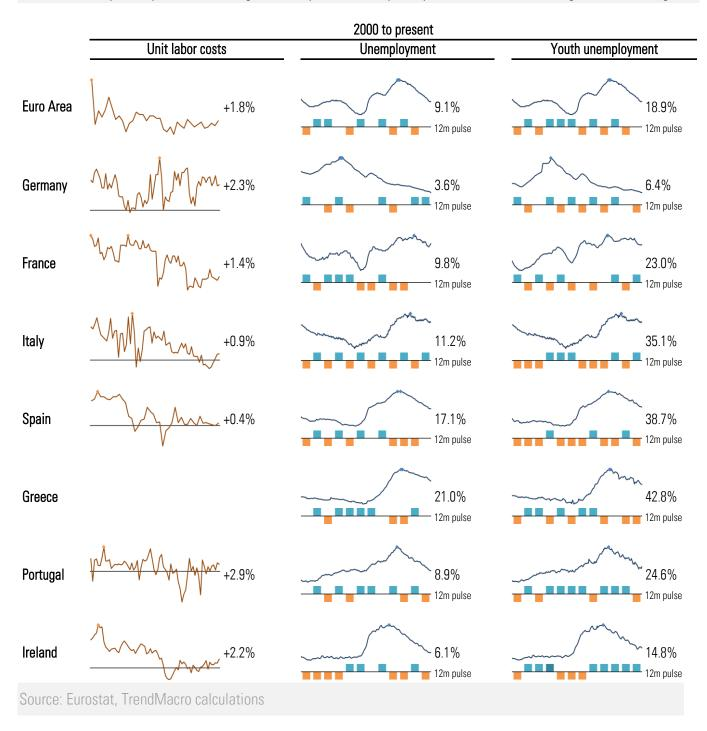






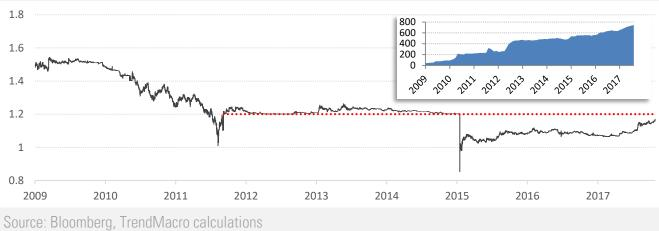
## Labor market in intensive care

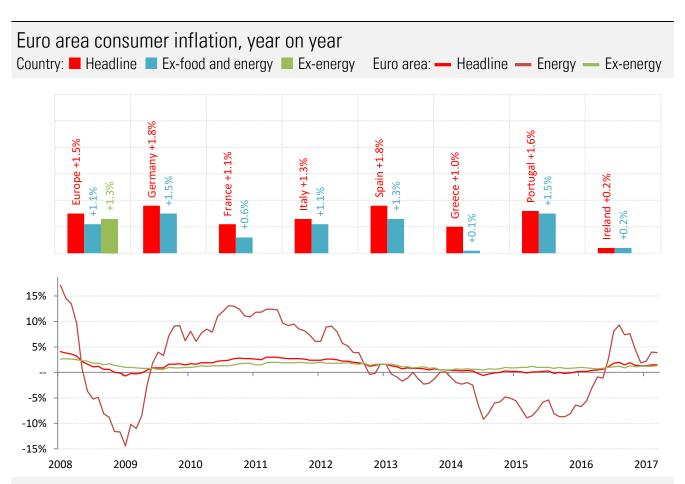
ULC: Nominal, quarterly YOY UE: · High 12m pulse: monthly ■improvement or ■worsening in rate of change



Purchasing Manager Indices							
Manufacturing	Last	Prev	13-month history	Services	Last	Prev	13-month history
Eurozone Oct	58.6	58.1		Eurozone Oct	54.9	55.8	
UK Sep	55.9	56.7		UK Sep	53.6	53.2	
Germany Oct	60.5	60.6		Germany Oct	55.2	55.6	
France Oct	56.7	56.1		France Oct	57.4	57.0	
Italy Sep	56.3	56.3		Italy Sep	51.0	53.3	
Spain Sep	54.3	52.4		Spain Sep	56.7	56.0	
Ireland Sep	55.4	56.1		Ireland Sep	58.7	58.4	
Netherlands Sep	60.0	59.7					
Austria Sep	59.4	61.1					
Greece Sep	52.8	52.2					
Czech Rep Sep	56.6	54.9					
Source: Markit, TrendMacro calculations							

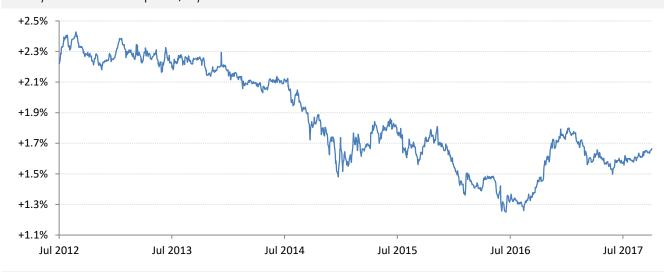






Source: Eurosat, TrendMacro calculations

## Draghi's dashboard: swap-implied inflation expectations since "Whatever it takes" — 5-year inflation-swap rate, 5 years forward



Source: Bloomberg, TrendMacro calculations