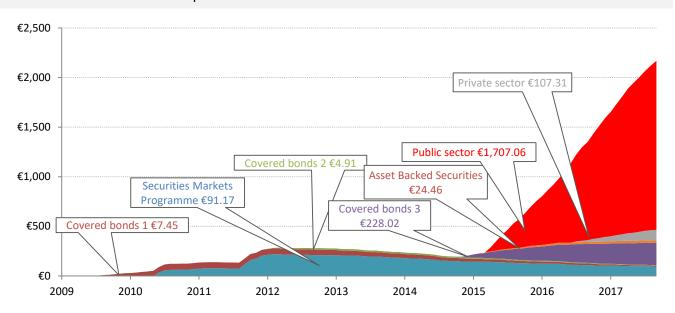
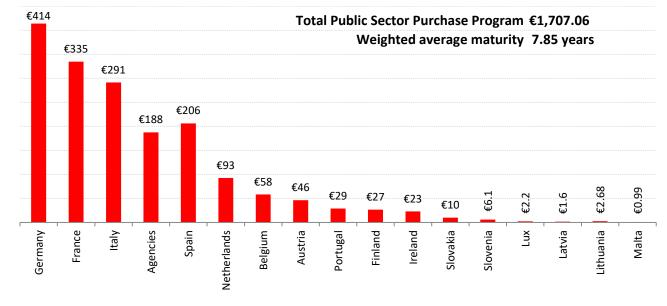


## **Data Insights: Euro Area Recovery Monitor**

Thursday, September 7, 2017

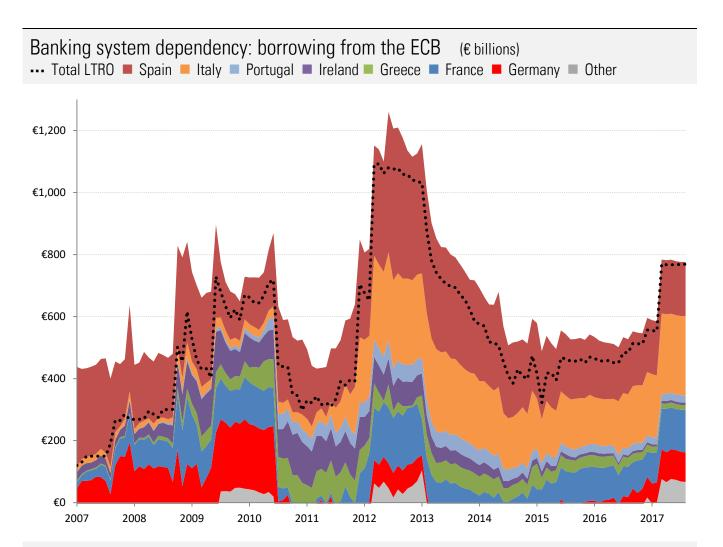
## The ECB's drive to build purchased assets (€ billions)



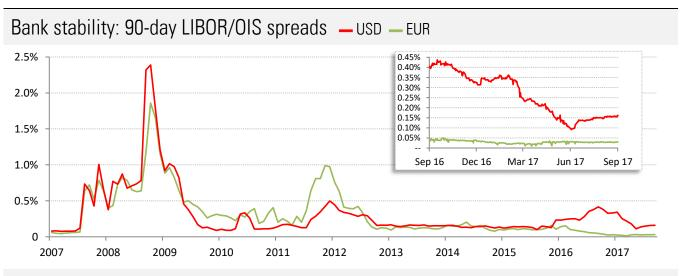


Source: ECB, TrendMacro calculations

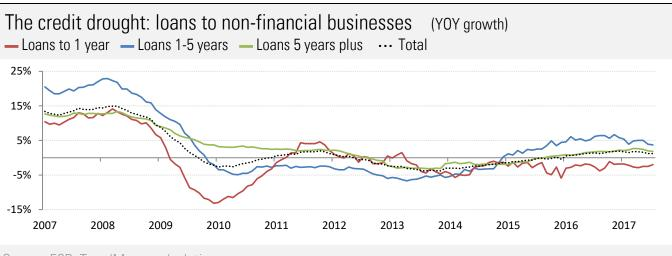
Copyright 2017 Trend Macrolytics LLC. All rights reserved. This document is not to be forwarded to individuals or organizations not authorized by Trend Macrolytics LLC to receive it. For information purposes only; not to be deemed to be recommendations for buying or selling specific securities or to constitute personalized investment advice. Derived from sources deemed to be reliable, but no warranty is made as to accuracy.



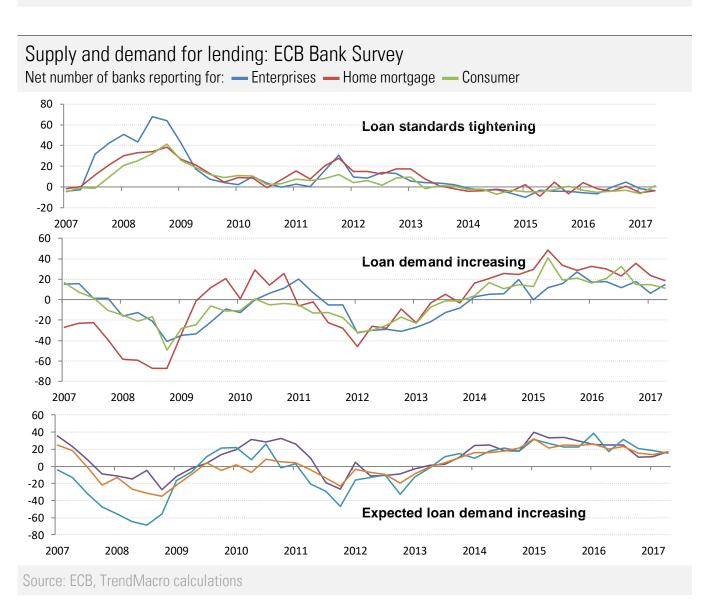
Source: ECB, National central banks, TrendMacro calculations

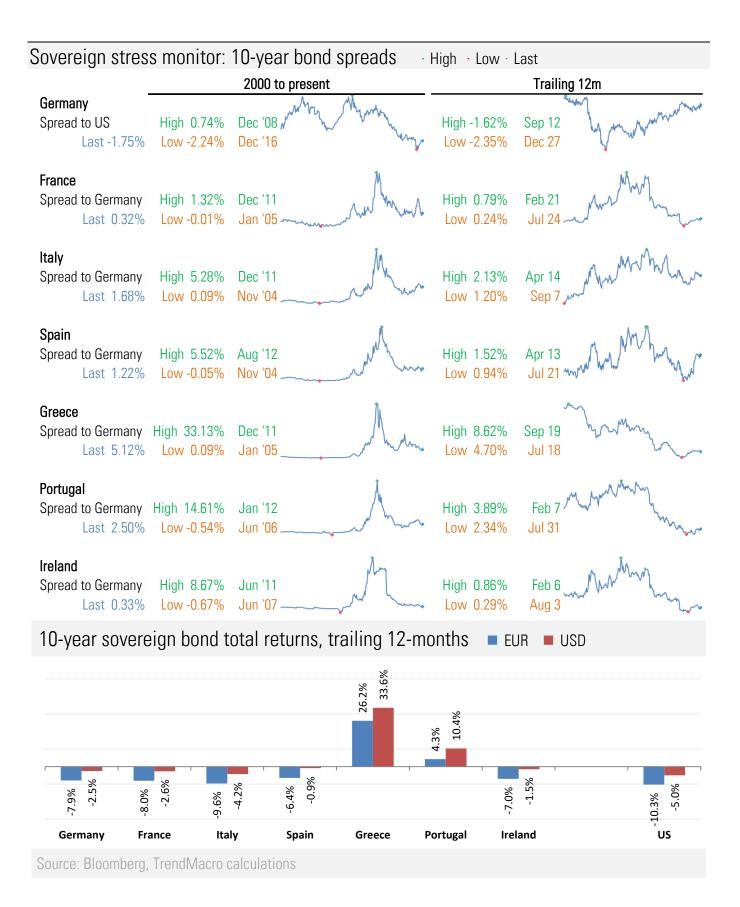


Source: Bloomberg, TrendMacro calculations



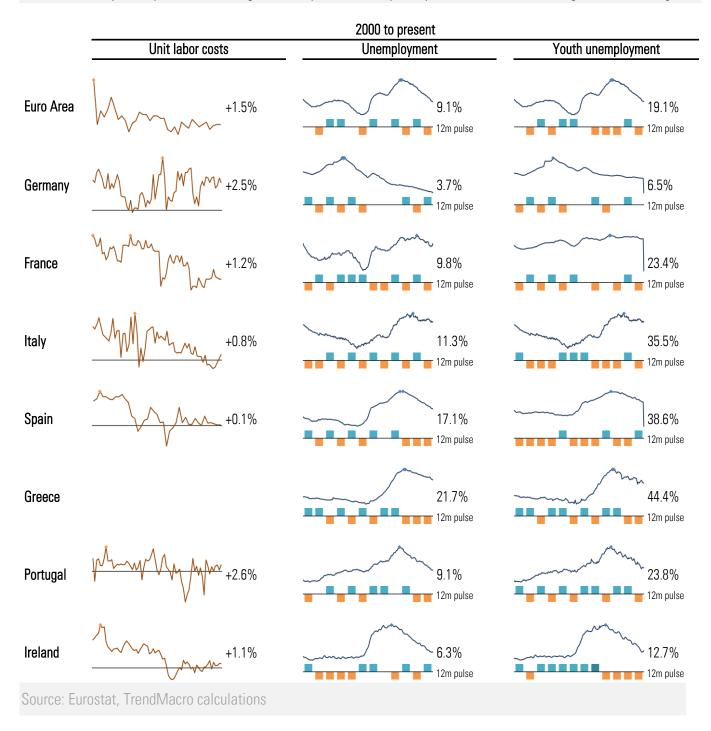
Source: ECB, TrendMacro calculations





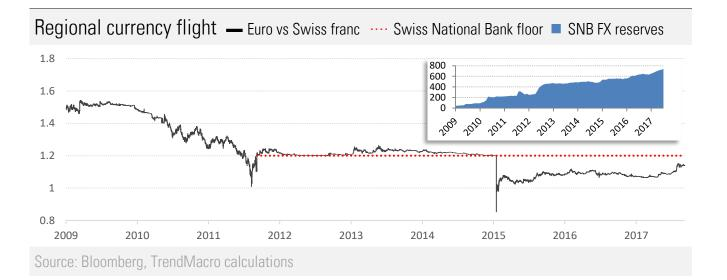
## Labor market in intensive care

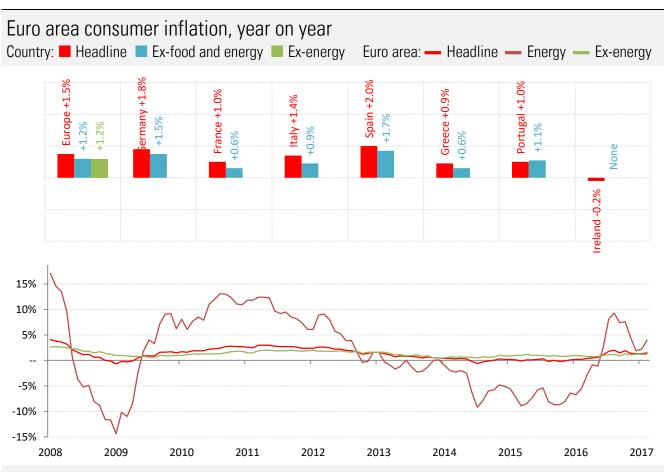
ULC: Nominal, quarterly YOY UE: · High 12m pulse: monthly ■improvement or ■worsening in rate of change



| Purchasing Manager Indices                |      |      |                  |              |      |      |                  |
|---|------|------|------------------|--------------|------|------|------------------|
| Manufacturing                             | Last | Prev | 13-month history | Services     | Last | Prev | 13-month history |
| Eurozone Aug                              | 57.4 | 56.6 |                  | Eurozone Aug | 54.7 | 55.4 |                  |
| UK Aug                                    | 56.9 | 55.3 |                  | UK Aug       | 53.2 | 53.8 |                  |
| Germany Aug                               | 59.3 | 58.1 |                  | Germany Aug  | 53.5 | 53.1 |                  |
| France Aug                                | 55.8 | 54.9 |                  | France Aug   | 54.9 | 56.0 |                  |
| Italy Aug                                 | 56.3 | 55.1 |                  | Italy Aug    | 50.7 | 51.0 |                  |
| Spain Aug                                 | 52.4 | 54.0 |                  | Spain Aug    | 56.0 | 57.6 |                  |
| Ireland Aug                               | 56.1 | 54.6 |                  | Ireland Aug  | 58.4 | 58.3 |                  |
| Netherlands Aug                           | 59.7 | 58.9 |                  |              |      |      |                  |
| Austria Aug                               | 61.1 | 60.0 |                  |              |      |      |                  |
| Greece Aug                                | 52.2 | 50.5 |                  |              |      |      |                  |
| Czech Rep Aug                             | 54.9 | 55.3 |                  |              |      |      |                  |
| Course, Markit, Transl Magra calculations |      |      |                  |              |      |      |                  |

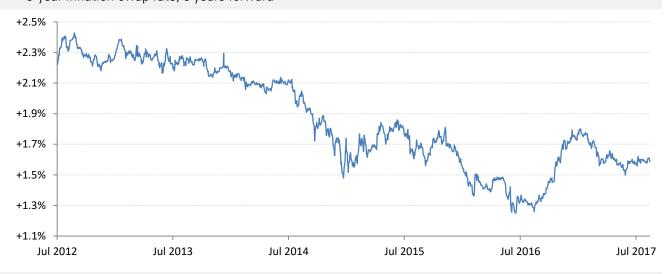
Source: Markit, TrendMacro calculations





Source: Eurosat, TrendMacro calculations

## Draghi's dashboard: swap-implied inflation expectations since "Whatever it takes" — 5-year inflation-swap rate, 5 years forward



Source: Bloomberg, TrendMacro calculations