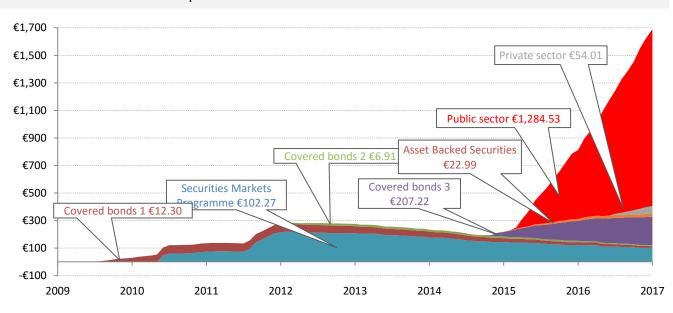
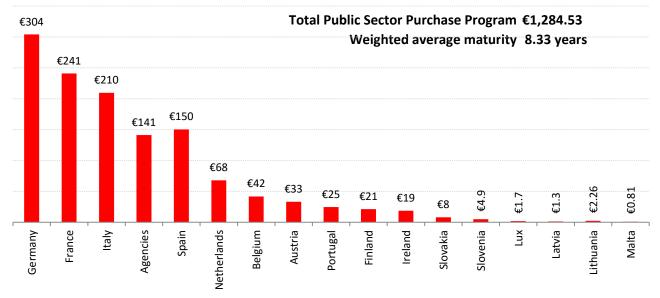


Data Insights: Euro Area Recovery Monitor

Thursday, January 19, 2017

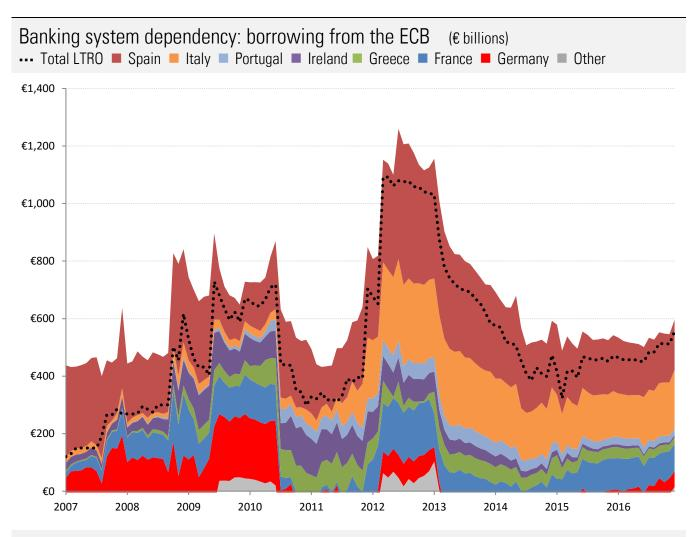
The ECB's drive to build purchased assets (€ billions)



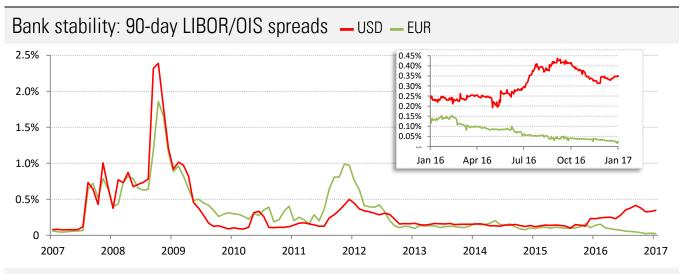


Source: ECB, TrendMacro calculations

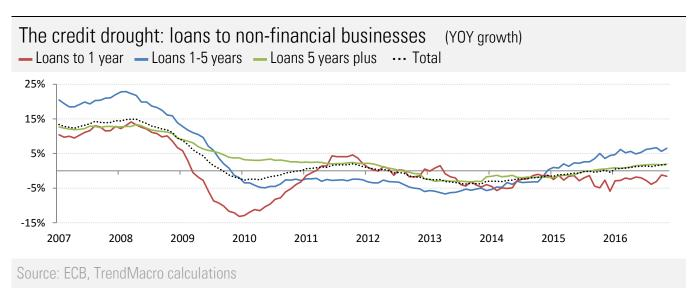
Copyright 2017 Trend Macrolytics LLC. All rights reserved. This document is not to be forwarded to individuals or organizations not authorized by Trend Macrolytics LLC to receive it. For information purposes only; not to be deemed to be recommendations for buying or selling specific securities or to constitute personalized investment advice. Derived from sources deemed to be reliable, but no warranty is made as to accuracy.

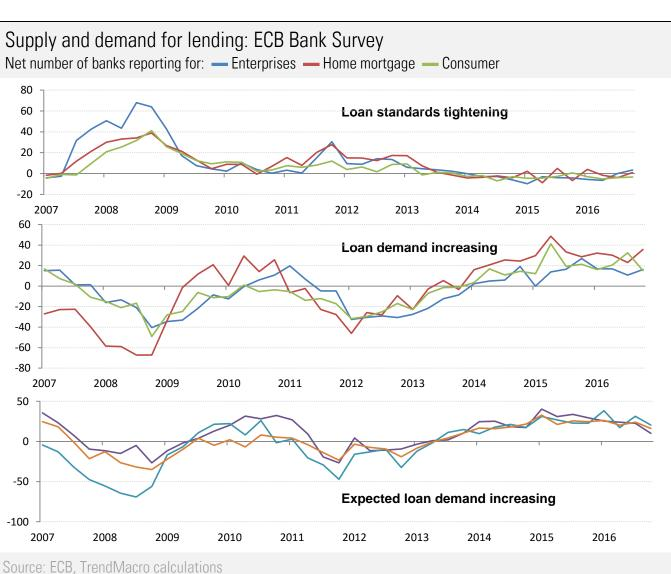


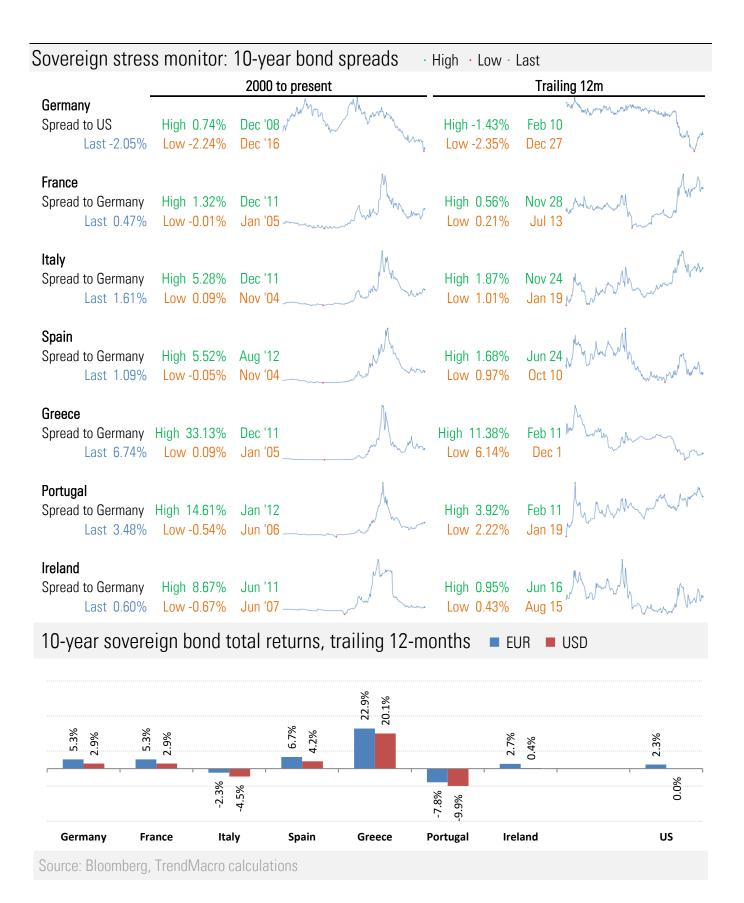
Source: ECB, National central banks, TrendMacro calculations



Source: Bloomberg, TrendMacro calculations

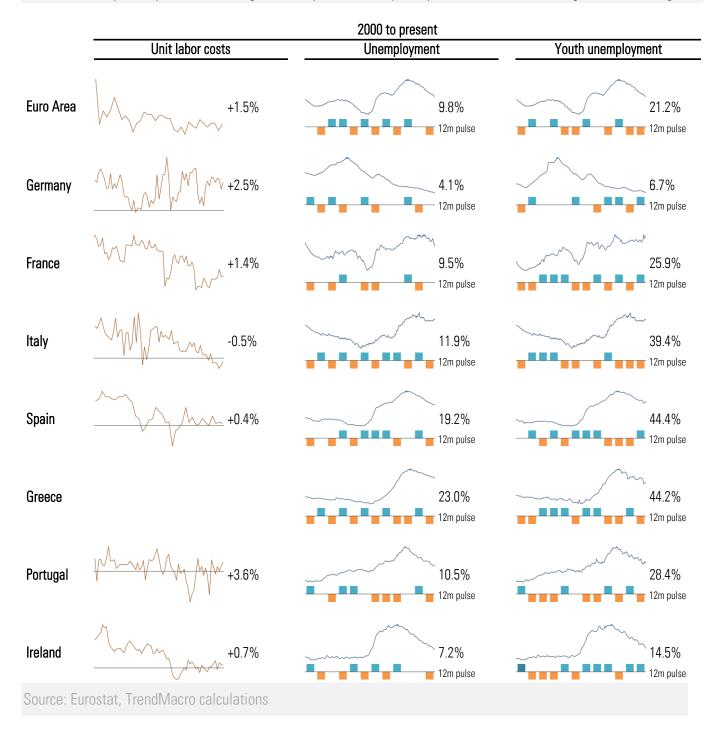






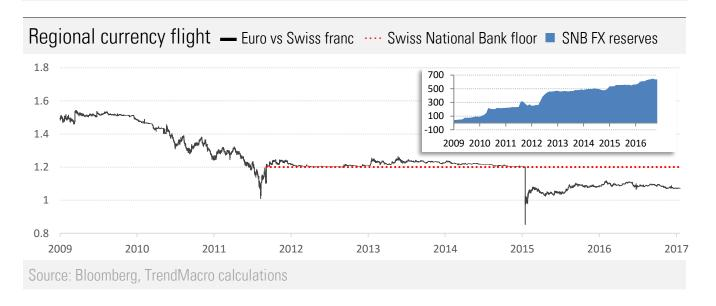
Labor market in intensive care

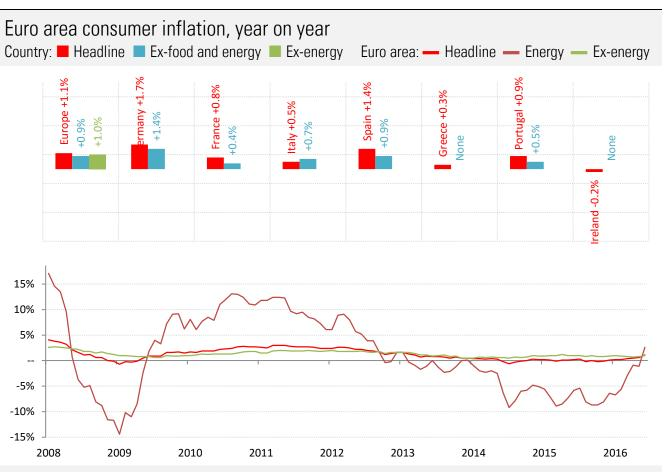
ULC: Nominal, quarterly YOY UE: · High 12m pulse: monthly ■improvement or ■worsening in rate of change



Purchasing Manager Indices							
Manufacturing	Last	Prev	13-month history	Services	Last	Prev	13-month history
Eurozone Dec	54.9	53.7		Eurozone Dec	53.7	53.8	
UK Dec	56.1	53.6		UK Dec	56.2	55.2	
Germany Dec	55.6	54.3		Germany Dec	54.3	55.1	
France Dec	53.5	51.7		France Dec	52.9	51.6	
Italy Dec	53.2	52.2		Italy Dec	53.6	53.8	
Spain Dec	55.3	54.5		Spain Dec	55.0	55.1	
Ireland Dec	55.7	53.7		Ireland Dec	59.1	56.0	
Netherlands Dec	57.3	57.0					
Austria Dec	56.3	55.4					
Greece Dec	49.3	48.3					
Czech Rep Dec	53.8	52.2					

Source: Markit, TrendMacro calculations





Source: Eurosat, TrendMacro calculations

Draghi's dashboard: swap-implied inflation expectations since "Whatever it takes" — 5-year inflation-swap rate, 5 years forward



Source: Bloomberg, TrendMacro calculations