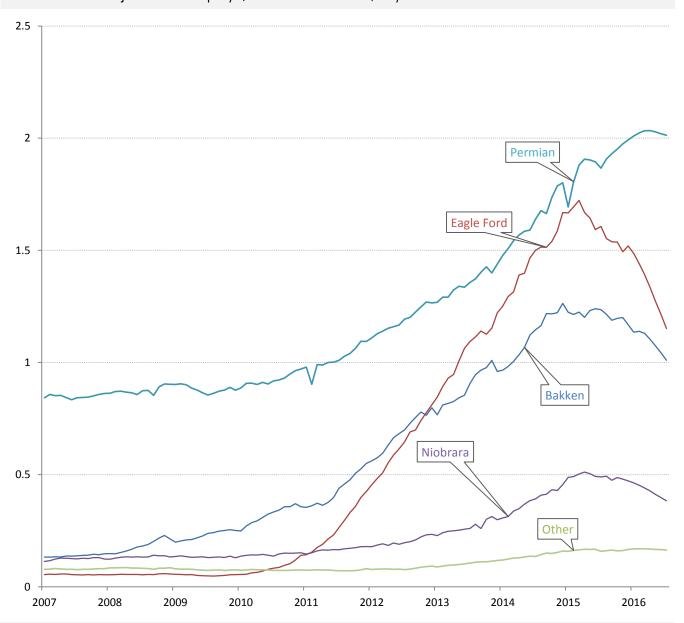


### Data Insights: Oil Monday, June 13, 2016

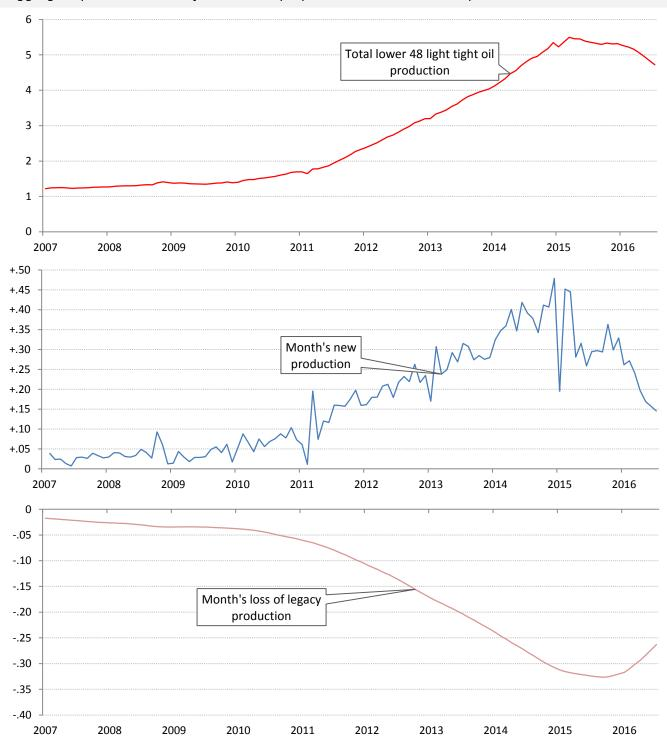
## The light tight oil revolution -- and the rollover Production in major US shale plays, millions of barrels/day



Source: DOE EIA Drilling Productivity Report, TrendMacro calculations

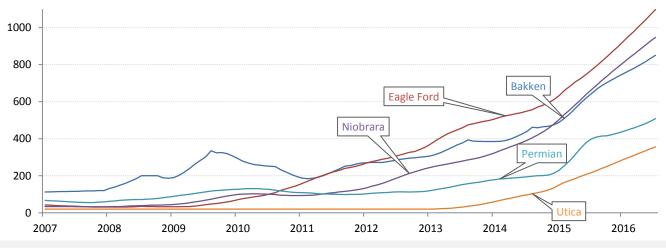
Copyright 2016 Trend Macrolytics LLC. All rights reserved. This document is not to be forwarded to individuals or organizations not authorized by Trend Macrolytics LLC to receive it. For information purposes only; not to be deemed to be recommendations for buying or selling specific securities or to constitute personalized investment advice. Derived from sources deemed to be reliable, but no warranty is made as to accuracy.

# Inside the rollover: depleting legacy, diminishing new production Aggregate production in major US shale plays, millions of barrels/day



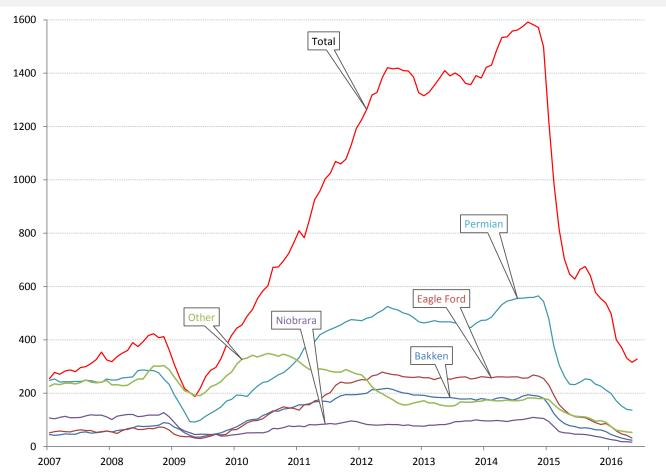
Source: DOE EIA Drilling Productivity Report, TrendMacro calculations

#### Doing a lot more... New-well oil production per rig, major US shale plays, mil barrels/day

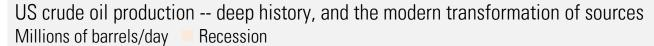


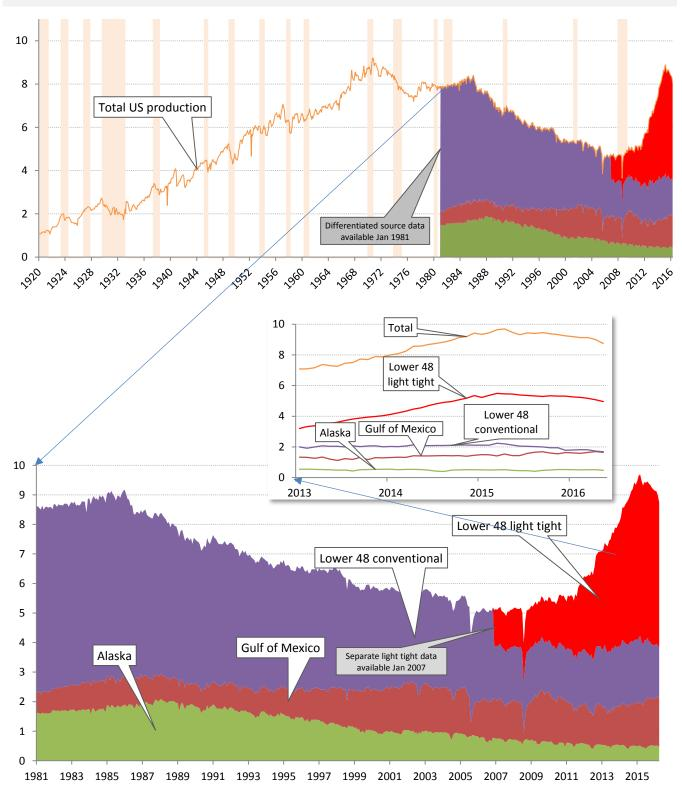
Source: DOE EIA Drilling Productivity Report, TrendMacro calculations

### ...with a lot less Rig count, total oil and major US shale plays

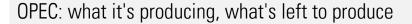


Source: DOE EIA Drilling Productivity Report, Baker Hughes, TrendMacro calculations

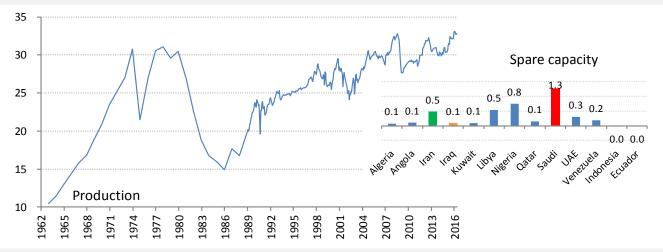




Source: DOE EIA Short Term Energy Outlook, Drilling Productivity Report, TrendMacro calculations



#### Millions of barrels/day



Source: Bloomberg News, TrendMacro calculations

