

#### **Data Insights: Jobs**

Friday, May 6, 2016

Today's jobs data: what you need to know						
Non-farm payrolls	Change Apr:	+160	Revision Mar:	-7	Revision Feb: -12	ld. III.n.
Private payrolls	Change Apr:	+171	Revision Mar:	-11	Revision Feb: -14	10 .111.6
Employment	Change Apr:	-316				a.a.,adb <sub>i</sub>
Unemployment	Change Apr:	-46				Transaction.
Long -term unemployment	Change Apr:	-231				դերա
Civilian labor force	Change Apr:	-362	4.72 million below trend		12.7% of leavers unemployed	դ.,,սՈհ <sub>լ</sub>
Unemployment rate	Apr:	4.98%	Change Apr:	-0.02%		
Underemployment rate	Apr:	9.7%	Change Apr:	-0.1%		
Participation rate	Apr:	62.8%	Change Apr:	-0.2%		
UE adjusted for participation	Apr:	9.6%	Change Apr:	+0.27%		
Average weeks unemployed	Apr:	27.7	Change Apr:	-0.7		\\\\\\\\\\\\\\\\\\\\\\\\\\\\\\\\\\\\\\
% longterm unemployed	Apr:	25.7%	Change Apr:	-1.9%		
Aggregate hours worked index	Apr:	105.5	Change Apr:	+0.4%	Revision Mar: unch	
Average hourly earnings	Apr:	+0.3%	Change Apr:	+0.1%	Revision Mar: -0.1%	$\wedge \wedge \wedge$
Aggregate weekly earnings	Apr:	128.8	Change Apr:	+0.8%	Revision Mar: unch	
Monthly job-finding probability	Apr:	32.5%	Change Apr:	+3.6%		
Monthly separation probability	Apr:	2.0%	Change Apr:	+0.1%		
% involuntary part-time	Apr:	3.9%	Change Apr:	-0.1%		
"Household" vs "Payroll" jobs	Change Apr:	unch				րեւունիու

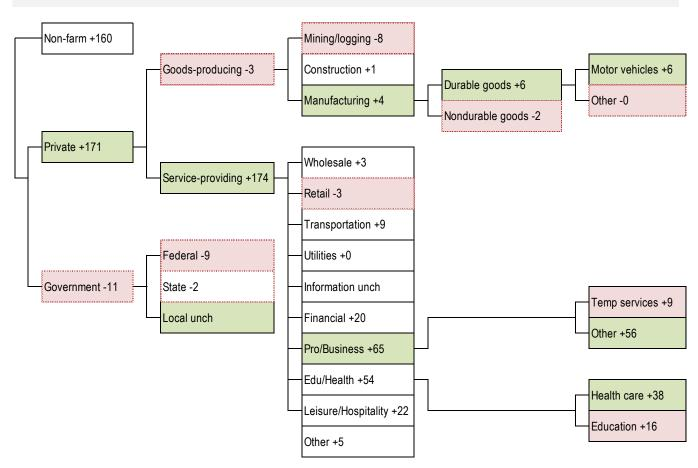
Source: Bureau of Labor Statistics, TrendMacro calculations

#### For more information contact us:

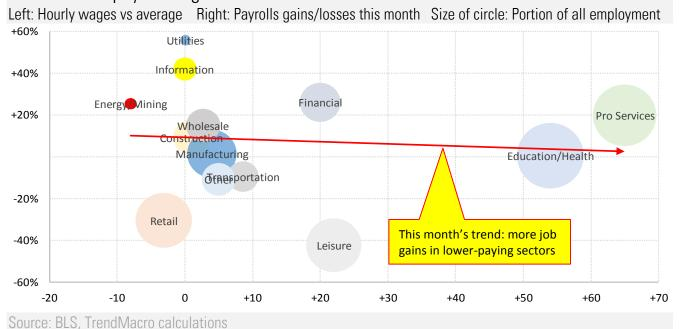
Donald Luskin: 312 273 6766 don@trendmacro.com
Thomas Demas: 704 552 3625 tdemas@trendmacro.com

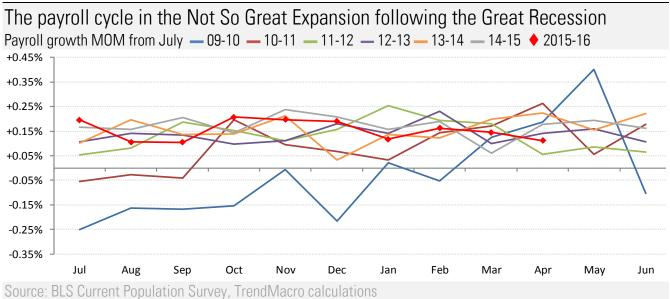
Copyright 2016 Trend Macrolytics LLC. All rights reserved. This document is not to be forwarded to individuals or organizations not authorized by Trend Macrolytics LLC to receive it. For information purposes only; not to be deemed to be recommendations for buying or selling specific securities or to constitute personalized investment advice. Derived from sources deemed to be reliable, but no warranty is made as to accuracy.

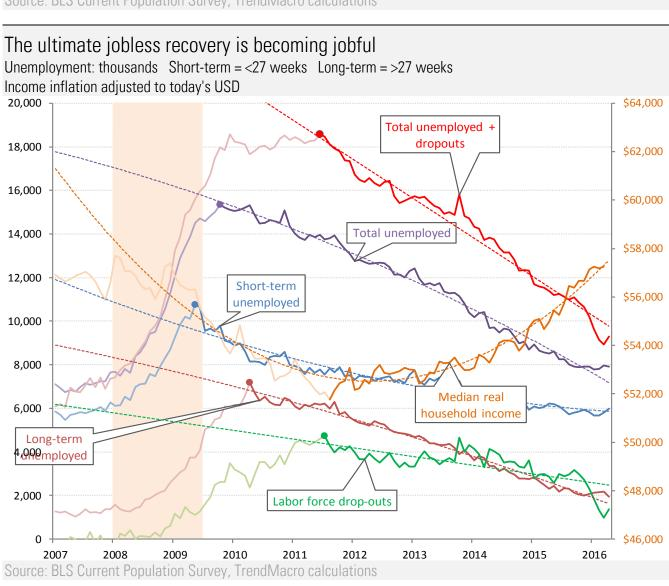




### Where is the pay coming from?

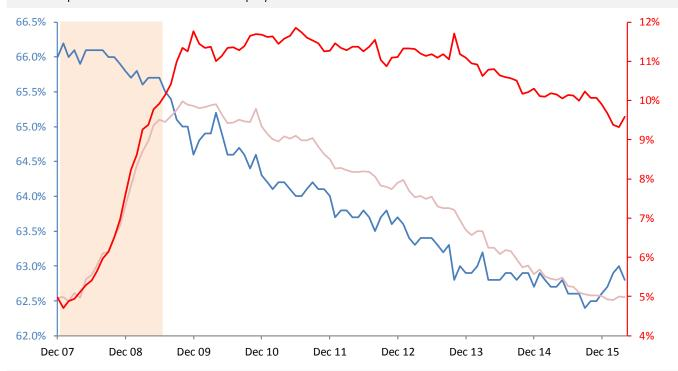






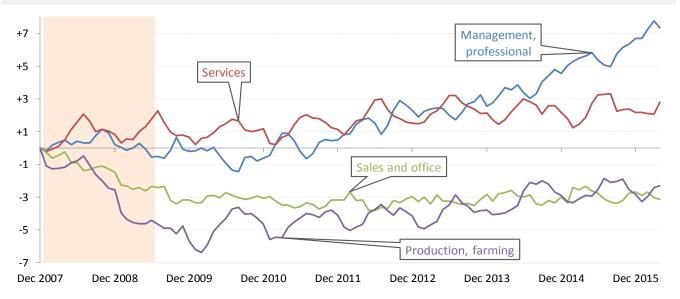
#### — Unemployment rate normalized for participation rate December 2007

— Participation rate — Headline unemployment rate — Recession

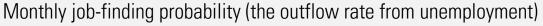


Source: BLS Current Population Survey, TrendMacro calculations

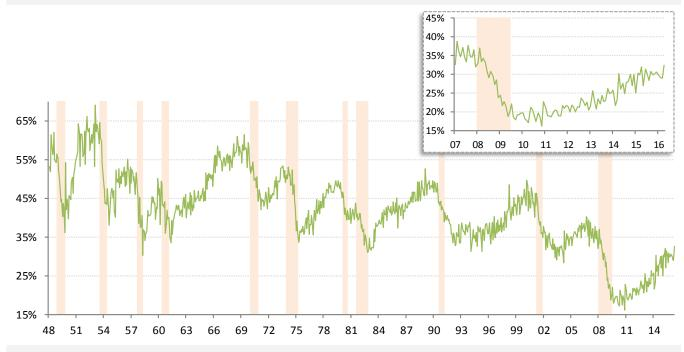
# Winner and losers in the Not So Great Expansion following the Great Recession Change in total payrolls from prior business cycle peak, millions



Source: BLS, NBER, TrendMacro calculations



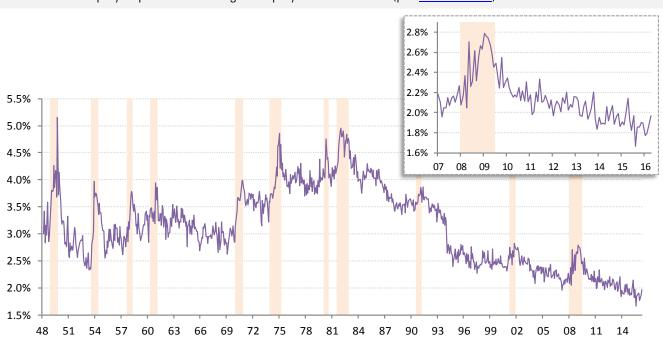
Chance of an unemployed person becoming employed in one month (per Shimer 2005) Recession



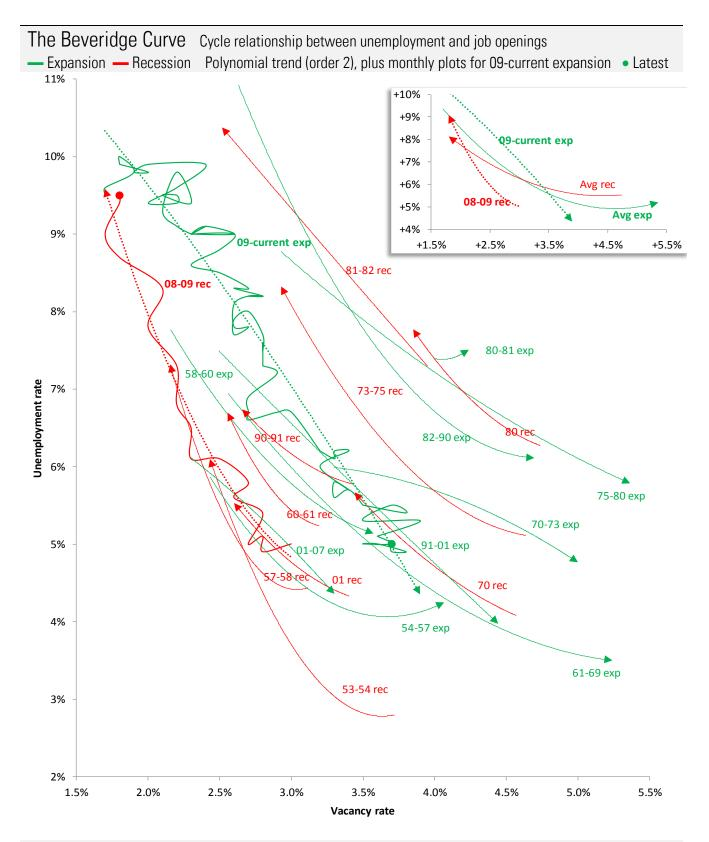
Source: BLS Current Population Survey, TrendMacro calculations

#### Monthly job-separation probability (the inflow rate to unemployment)

Chance of an employed person becoming unemployed in one month (per Shimer 2005) Recession



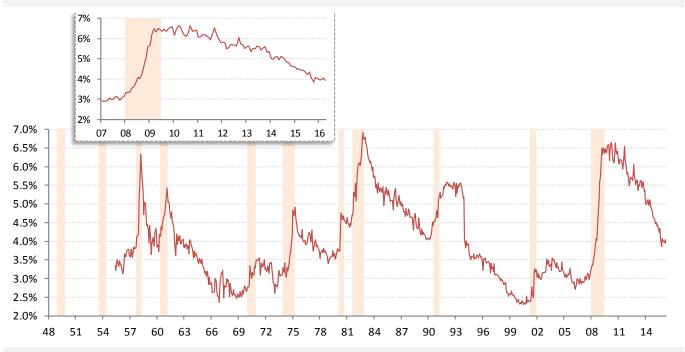
Source: BLS Current Population Survey, TrendMacro calculations



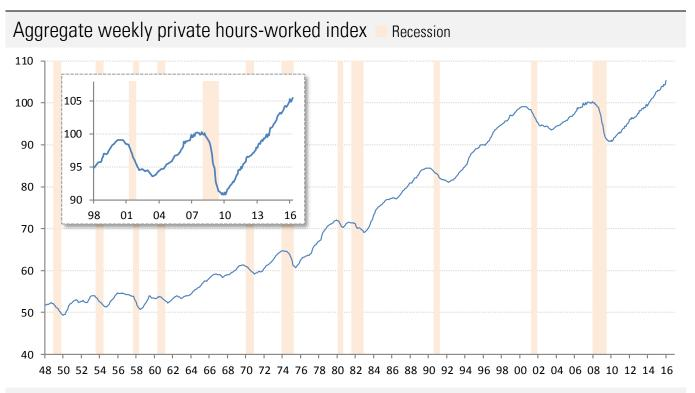
Source: BLS Current Population Survey & JOLTS. Pre-2000:Conference Board normalized per <u>Valletta (2005)</u>, TrendMacro calculations

## Involuntary part-time workers as percentage of the employed labor force

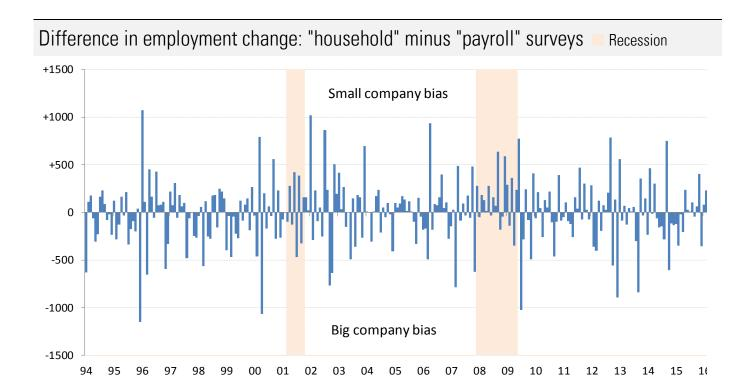
Persons available for full-time work Recession



Source: BLS Current Population Survey, TrendMacro calculations



Source: BLS Productivity and Costs (quarterly) and Current Employment Stats (recent monthly), TrendMacro calcs



Source: BLS Current Population Survey and Current Employment Statistics, TrendMacro calculations

