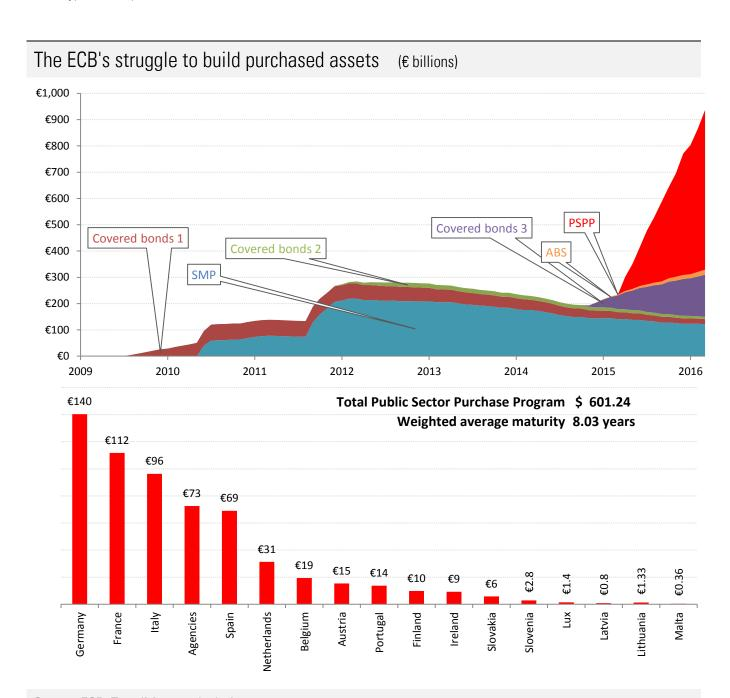


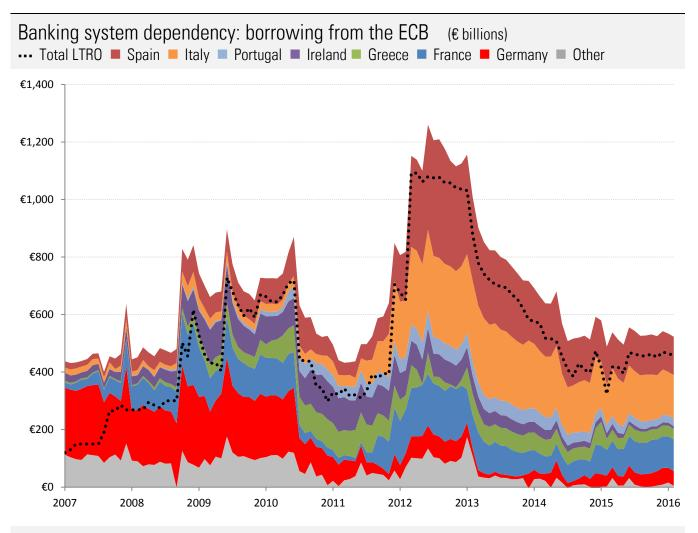
Data Insights: Euro Area Recovery Monitor

Thursday, March 10, 2016

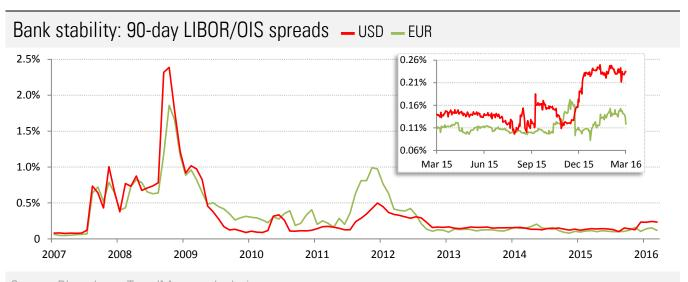


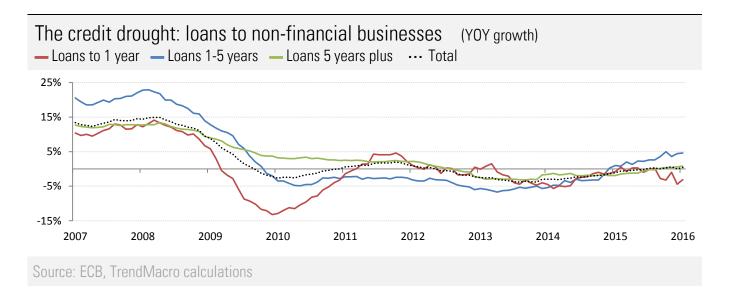
Source: ECB, TrendMacro calculations

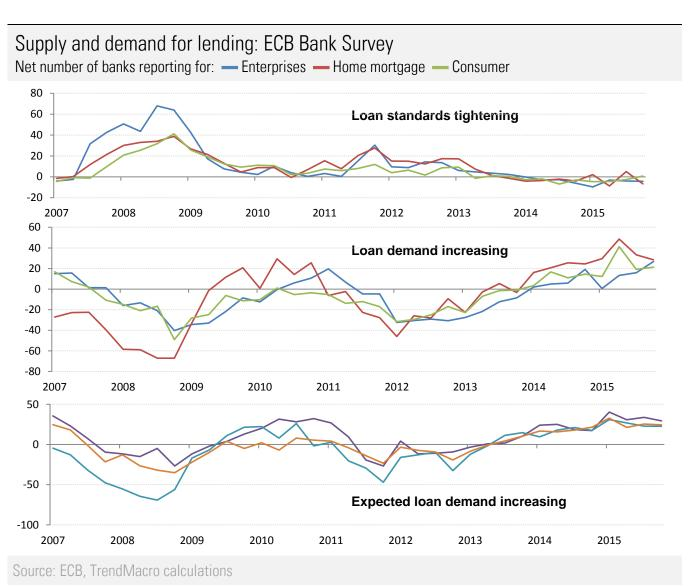
Copyright 2016 Trend Macrolytics LLC. All rights reserved. This document is not to be forwarded to individuals or organizations not authorized by Trend Macrolytics LLC to receive it. For information purposes only; not to be deemed to be recommendations for buying or selling specific securities or to constitute personalized investment advice. Derived from sources deemed to be reliable, but no warranty is made as to accuracy.

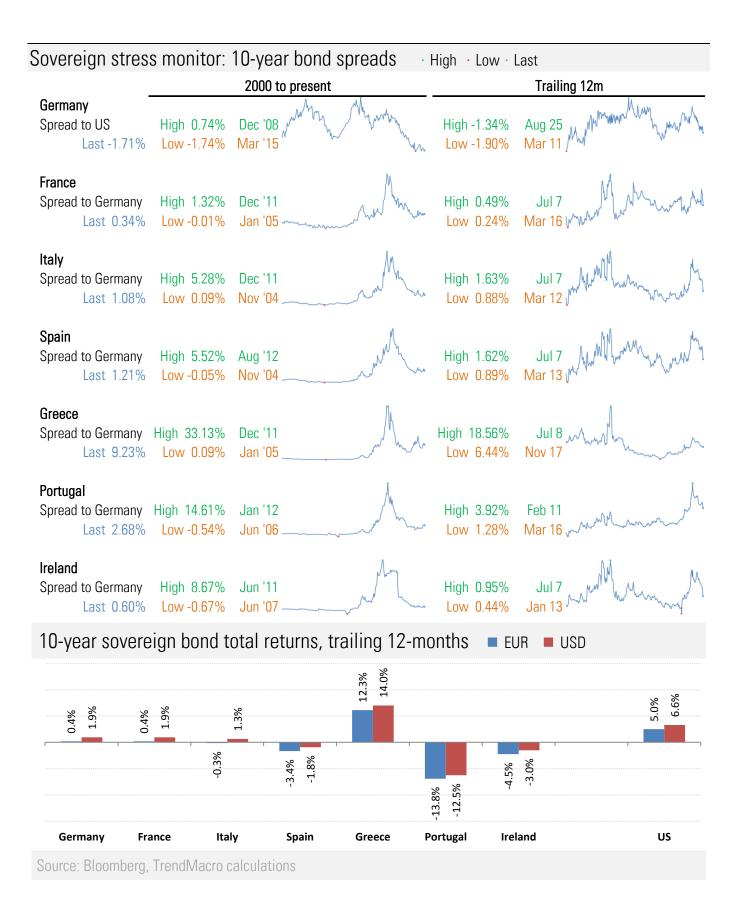


Source: ECB, National central banks, TrendMacro calculations










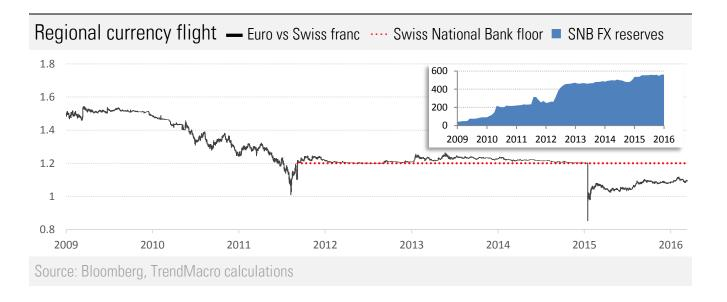
Labor market in intensive care

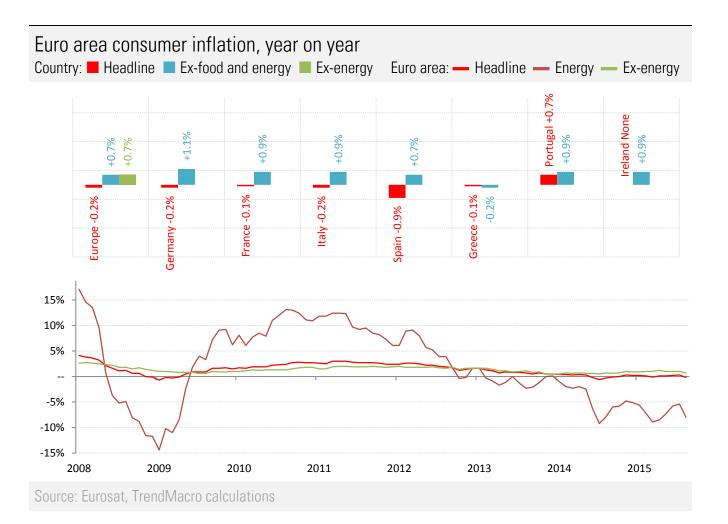
ULC: Nominal, quarterly YOY UE: · High 12m pulse: monthly ■improvement or ■worsening in rate of change



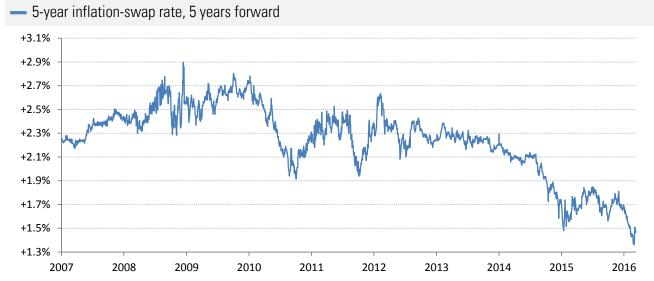
Purchasing Manager Indices							
Manufacturing	Last	Prev	13-month history	Services	Last	Prev	13-month history
Eurozone Feb	51.2	52.3		Eurozone Feb	53.3	53.6	
UK Feb	50.8	52.9		UK Feb	52.7	55.6	
Germany Feb	50.5	52.3		Germany Feb	55.3	55.0	
France Feb	50.2	50.0		France Feb	49.2	50.3	
Italy Feb	52.2	53.2		Italy Feb	51.6	53.1	
Spain Feb	54.1	55.4		Spain Feb	54.1	54.6	
Ireland Feb	52.9	54.3		Ireland Feb	62.1	64.0	
Netherlands Feb	51.7	52.4					
Austria Feb	51.9	51.2					
Greece Feb	48.4	50.0					
Czech Rep Feb	55.5	56.9	$\overline{}$				







Draghi's dashboard: swap-implied inflation expectations



Source: Bloomberg, TrendMacro calculations