

Trend Macrolytics, LLC Donald Luskin, Chief Investment Officer Thomas Demas, Managing Director Michael Warren, Energy Strategist

Data Insights: Jobs

Friday, August 7, 2015

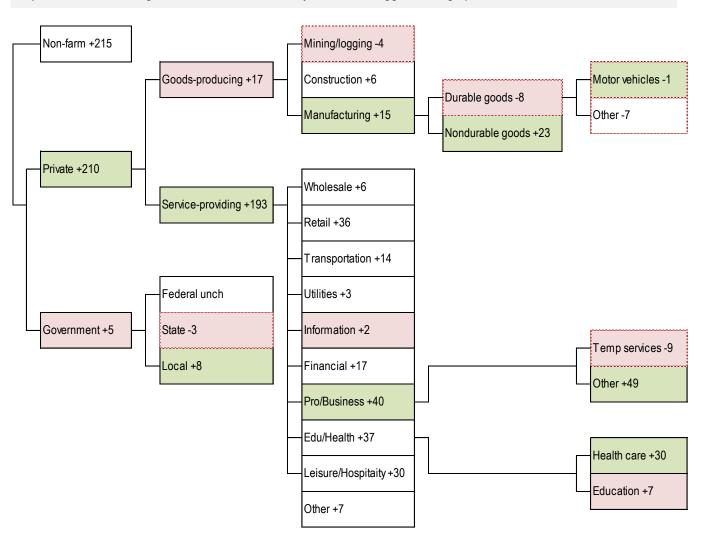
Today's jobs data: what you need to know					
Non-farm payrolls	Change Jul:	+215	Revision Jun: +8	Revision May: +6	ահետ
Private payrolls	Change Jul:	+210	Revision Jun: +4	Revision May: +2	ահետ
Employment	Change Jul:	+101			
Unemployment	Change Jul:	-33			$-10^{1} \mathrm{e}^{-1} \mathrm{e}^{-1} \mathrm{e}^{-1}$
Long -term unemployment	Change Jul:	+146			այնությո
Civilian labor force	Change Jul:	+69	4.72 million below tre	and More than all entrants employed	يوتيه أربقت
Unemployment rate	Jul:	5.26%	Change Jul: -0.02	2%	
Underemployment rate	Jul:	10.4%	Change Jul: -0.1%	6	
Participation rate	Jul:	62.6%	Change Jul: unch	1	
UE adjusted for participation	Jul:	10.1%	Change Jul: -0.02	2%	
Average weeks unemployed	Jul:	28.3	Change Jul: +0.2		
% longterm unemployed	Jul:	26.9%	Change Jul: +1.1	%	and the second s
Aggregate hours worked index	Jul:	103.9	Change Jul: +0.5	% Revision Jun: unch	•
Average hourly earnings	Jul:	+0.2%	Change Jul: +0.2	% Revision Jun: unch	\sim
Aggregate weekly earnings	Jul:	123.9	Change Jul: +0.6	% Revision Jun: -0.1	
Monthly job-finding probability	Jul:	33.4%	Change Jul: -0.8%	6	$\sim \sim \sim \sim$
Monthly separation probability	Jul:	2.0%	Change Jul: +0.2	%	\sim
% involuntary part-time	Jul:	4.2%	Change Jul: -0.1%	6	~~~~~~~~~~~~~~~~~~~~~~~~~~~~~~~~~~~~~~~
"Household" vs "Payroll" jobs	Change Jul:	+50			

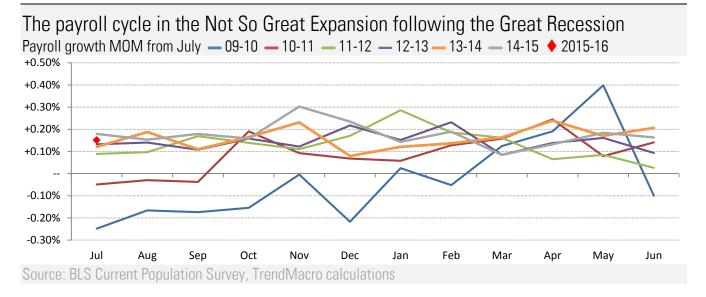
Source: Bureau of Labor Statistics, TrendMacro calculations

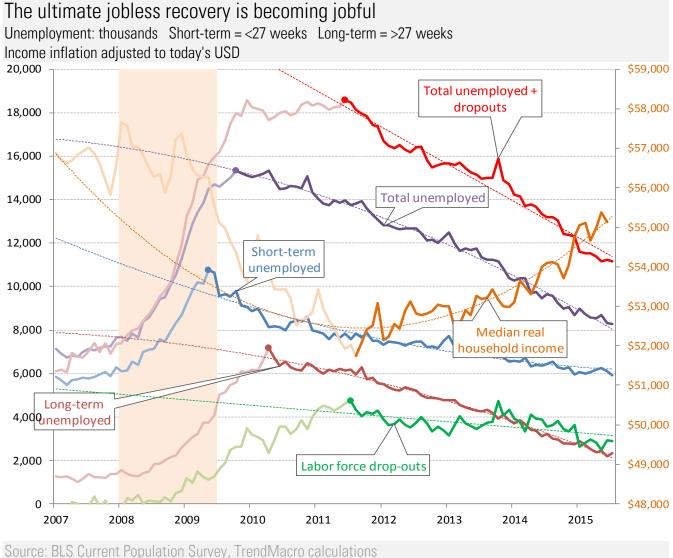
For more information contact us: Donald Luskin: 312 273 6766 <u>don@trendmacro.com</u> Thomas Demas: 704 552 3625 <u>tdemas@trendmacro.com</u>

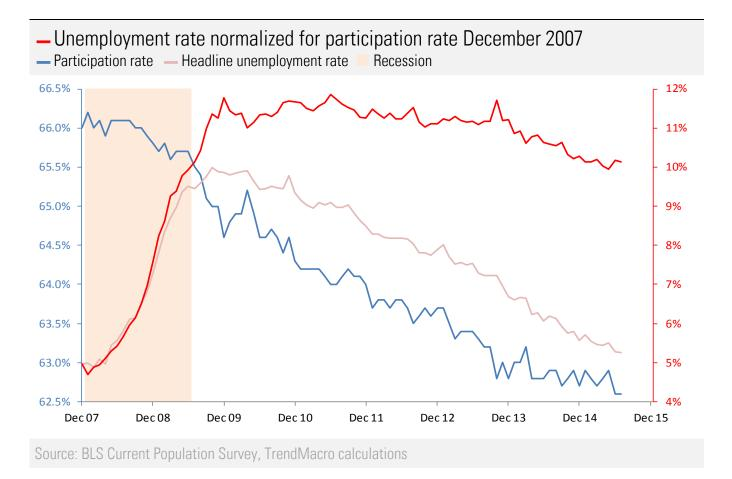
Copyright 2015 Trend Macrolytics LLC. All rights reserved. This document is not to be forwarded to individuals or organizations not authorized by Trend Macrolytics LLC to receive it. For information purposes only; not to be deemed to be recommendations for buying or selling specific securities or to constitute personalized investment advice. Derived from sources deemed to be reliable, but no warranty is made as to accuracy.

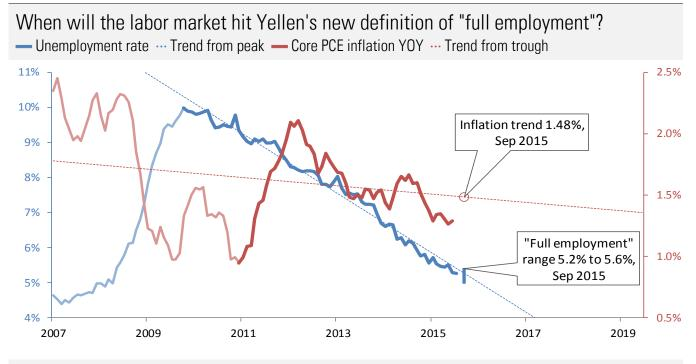
Today's payroll data: what you need to know -- where did the jobs come from? Sequential month change, thousands SA ---- Net job losses Biggest change per detail module: best worst



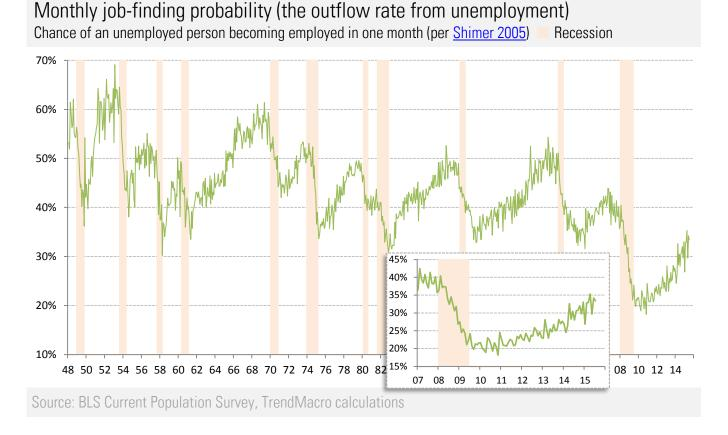


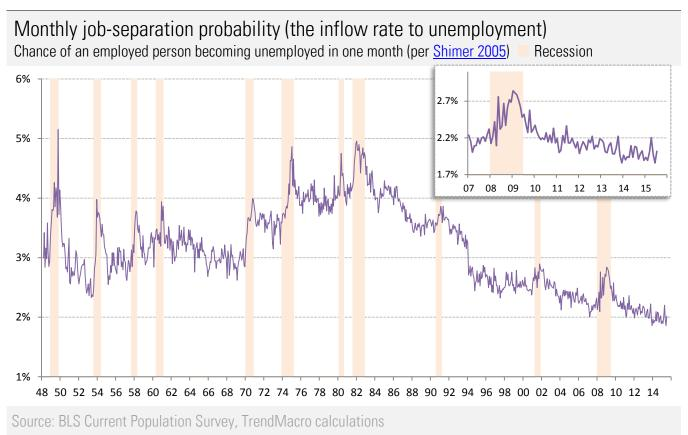


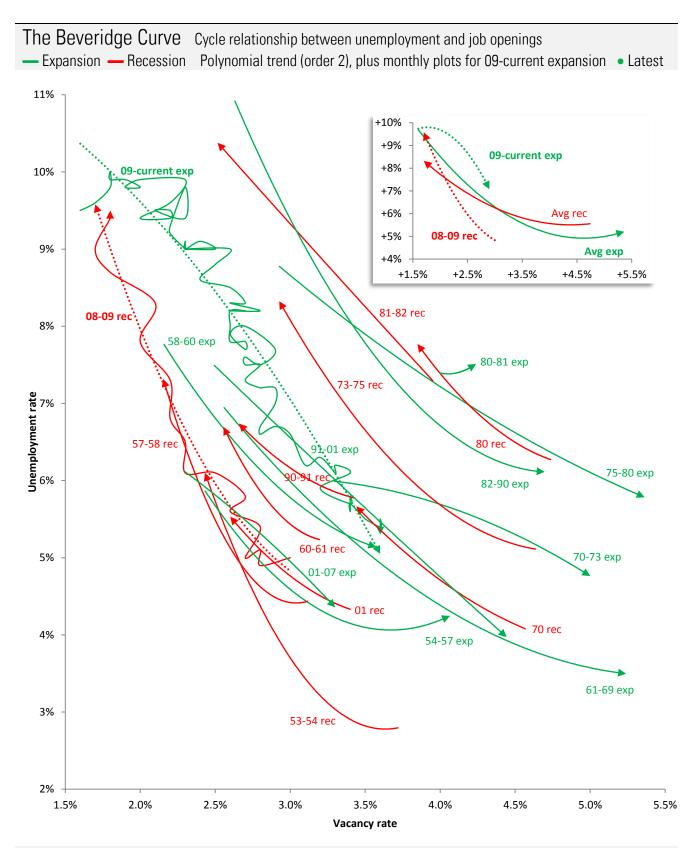




Source: BLS, BEA, TrendMacro calculations



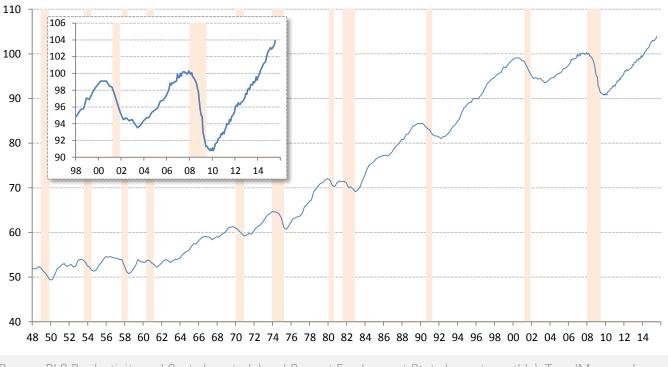




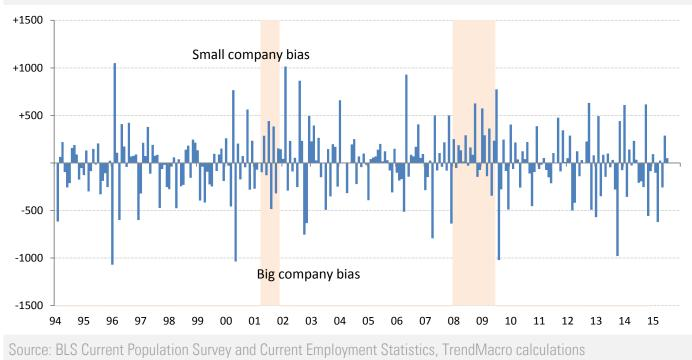
Source: BLS Current Population Survey & JOLTS. Pre-2000:Conference Board normalized per <u>Valletta (2005)</u>, TrendMacro calculations



Aggregate weekly private hours-worked index Recession



Source: BLS Productivity and Costs (quarterly) and Current Employment Stats (recent monthly), TrendMacro calcs



Difference in employment change: "household" minus "payroll" surveys Recession

