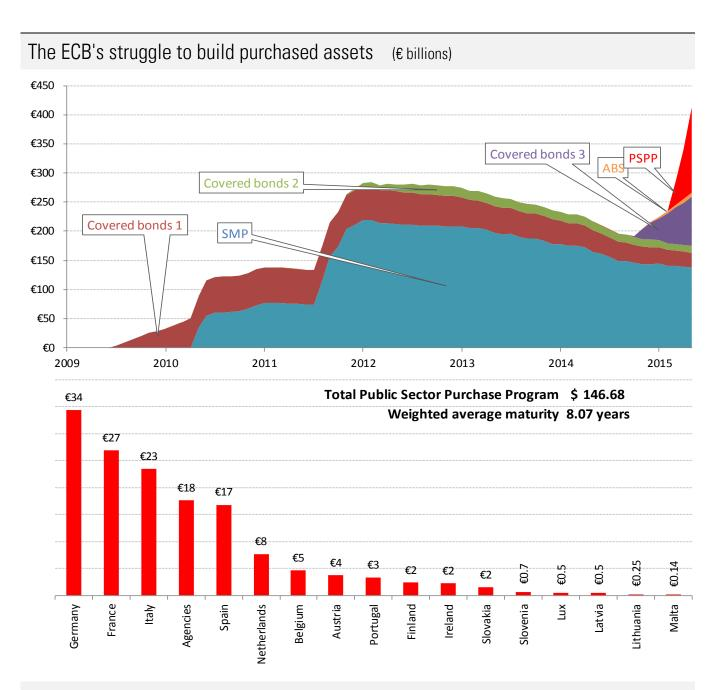


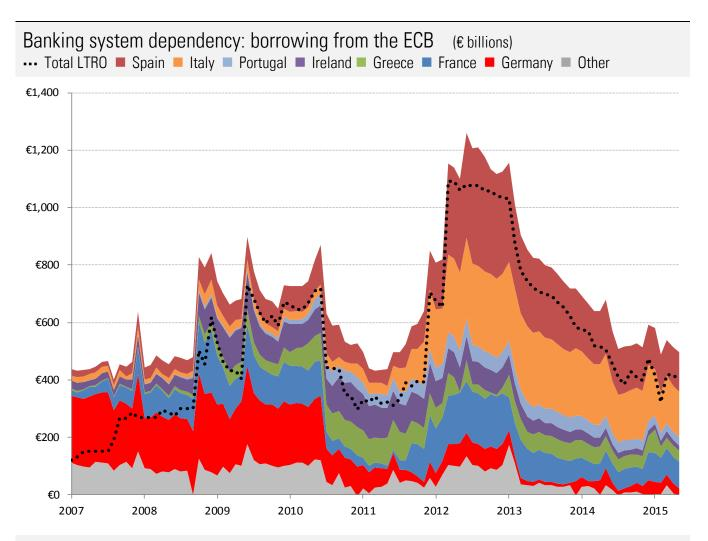
Data Insights: Euro Area Recovery Monitor

Wednesday, June 3, 2015

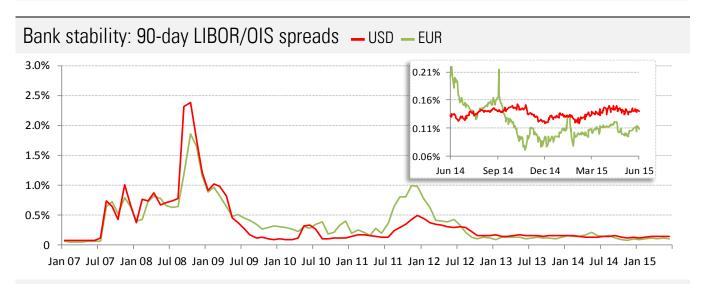


Source: ECB, TrendMacro calculations

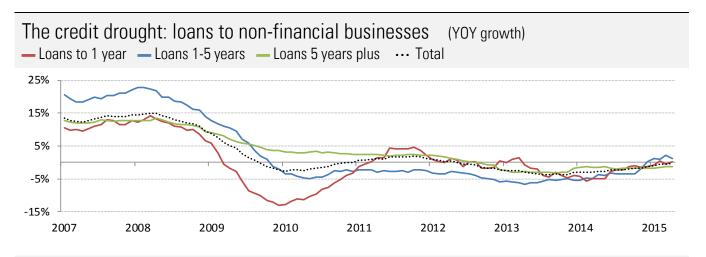
Copyright 2015 Trend Macrolytics LLC. All rights reserved. This document is not to be forwarded to individuals or organizations not authorized by Trend Macrolytics LLC to receive it. For information purposes only; not to be deemed to be recommendations for buying or selling specific securities or to constitute personalized investment advice. Derived from sources deemed to be reliable, but no warranty is made as to accuracy.



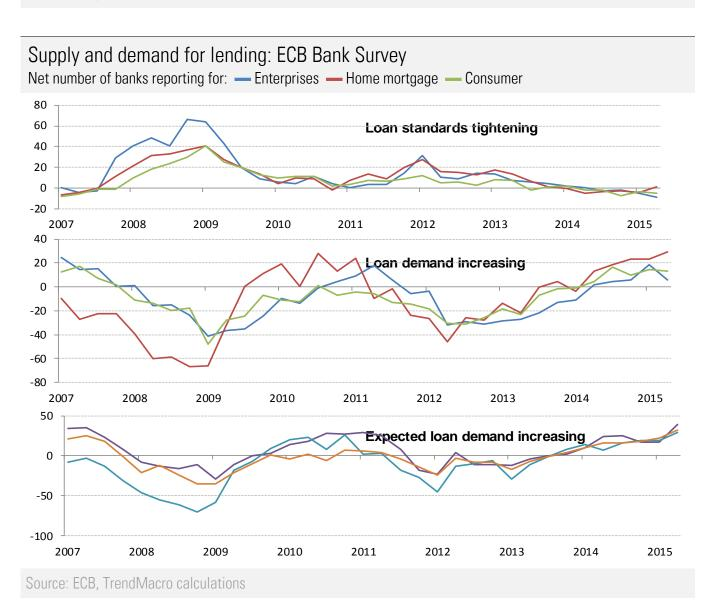
Source: ECB, National central banks, TrendMacro calculations

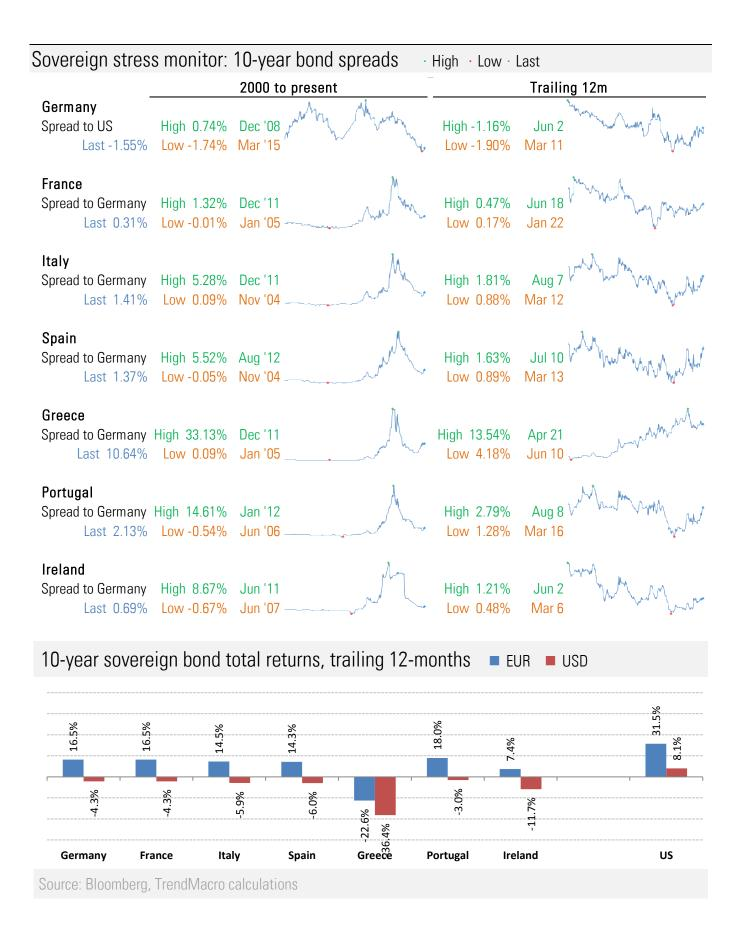


Source: Bloomberg, TrendMacro calculations



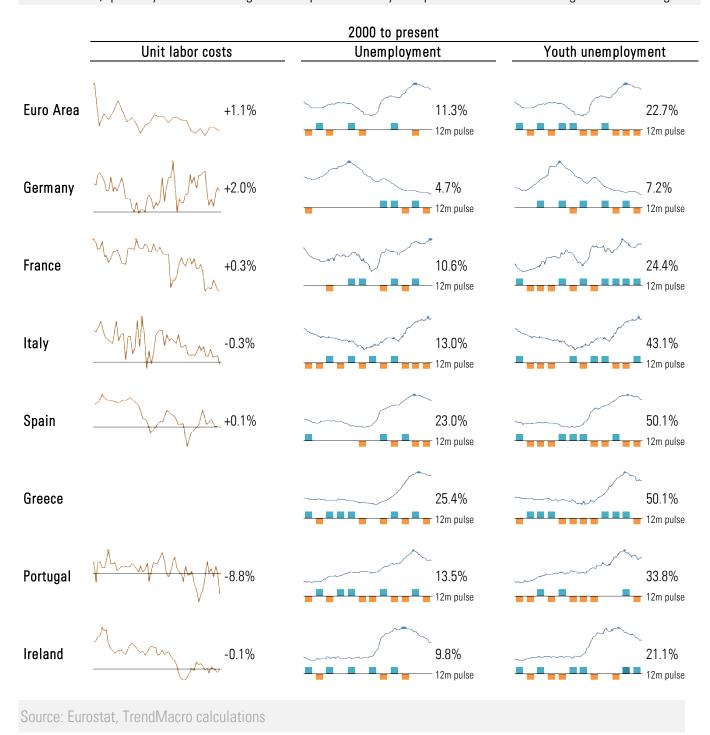
Source: ECB, TrendMacro calculations





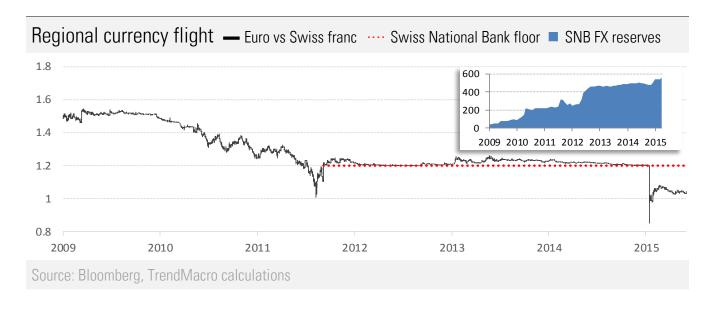
Labor market in intensive care

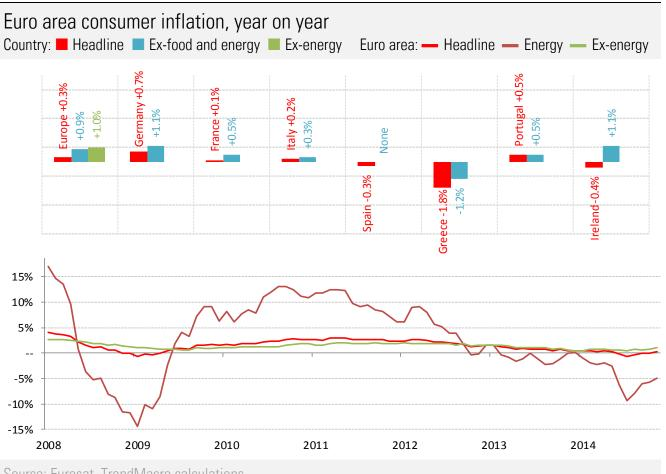
ULC: Nominal, quarterly YOY UE: - High 12m pulse: monthly ■improvement or ■worsening in rate of change



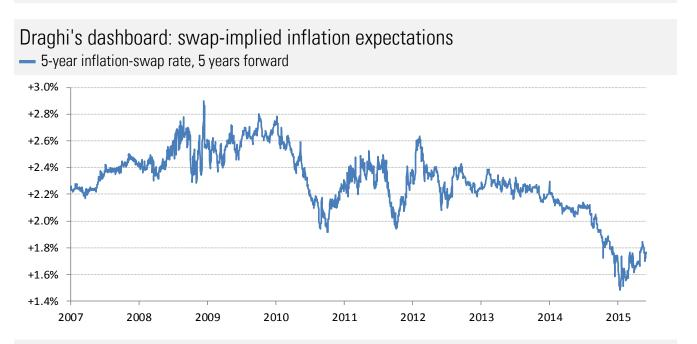
Purchasing Manager Indices							
Manufacturing	Last	Prev	13-month history	Services	Last	Prev	13-month history
Eurozone May	52.2	52.0		Eurozone May	53.8	54.1	
UK May	52.0	51.8		UK May	56.5	59.5	
Germany May	51.1	52.1		Germany May	53.0	54.0	
France May	49.4	48.0		France May	52.8	51.4	
Italy May	54.8	53.8		Italy May	53.9	52.8	
Spain May	55.8	54.2		Spain May	58.4	60.3	
Ireland May	57.1	55.8		Ireland Apr	60.6	60.9	\\\\\\\\\\\\\\\\\\\\\\\\\\\\\\\\\\\\\\
Netherlands May	55.5	54.0	\\\\\\\\\\\\\\\\\\\\\\\\\\\\\\\\\\\\\\				
Austria May	50.3	50.1					
Greece May	48.0	46.5					
Czech Rep May	55.5	54.7					

Source: Markit, TrendMacro calculations





Source: Eurosat, TrendMacro calculations



Source: Bloomberg, TrendMacro calculations