

Trend Macrolytics, LLC Donald Luskin, Chief Investment Officer Thomas Demas, Managing Director Michael Warren, Energy Strategist

Data Insights: Jobs

Friday, May 8, 2015

Today's jobs data: what you need to know					
Non-farm payrolls	Change Apr:	+223	Revision Mar: -41	Revision Feb: +2	and to a
Private payrolls	Change Apr:	+213	Revision Mar: -35	Revision Feb: -3	and to a
Employment	Change Apr:	+192			
Unemployment	Change Apr:	-26			at a faire a
Long -term unemployment	Change Apr:	-148			dan fer i
Civilian labor force	Change Apr:	+166	4.72 million below trend	More than all entrants employed	ي المعدية الم
Unemployment rate	Apr:	5.44%	Change Apr: -0.02%		~~~~
Underemployment rate	Apr:	10.8%	Change Apr: -0.1%		~
Participation rate	Apr:	62.8%	Change Apr: +0.1%		
UE adjusted for participation	Apr:	11.6%	Change Apr: -0.16%		
Average weeks unemployed	Apr:	30.8	Change Apr: +0.1		
% longterm unemployed	Apr:	29.0%	Change Apr: -0.8%		~~~
Aggregate hours worked index	Apr:	103.0	Change Apr: +0.2%	Revision Mar: -0	-
Average hourly earnings	Apr:	+0.1%	Change Apr: -0.1%	Revision Mar: -0.1%	\sim
Aggregate weekly earnings	Apr:	122.3	Change Apr: +0.3%	Revision Mar: -0.2	
Monthly job-finding probability	Apr:	35.3%	Change Apr: +2.4%		~~~~
Monthly separation probability	Apr:	2.2%	Change Apr: +0.2%		\sim
% involuntary part-time	Apr:	4.4%	Change Apr: -0.1%		~
"Household" vs "Payroll" jobs	Change Apr:	-12			•-••• ¹ 1-*•1-

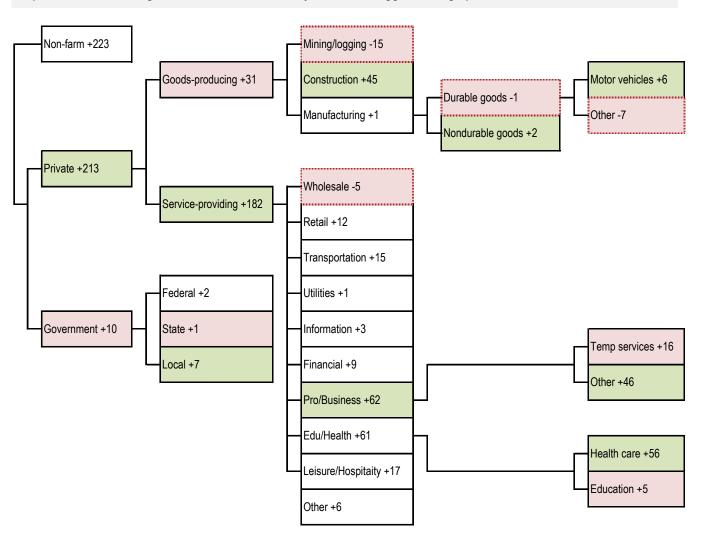
Source: Bureau of Labor Statistics, TrendMacro calculations

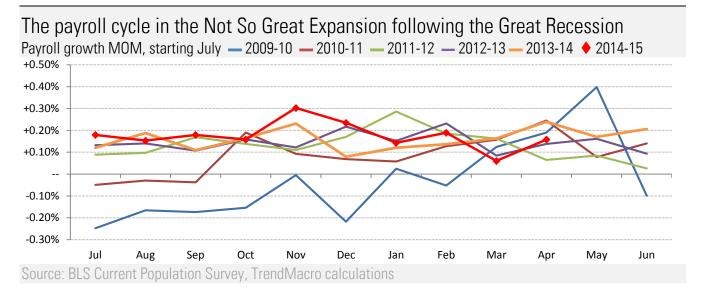
For more information contact us:

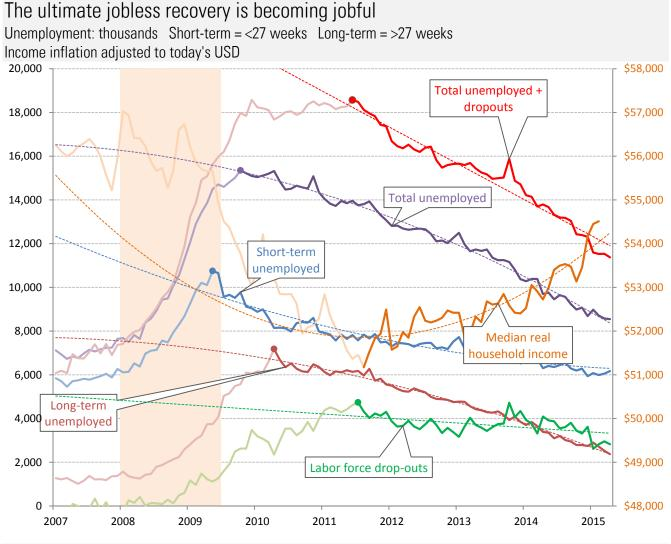
Donald Luskin: 312 273 6766 <u>don@trendmacro.com</u> Thomas Demas: 704 552 3625 <u>tdemas@trendmacro.com</u>

Copyright 2015 Trend Macrolytics LLC. All rights reserved. This document is not to be forwarded to individuals or organizations not authorized by Trend Macrolytics LLC to receive it. For information purposes only; not to be deemed to be recommendations for buying or selling specific securities or to constitute personalized investment advice. Derived from sources deemed to be reliable, but no warranty is made as to accuracy.

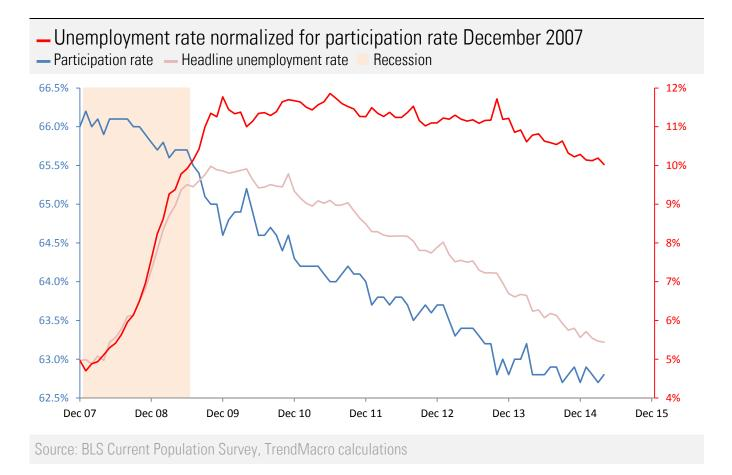
Today's payroll data: what you need to know -- where did the jobs come from? Sequential month change, thousands SA ---- Net job losses Biggest change per detail module: best worst

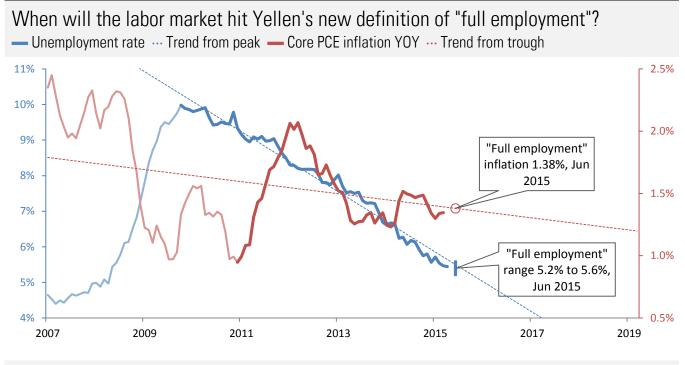




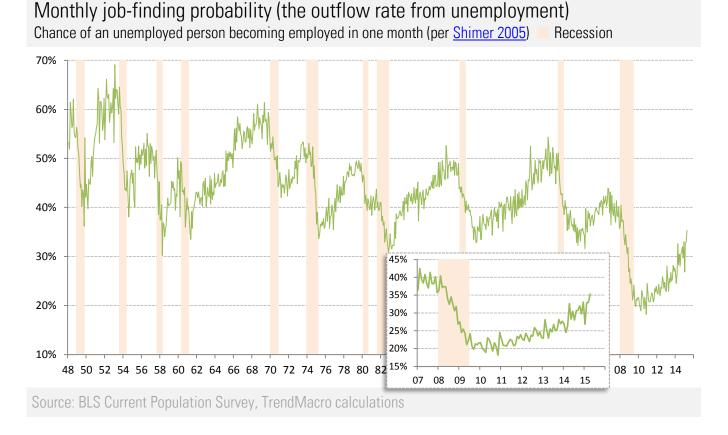


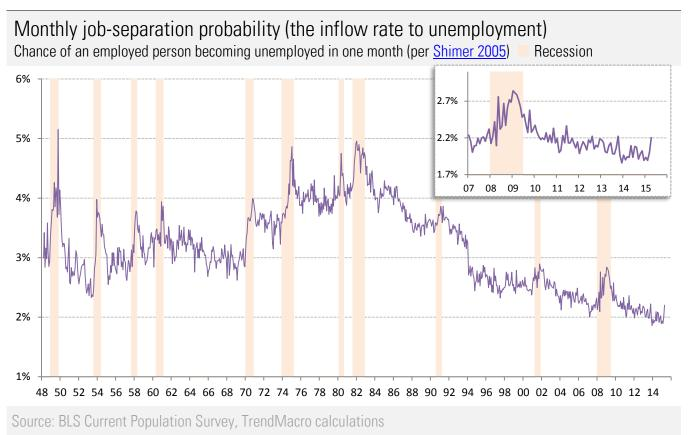
Source: BLS Current Population Survey, TrendMacro calculations

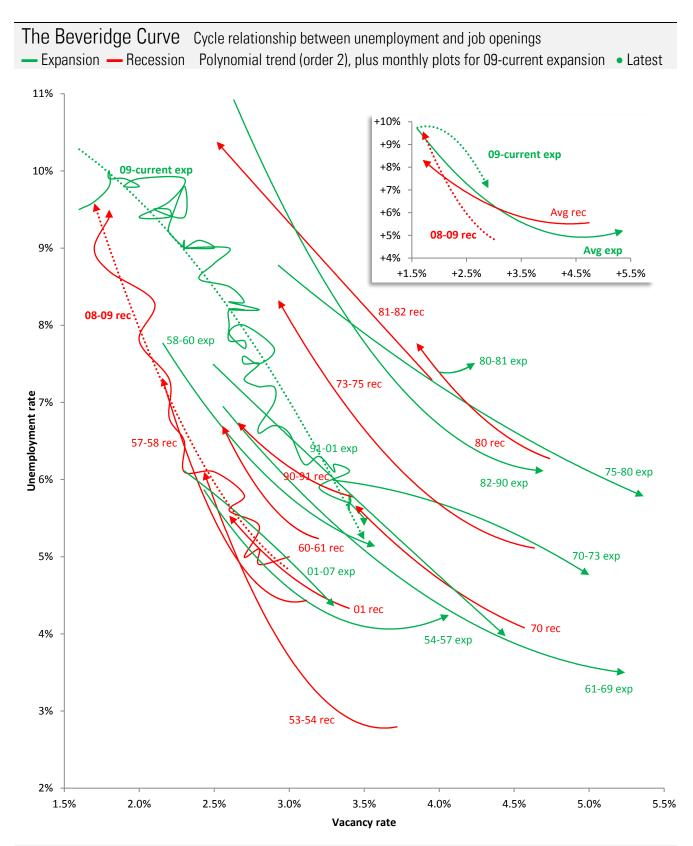




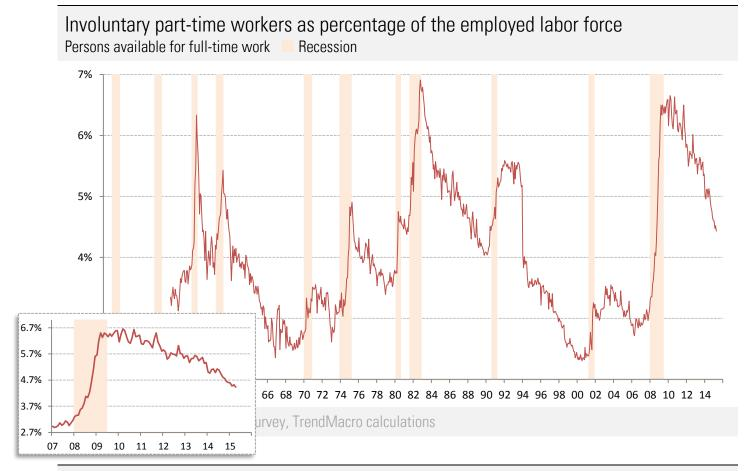
Source: BLS, BEA, TrendMacro calculations



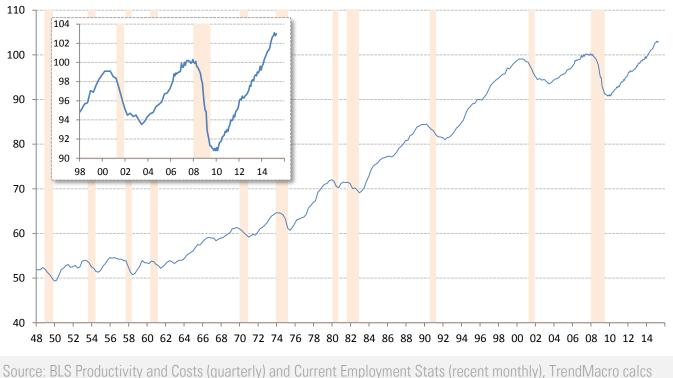




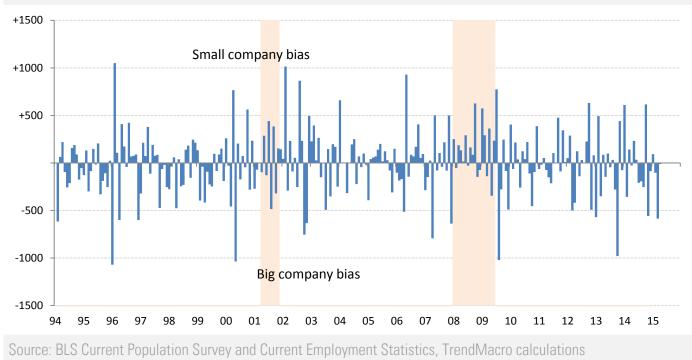
Source: BLS Current Population Survey & JOLTS. Pre-2000:Conference Board normalized per Valletta (2005), TrendMacro calculations



Aggregate weekly private hours-worked index Recession



rce: BLS Productivity and Costs (quartery) and Current Employment Stats (recent monthly), Trendiviacio



Difference in employment change: "household" minus "payroll" surveys Recession

