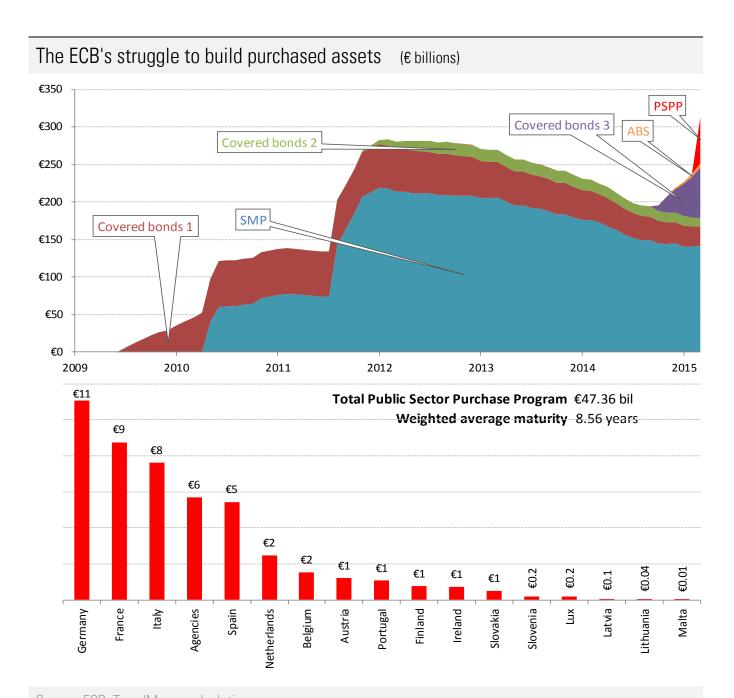


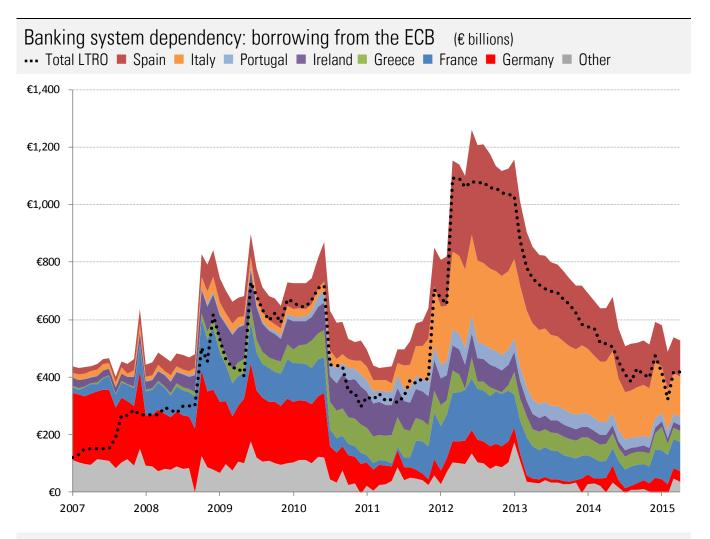
Data Insights: Euro Area Recovery Monitor

Wednesday, April 15, 2015

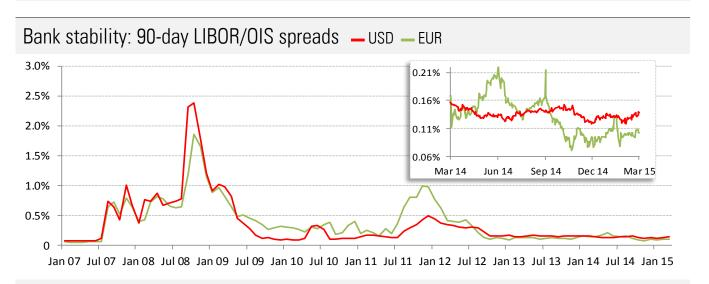


Source: ECB, TrendMacro calculations

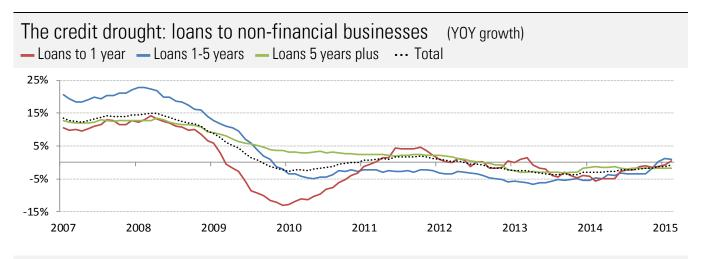
Copyright 2015 Trend Macrolytics LLC. All rights reserved. This document is not to be forwarded to individuals or organizations not authorized by Trend Macrolytics LLC to receive it. For information purposes only; not to be deemed to be recommendations for buying or selling specific securities or to constitute personalized investment advice. Derived from sources deemed to be reliable, but no warranty is made as to accuracy.



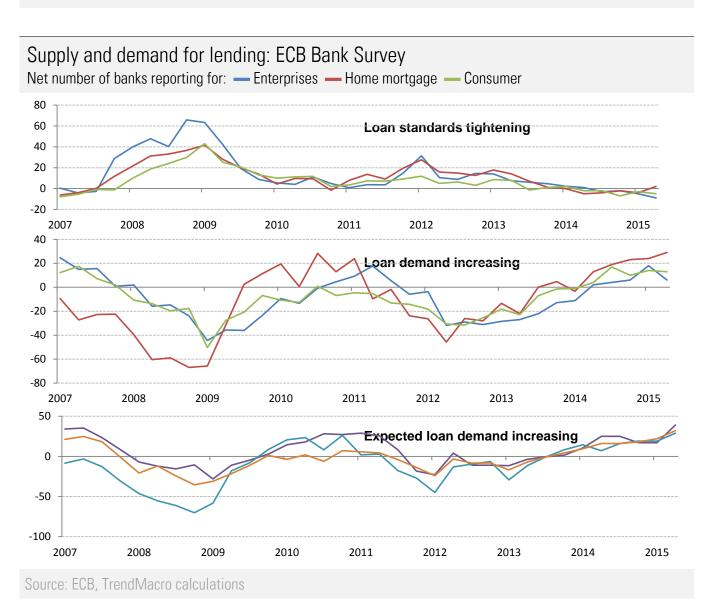
Source: ECB, National central banks, TrendMacro calculations

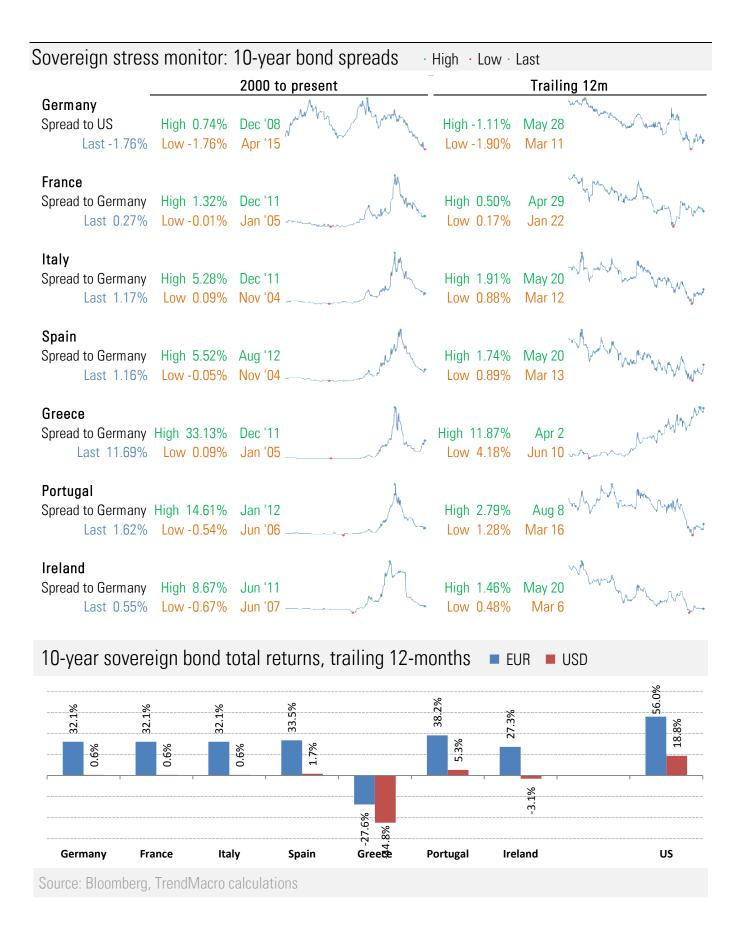


Source: Bloomberg, TrendMacro calculations



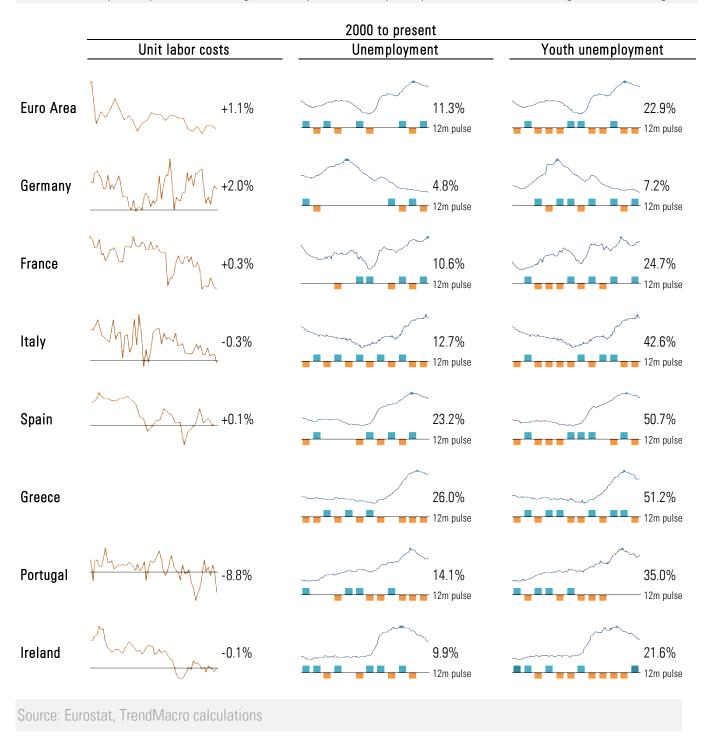
Source: ECB, TrendMacro calculations





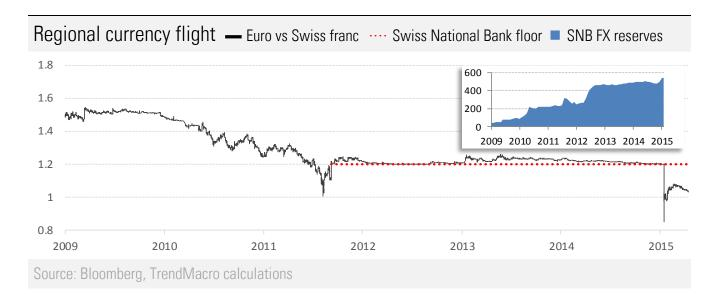
Labor market in intensive care

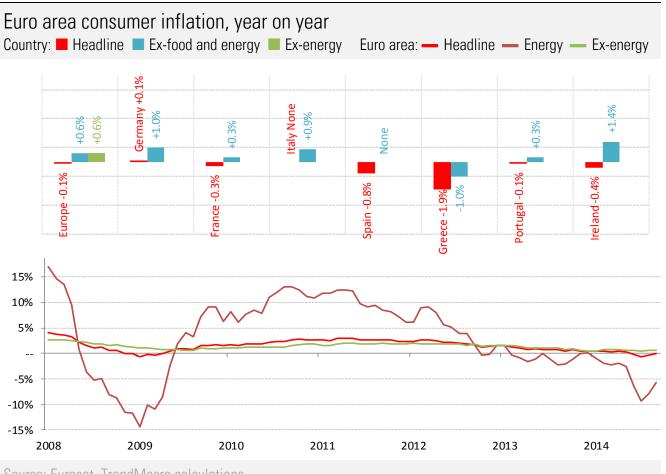
ULC: Nominal, quarterly YOY UE: · High 12m pulse: monthly ■improvement or ■worsening in rate of change



Purchasing Manager Indices							
Manufacturing	Last	Prev	13-month history	Services	Last	Prev	13-month history
Eurozone Mar	52.2	51.0		Eurozone Mar	54.2	53.7	
UK Mar	54.4	54.0		UK Mar	58.9	56.7	
Germany Mar	52.8	51.1		Germany Mar	55.4	54.7	
France Mar	48.8	47.6		France Mar	52.4	53.4	
Italy Mar	53.3	51.9		Italy Mar	51.1	51.6	
Spain Mar	54.3	54.2		Spain Mar	57.3	56.2	
Ireland Mar	56.8	57.5		Ireland Mar	60.9	61.4	
Netherlands Mar	52.5	52.2					
Austria Mar	47.7	48.7					
Greece Mar	48.9	48.4					
Czech Rep Mar	56.1	55.6					

Source: Markit, TrendMacro calculations





Source: Eurosat, TrendMacro calculations

