

Data Insights: Jobs

Friday, April 3, 2015

Today's jobs data: what you need to know

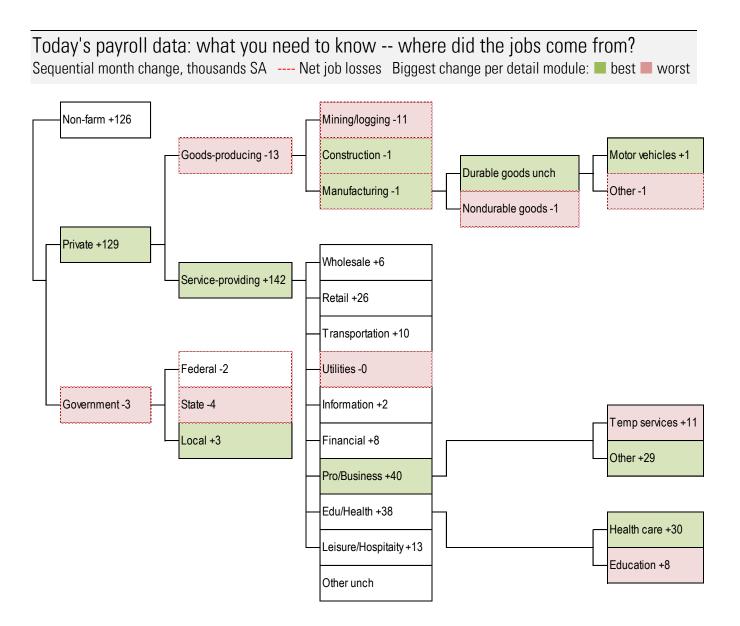
			_				
Non-farm payrolls	Change Mar:	+126	Revision Feb:	-31	Revision Jan:	-38	hhada
Private payrolls	Change Mar:	+129	Revision Feb:	-24	Revision Jan:	-35	hmadh.
Employment	Change Mar:	+34					والماسان
Unemployment	Change Mar:	-130					Lagrange
Long -term unemployment	Change Mar:	-194					n'apple.
Civilian labor force	Change Mar:	-96	4.72 million below trend		More than all leavers unemployed		1
Unemployment rate	Mar:	5.47%	Change Mar:	-0.08%			
Underemployment rate	Mar:	10.9%	Change Mar:	-0.1%			
Participation rate	Mar:	62.7%	Change Mar:	-0.1%			-/\/\
UE adjusted for participation	Mar:	11.8%	Change Mar:	+0.07%			
Average weeks unemployed	Mar:	30.7	Change Mar:	-1.0			
% longterm unemployed	Mar:	29.8%	Change Mar:	-1.3%			
Aggregate hours worked index	Mar:	102.9	Change Mar:	-0.2%	Revision Feb:	+0	
Average hourly earnings	Mar:	+0.3%	Change Mar:	+0.2%	Revision Feb:	-0.1%	$\sim\sim$
Aggregate weekly earnings	Mar:	122.1	Change Mar:	+0.2%	Revision Feb:	unch	•
Monthly job-finding probability	Mar:	32.9%	Change Mar:	+0.1%			
Monthly separation probability	Mar:	2.0%	Change Mar:	+0.1%			M
% involuntary part-time	Mar:	4.5%	Change Mar:	+0.0%			
"Household" vs "Payroll" jobs	Change Mar:	-628					وحواست
			•		•		

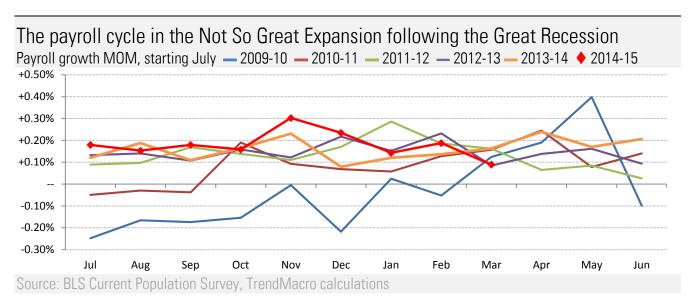
Source: Bureau of Labor Statistics, TrendMacro calculations

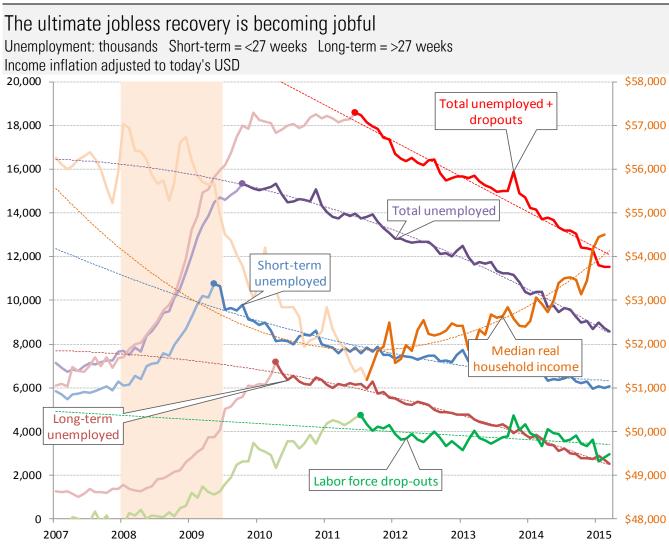
For more information contact us:

Donald Luskin: 312 273 6766 don@trendmacro.com
Thomas Demas: 704 552 3625 tdemas@trendmacro.com

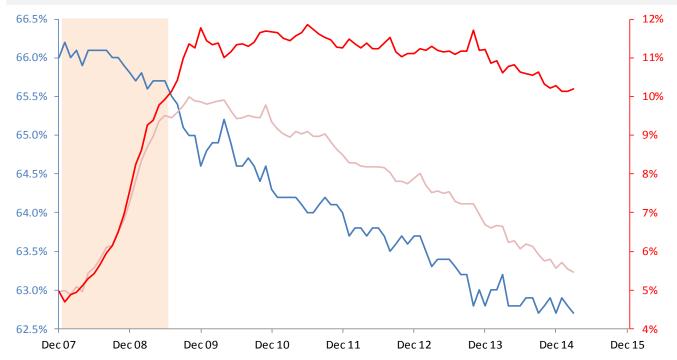
Copyright 2015 Trend Macrolytics LLC. All rights reserved. This document is not to be forwarded to individuals or organizations not authorized by Trend Macrolytics LLC to receive it. For information purposes only; not to be deemed to be recommendations for buying or selling specific securities or to constitute personalized investment advice. Derived from sources deemed to be reliable, but no warranty is made as to accuracy.



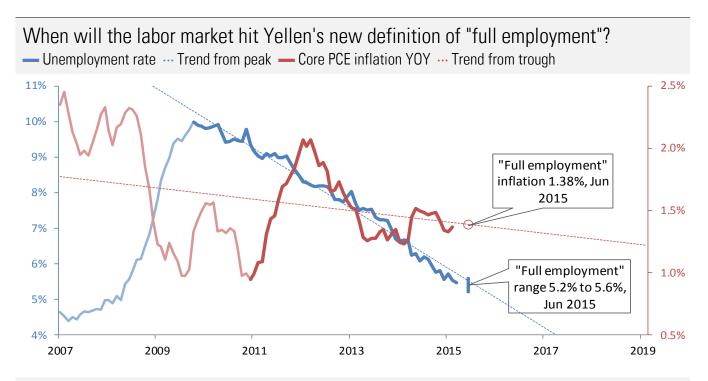




Unemployment rate normalized for participation rate December 2007 Participation rate — Headline unemployment rate — Recession



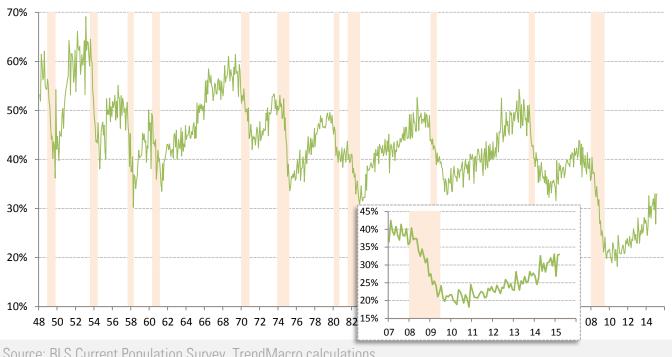
Source: BLS Current Population Survey, TrendMacro calculations



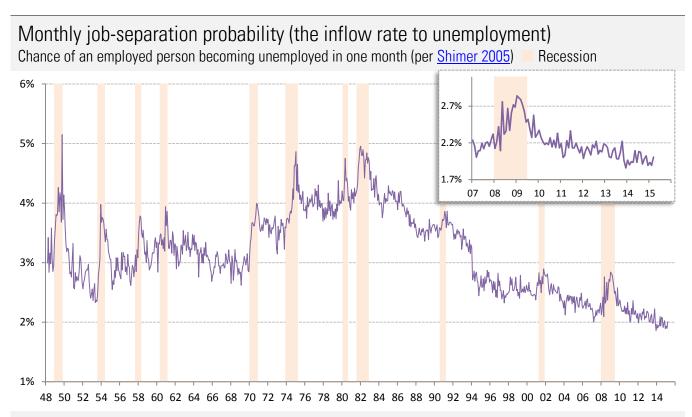
Source: BLS, BEA, TrendMacro calculations

Monthly job-finding probability (the outflow rate from unemployment)

Chance of an unemployed person becoming employed in one month (per Shimer 2005) Recession



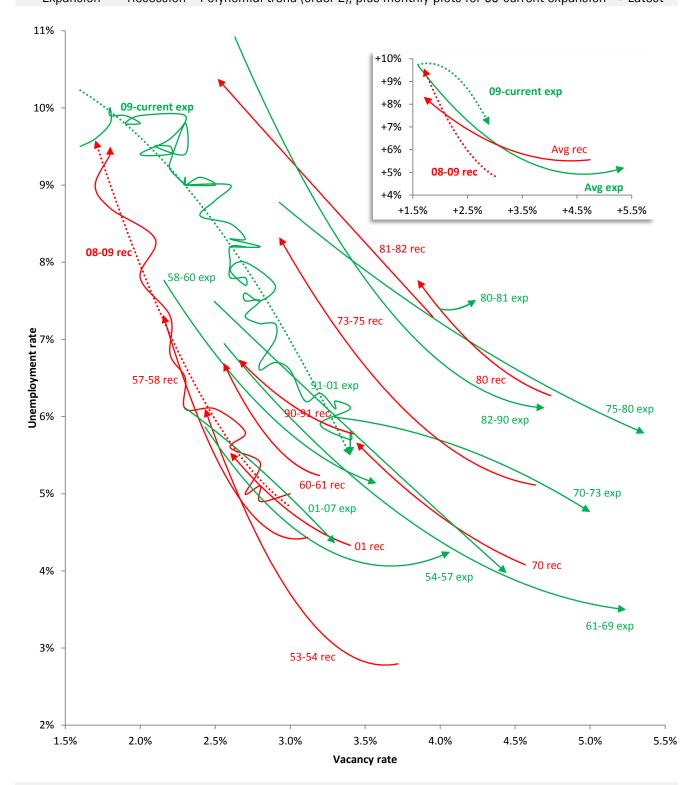
Source: BLS Current Population Survey, TrendMacro calculations



Source: BLS Current Population Survey, TrendMacro calculations

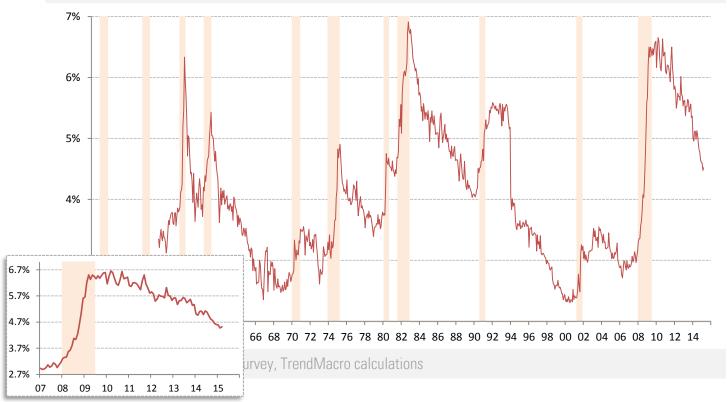
The Beveridge Curve Cycle relationship between unemployment and job openings

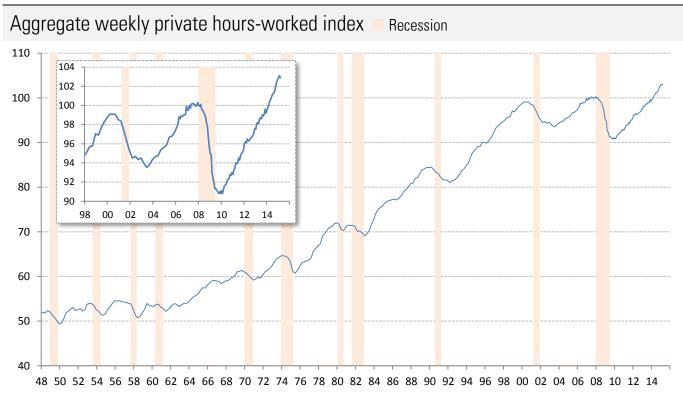
— Expansion — Recession Polynomial trend (order 2), plus monthly plots for 09-current expansion • Latest



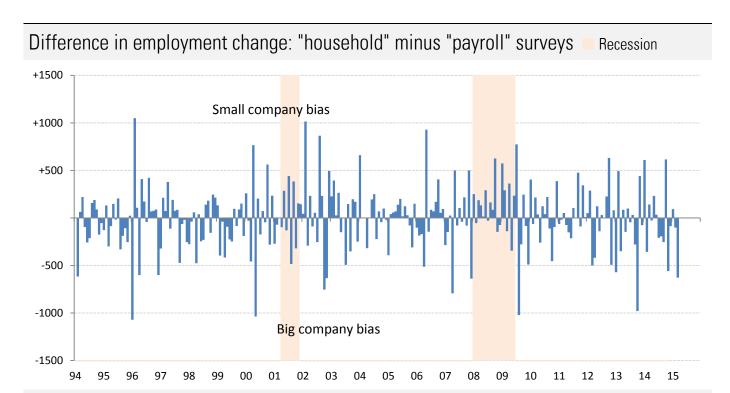
Source: BLS Current Population Survey & JOLTS. Pre-2000: Conference Board normalized per <u>Valletta (2005)</u>, TrendMacro calculations



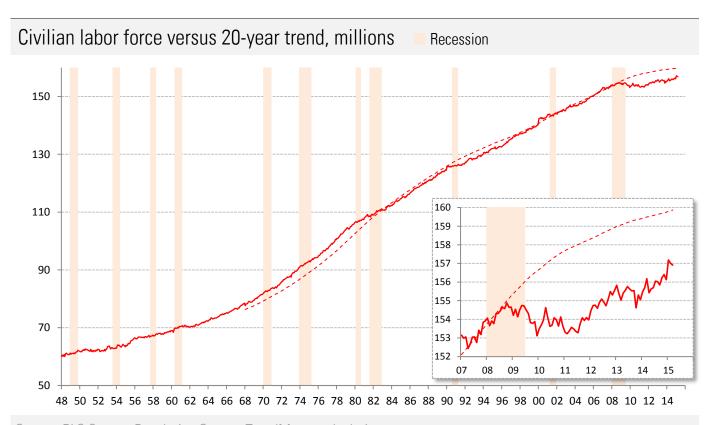




Source: BLS Productivity and Costs (quarterly) and Current Employment Stats (recent monthly), TrendMacro calcs



Source: BLS Current Population Survey and Current Employment Statistics, TrendMacro calculations



Source: BLS Current Population Survey, TrendMacro calculations