

Data Insights: Jobs

Friday, March 6, 2015

Today's jobs data: what you need to know

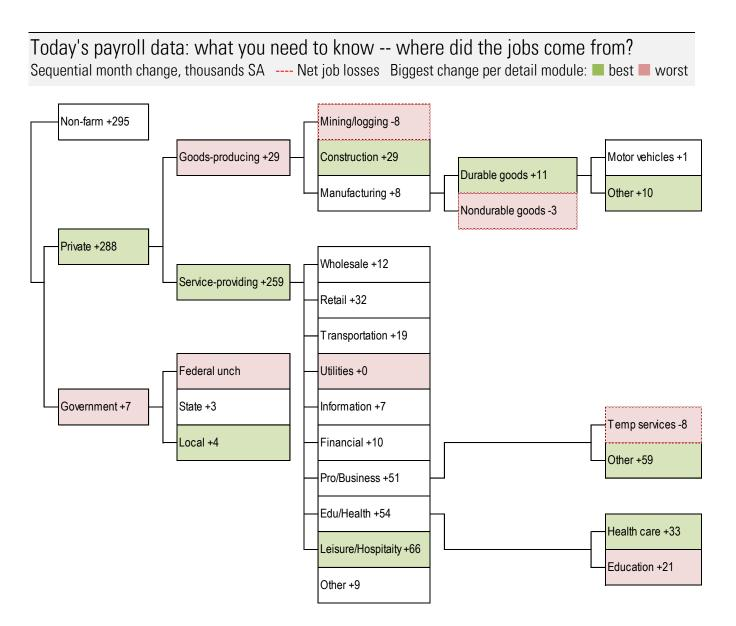
Non-farm payrolls	Change Feb:	+295	Revision Jan: -18	Revision Dec: unch	. I.
					-1-1
Private payrolls	Change Feb:	+288	Revision Jan: -30	Revision Dec: -1	سالين سان
Employment	Change Feb:	+96			بأساسانيا
Unemployment	Change Feb:	-274			դուսի
Long -term unemployment	Change Feb:	-182			Ligación.
Civilian labor force	Change Feb:	-178	4.72 million below trend	More than all leavers unemployed	(q_1,\ldots,q_n)
Unemployment rate	Feb:	5.54%	Change Feb: -0.17%		
Underemployment rate	Feb:	11.0%	Change Feb: -0.3%		
Participation rate	Feb:	62.8%	Change Feb: -0.1%		
UE adjusted for participation	Feb:	11.7%	Change Feb: -0.02%		
Average weeks unemployed	Feb:	31.7	Change Feb: -0.6		
% longterm unemployed	Feb:	31.1%	Change Feb: -0.4%		
Aggregate hours worked index	Feb:	103.1	Change Feb: +0.2%	Revision Jan: unch	
Average hourly earnings	Feb:	+0.1%	Change Feb: -0.4%	Revision Jan: unch	$\sim\sim$
Aggregate weekly earnings	Feb:	121.9	Change Feb: +0.3%	Revision Jan: +0.1	
Monthly job-finding probability	Feb:	32.8%	Change Feb: +6.0%		
Monthly separation probability	Feb:	1.9%	Change Feb: -0.0%		$\mathcal{N}_{\mathcal{N}}$
% involuntary part-time	Feb:	4.5%	Change Feb: -0.1%		~
"Household" vs "Payroll" jobs	Change Feb:	-133			

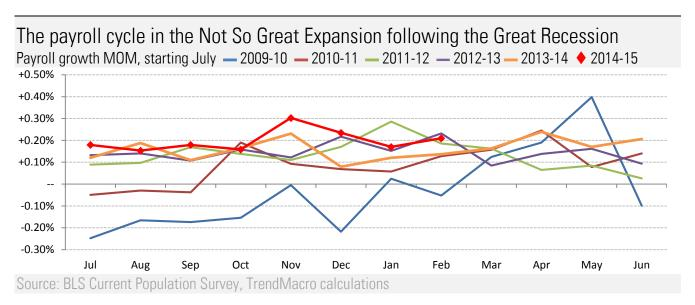
Source: Bureau of Labor Statistics, TrendMacro calculations

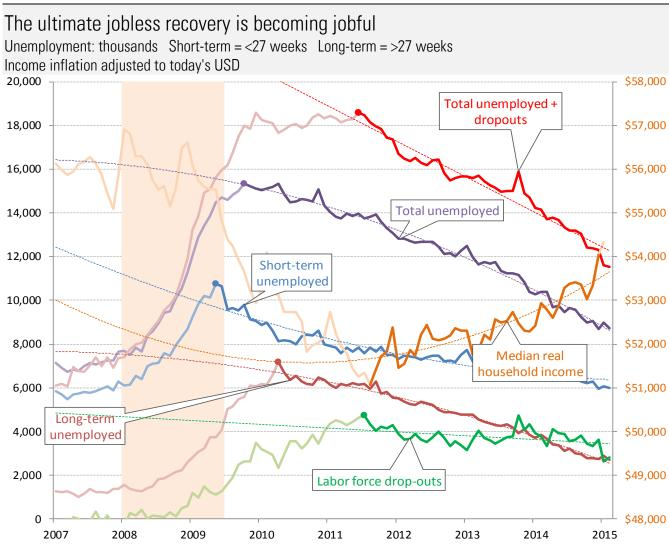
For more information contact us:

Donald Luskin: 312 273 6766 don@trendmacro.com
Thomas Demas: 704 552 3625 tdemas@trendmacro.com

Copyright 2015 Trend Macrolytics LLC. All rights reserved. This document is not to be forwarded to individuals or organizations not authorized by Trend Macrolytics LLC to receive it. For information purposes only; not to be deemed to be recommendations for buying or selling specific securities or to constitute personalized investment advice. Derived from sources deemed to be reliable, but no warranty is made as to accuracy.







— Unemployment rate normalized for participation rate December 2007 Participation rate Headline unemployment rate Recession 66.5% 12% 66.0% 11% 65.5% 10% 65.0% 9% 64.5% 8% 64.0% 7% 63.5% 6%

Dec 11

Dec 12

Dec 13

Dec 14

5%

4%

Dec 15

Source: BLS Current Population Survey, TrendMacro calculations

Dec 09

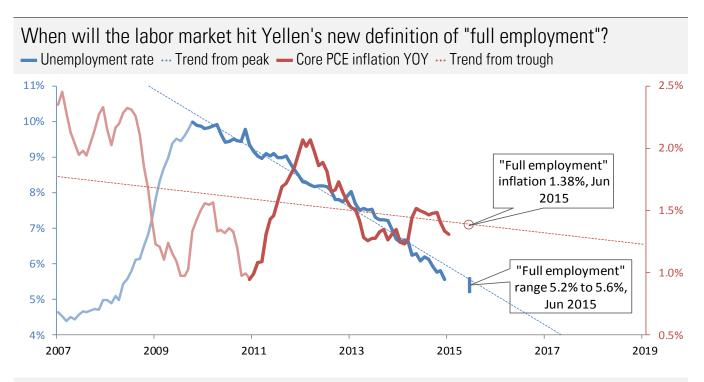
Dec 10

63.0%

62.5%

Dec 07

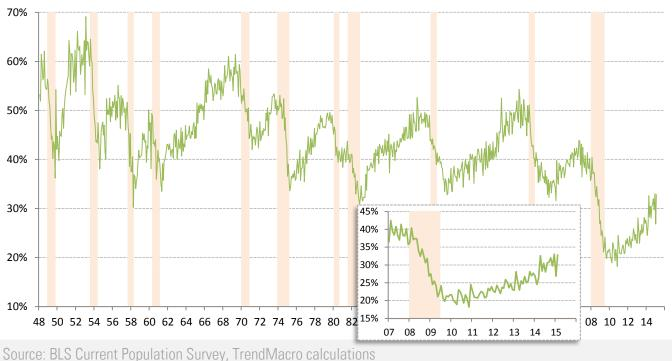
Dec 08



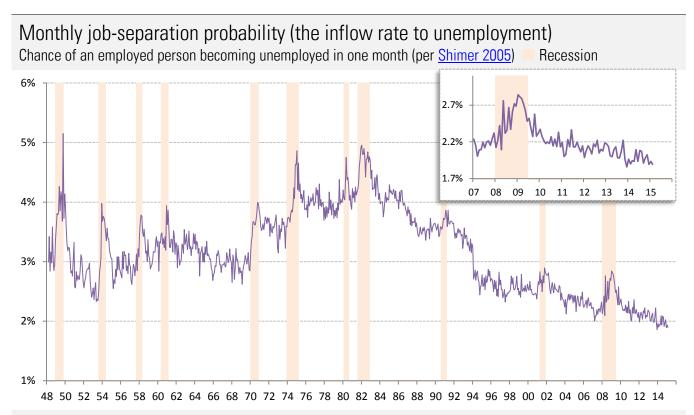
Source: BLS, BEA, TrendMacro calculations

Monthly job-finding probability (the outflow rate from unemployment)

Chance of an unemployed person becoming employed in one month (per Shimer 2005) Recession



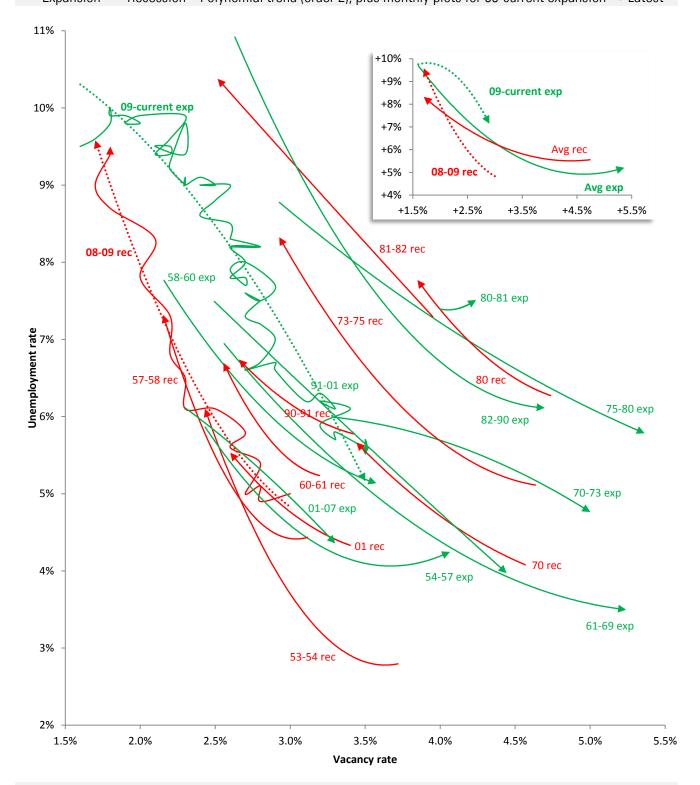




Source: BLS Current Population Survey, TrendMacro calculations

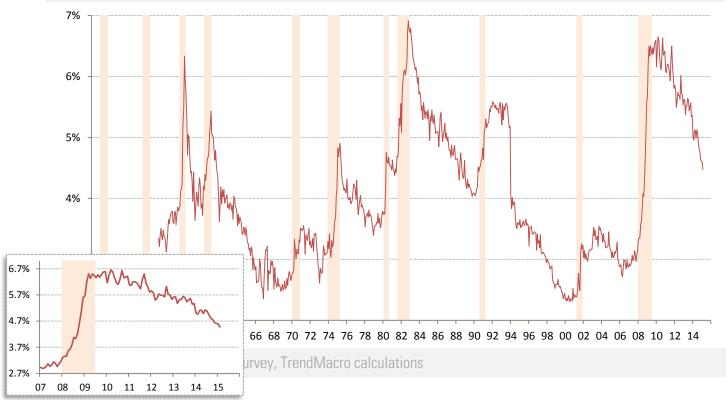
The Beveridge Curve Cycle relationship between unemployment and job openings

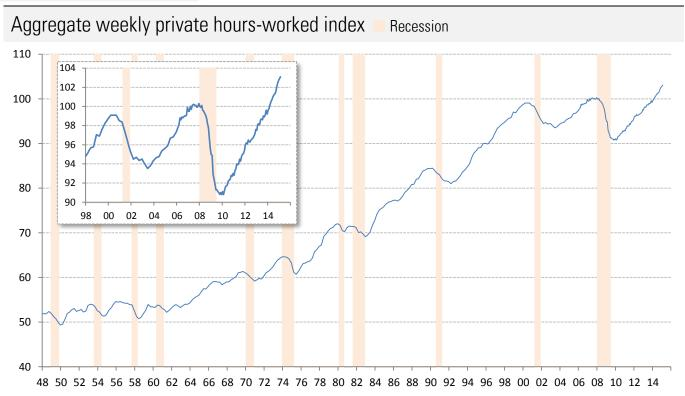
— Expansion — Recession Polynomial trend (order 2), plus monthly plots for 09-current expansion • Latest



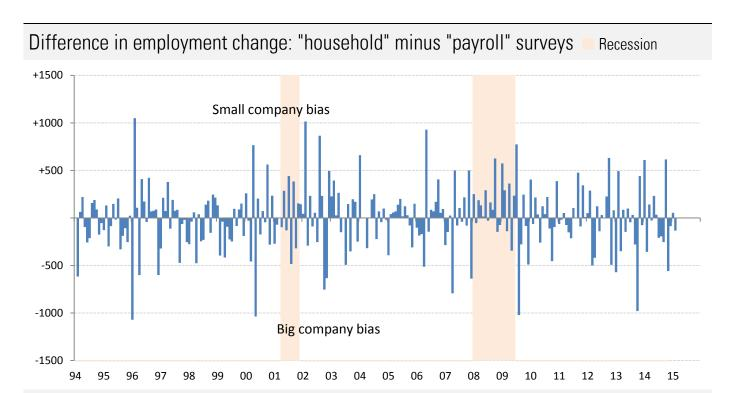
Source: BLS Current Population Survey & JOLTS. Pre-2000: Conference Board normalized per <u>Valletta (2005)</u>, TrendMacro calculations



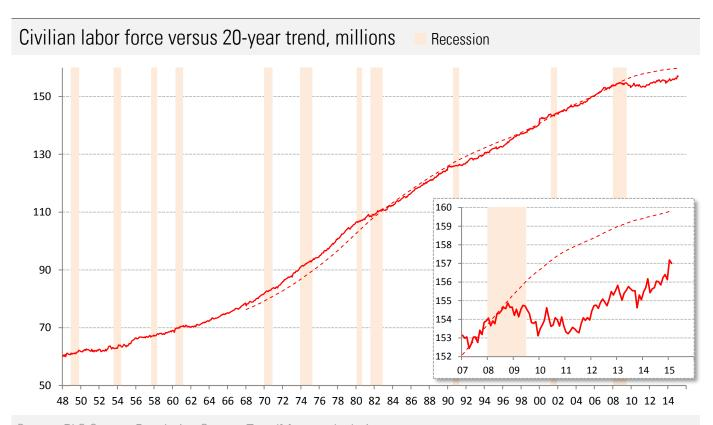




Source: BLS Productivity and Costs (quarterly) and Current Employment Stats (recent monthly), TrendMacro calcs



Source: BLS Current Population Survey and Current Employment Statistics, TrendMacro calculations



Source: BLS Current Population Survey, TrendMacro calculations