

Trend Macrolytics, LLC Donald Luskin, Chief Investment Officer Thomas Demas, Managing Director Michael Warren, Energy Strategist

## **Data Insights: Jobs**

Friday, February 6, 2015

Today's jobs data: what you need to know						
Non-farm payrolls	Change Jan:	+257	Revision Dec:	+77	Revision Nov: +168	ահուն
Private payrolls	Change Jan:	+267	Revision Dec:	+80	Revision Nov: +209	
Employment	Change Jan:	+759				التابينيات
Unemployment	Change Jan:	+291				, la presente
Long -term unemployment	Change Jan:	+152				daga sa p
Civilian labor force	Change Jan:	+1051	4.72 million belo	ow trend	27.7% of entrants unemployed	المعيمين
Unemployment rate	Jan:	5.71%	Change Jan:	+0.15%		
Underemployment rate	Jan:	11.3%	Change Jan:	+0.1%		
Participation rate	Jan:	62.9%	Change Jan:	+0.2%		
UE adjusted for participation	Jan:	11.7%	Change Jan:	-0.14%		
Average weeks unemployed	Jan:	32.3	Change Jan:	-0.5		
% longterm unemployed	Jan:	31.5%	Change Jan:	-0.4%		
Aggregate hours worked index	Jan:	102.9	Change Jan:	+0.2%	Revision Dec: +0	
Average hourly earnings	Jan:	+0.5%	Change Jan:	+0.7%	Revision Dec: unch	$\sim \sim \sim \sim$
Aggregate weekly earnings	Jan:	121.5	Change Jan:	+0.7%	Revision Dec: +0.6	
Monthly job-finding probability	Jan:	26.8%	Change Jan:	-6.2%		
Monthly separation probability	Jan:	1.9%	Change Jan:	+0.0%		
% involuntary part-time	Jan:	4.6%	Change Jan:	-0.0%		· · · · · ·
"Household" vs "Payroll" jobs	Change Jan:	+36				a ser la compara

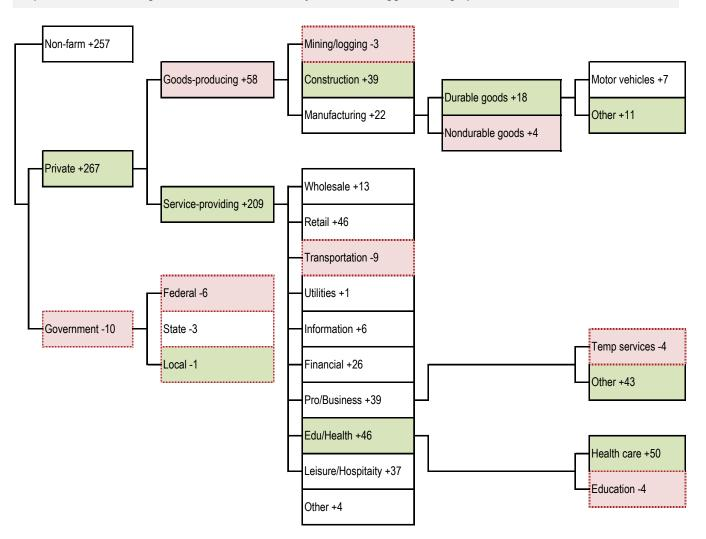
Source: Bureau of Labor Statistics, TrendMacro calculations

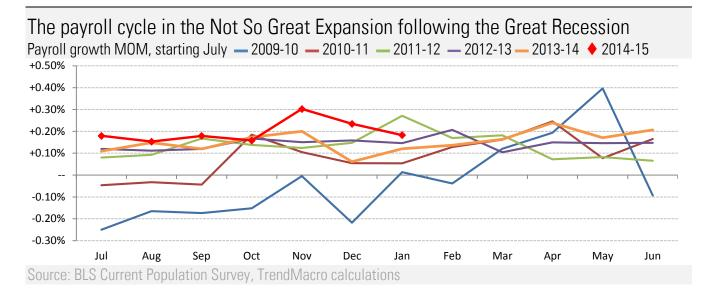
## For more information contact us:

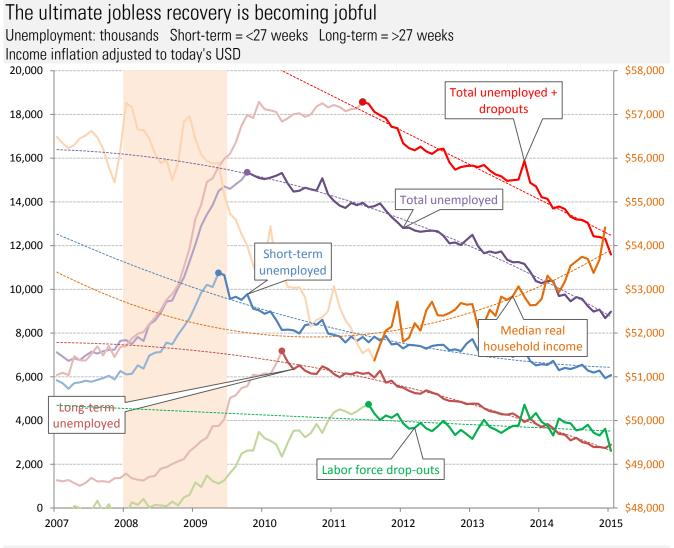
Donald Luskin: 312 273 6766 <u>don@trendmacro.com</u> Thomas Demas: 704 552 3625 <u>tdemas@trendmacro.com</u>

Copyright 2015 Trend Macrolytics LLC. All rights reserved. This document is not to be forwarded to individuals or organizations not authorized by Trend Macrolytics LLC to receive it. For information purposes only; not to be deemed to be recommendations for buying or selling specific securities or to constitute personalized investment advice. Derived from sources deemed to be reliable, but no warranty is made as to accuracy.

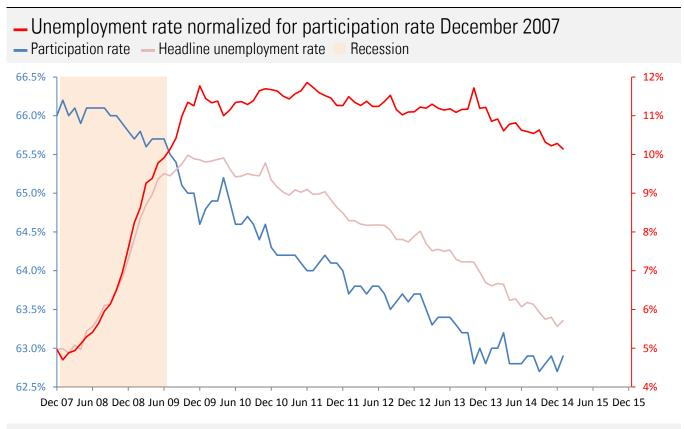
## Today's payroll data: what you need to know -- where did the jobs come from? Sequential month change, thousands SA ---- Net job losses Biggest change per detail module: best worst



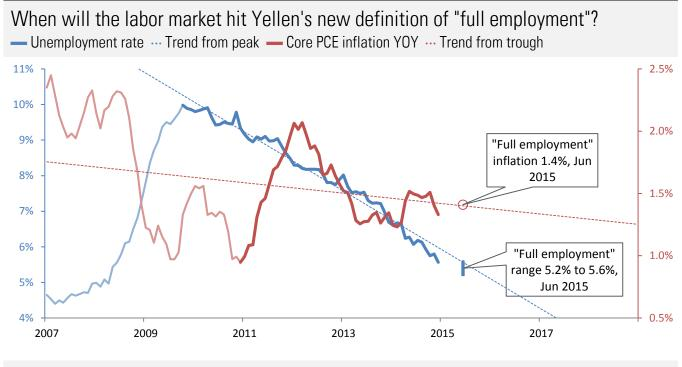




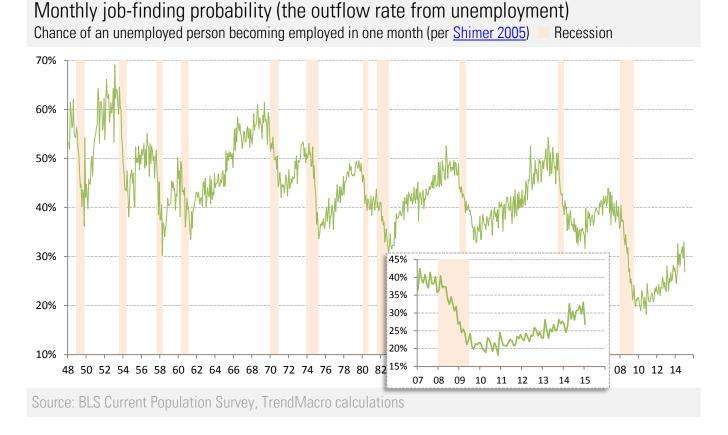
Source: BLS Current Population Survey, TrendMacro calculations

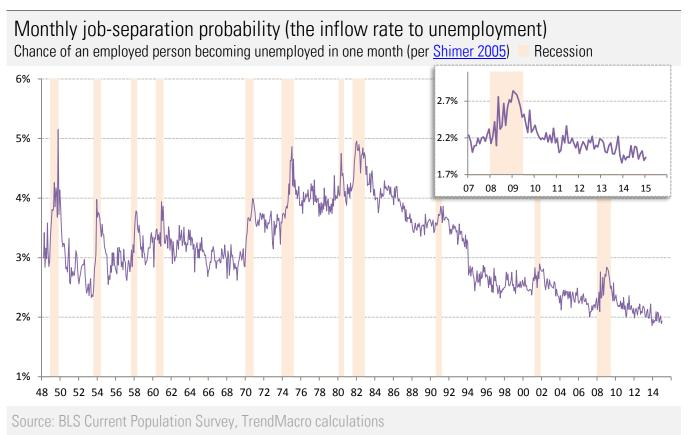


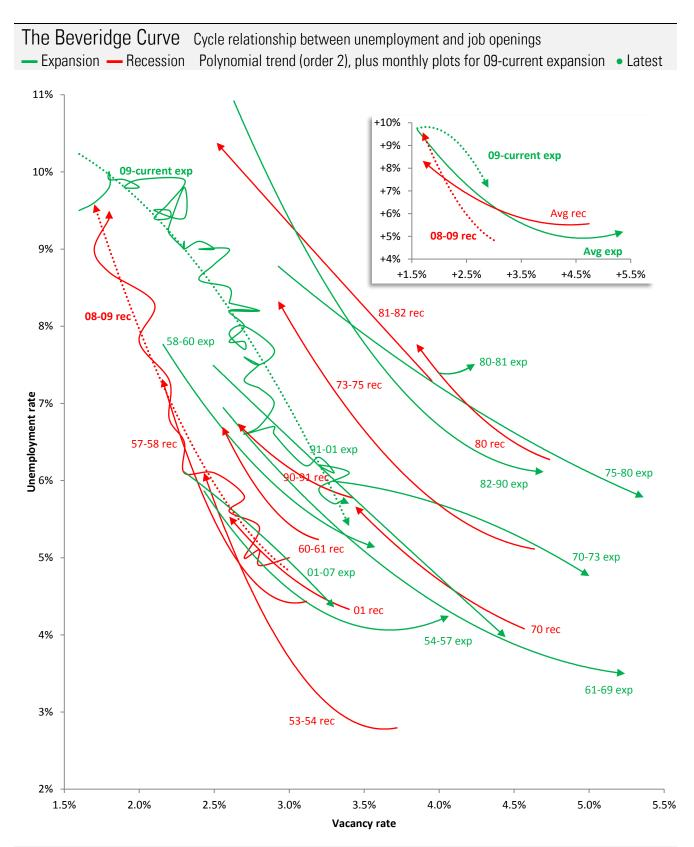
Source: BLS Current Population Survey, TrendMacro calculations



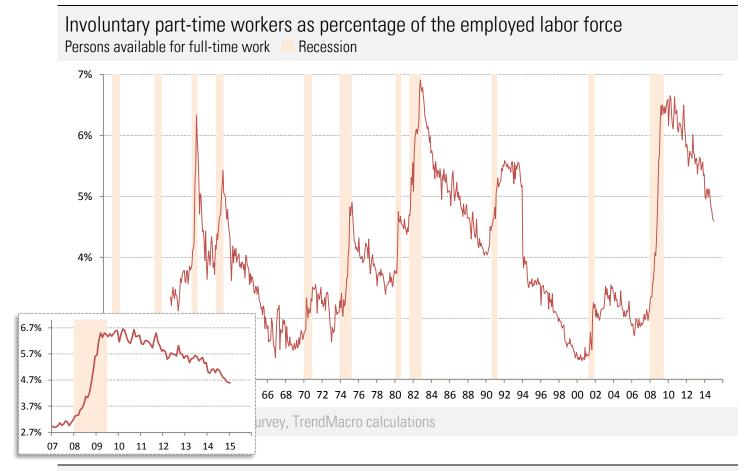
Source: BLS, BEA, TrendMacro calculations



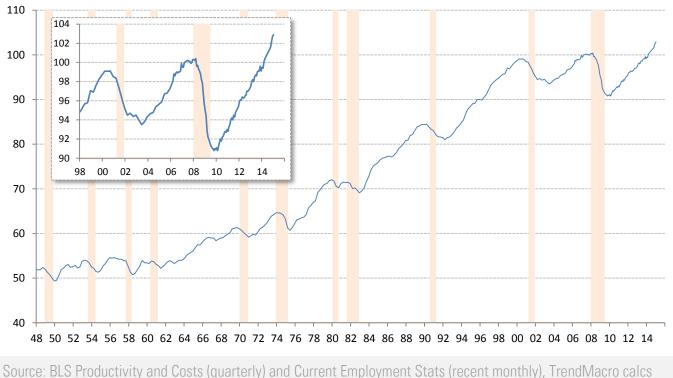




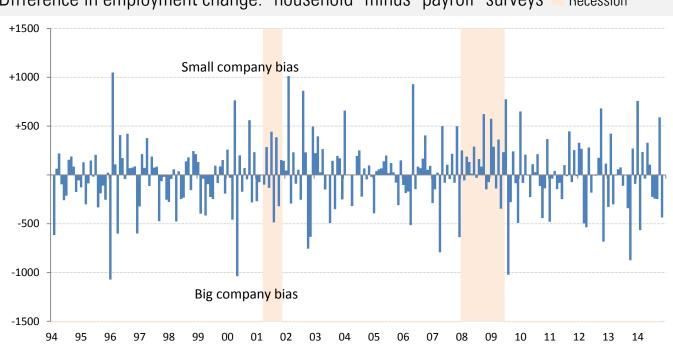
Source: BLS Current Population Survey & JOLTS. Pre-2000:Conference Board normalized per <u>Valletta (2005)</u>, TrendMacro calculations



## Aggregate weekly private hours-worked index Recession

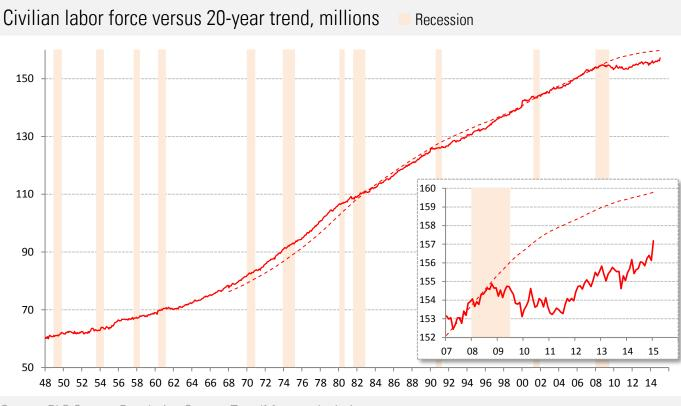


rce: BLS Productivity and Costs (quartery) and Current Employment Stats (recent monthly), Trendiviacro



Difference in employment change: "household" minus "payroll" surveys = Recession

Source: BLS Current Population Survey and Current Employment Statistics, TrendMacro calculations



Source: BLS Current Population Survey, TrendMacro calculations