

Data Insights: Jobs

Friday, October 3, 2014

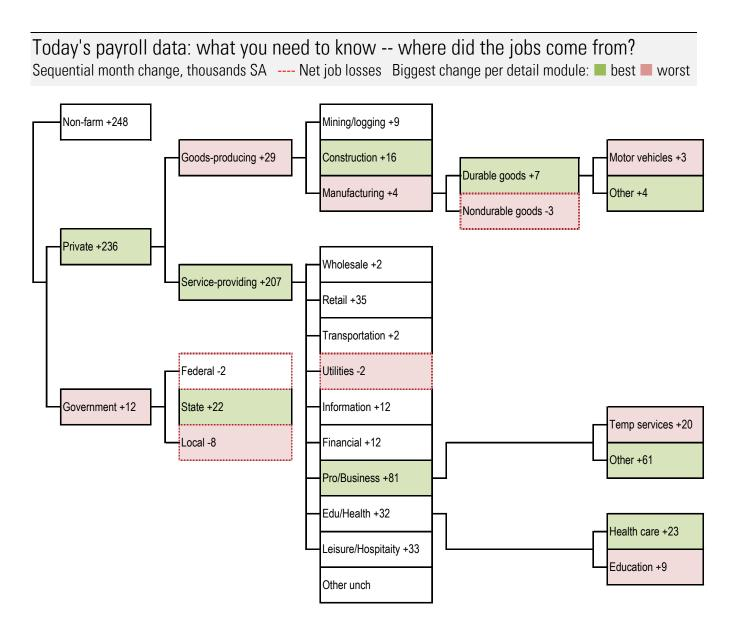
Today's jobs data: what you need to know					
Non-farm payrolls	Change Sep:	+248	Revision Aug: +38	Revision Jul: +31	Haddh. H
Private payrolls	Change Sep:	+236	Revision Aug: +41	Revision Jul: +26	Hanlihi
Employment	Change Sep:	+232			This is a second
Unemployment	Change Sep:	-329			المربط بالما
Long -term unemployment	Change Sep:	-92			արկում
Civilian labor force	Change Sep:	-97	4.71 million below trend	More than all leavers unemployed	Interpretation
Unemployment rate	Sep:	5.94%	Change Sep: -0.21%		
Underemployment rate	Sep:	11.8%	Change Sep: -0.2%		
Participation rate	Sep:	62.7%	Change Sep: -0.1%		~~
UE adjusted for participation	Sep:	12.2%	Change Sep: -0.05%		
Avg weeks unemployed	Sep:	31.5	Change Sep: -0.2		
% longterm unemployed	Sep:	31.9%	Change Sep: +0.7%		
Agg hours worked index	Sep:	101.7	Change Sep: +0.5%		
Agg weekly earnings	Sep:	119	Change Sep: +0.4%		
Monthly job-finding probability	Sep:	30.8%	Change Sep: +0.3%		\\\\\\\\\\\\\\\\\\\\\\\\\\\\\\\\\\\\\\
Monthly separation probability	Sep:	1.9%	Change Sep: -0.2%		\\\\\\\\\\\\\\\\\\\\\\\\\\\\\\\\\\\\\\
% involuntary part-time	Sep:	4.8%	Change Sep: -0.1%		\\\\\\\\\\\\\\\\\\\\\\\\\\\\\\\\\\\\\\
"Household" vs "Payroll" jobs	Change Sep:	-225			polynomic

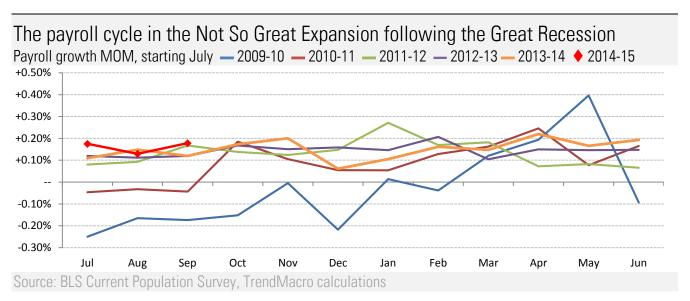
Source: Bureau of Labor Statistics, TrendMacro calculations

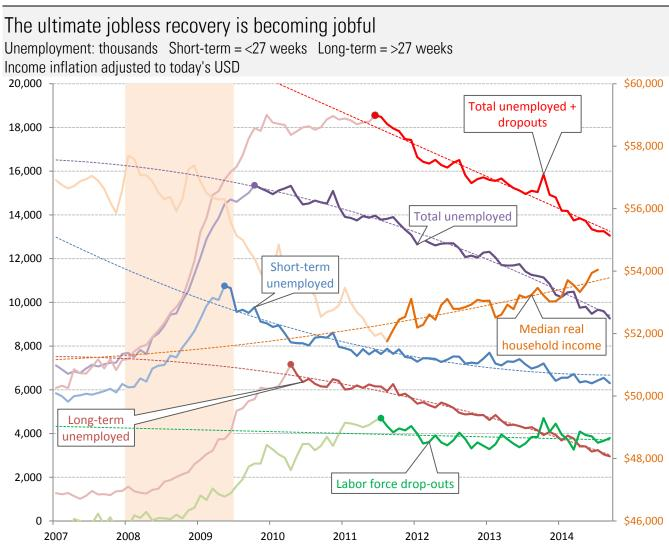
For more information contact us:

Donald Luskin: 312 273 6766 don@trendmacro.com
Thomas Demas: 704 552 3625 tdemas@trendmacro.com

Copyright 2014 Trend Macrolytics LLC. All rights reserved. This document is not to be forwarded to individuals or organizations not authorized by Trend Macrolytics LLC to receive it. For information purposes only; not to be deemed to be recommendations for buying or selling specific securities or to constitute personalized investment advice. Derived from sources deemed to be reliable, but no warranty is made as to accuracy.







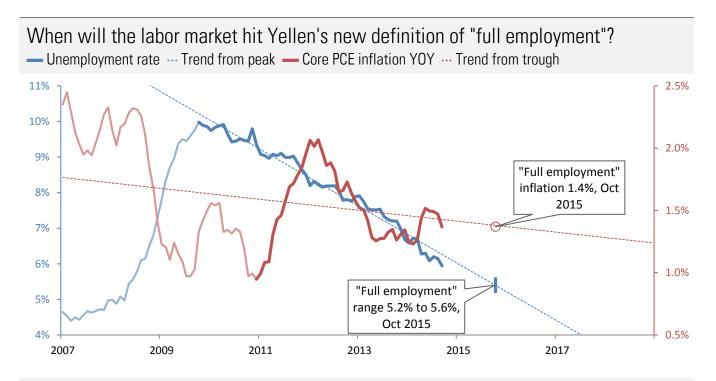
Source: BLS Current Population Survey, TrendMacro calculations

Unemployment rate normalized for participation rate December 2007 Participation rate Headline unemployment rate Recession 66.5% 66.0% 11% 65.5% 10% 65.0% 9% 64.5% 8% 64.0% 7% 63.5% 6% 63.0% 5%

Dec 07 Jun 08 Dec 08 Jun 09 Dec 09 Jun 10 Dec 10 Jun 11 Dec 11 Jun 12 Dec 12 Jun 13 Dec 13 Jun 14 Dec 14

Source: BLS Current Population Survey, TrendMacro calculations

62.5%

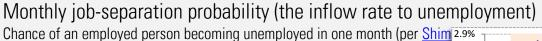


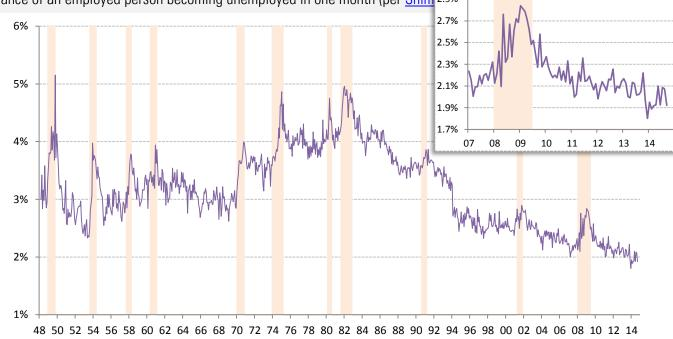
Source: BLS, BEA, TrendMacro calculations

Monthly job-finding probability (the outflow rate from unemployment)

Chance of an unemployed person becoming employed in one month (per Shimer 2005) Recession



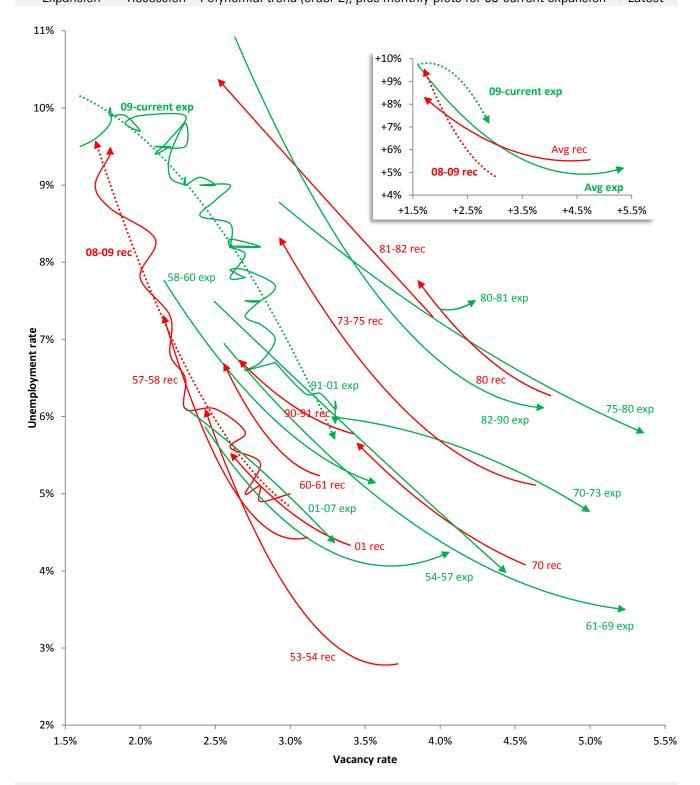




Source: BLS Current Population Survey, TrendMacro calculations

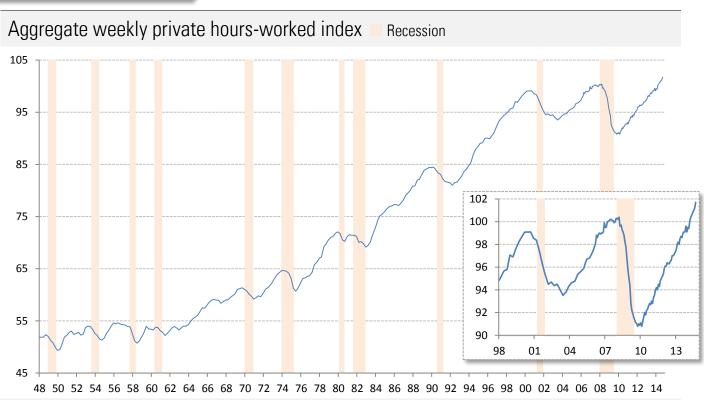
The Beveridge Curve Cycle relationship between unemployment and job openings

— Expansion — Recession Polynomial trend (order 2), plus monthly plots for 09-current expansion • Latest

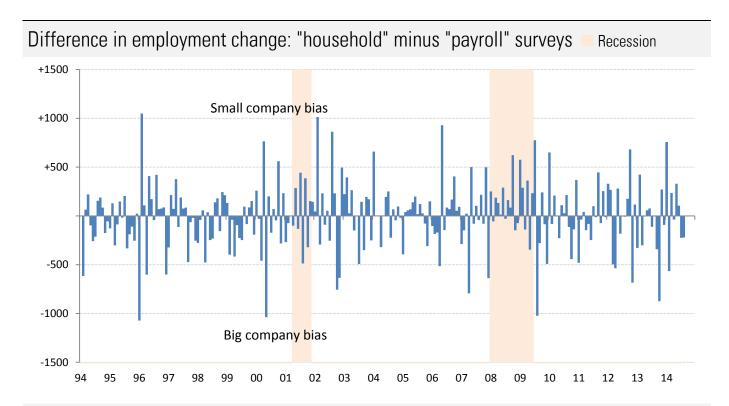


Source: BLS Current Population Survey & JOLTS. Pre-2000: Conference Board normalized per <u>Valletta (2005)</u>, TrendMacro calculations





Source: BLS Productivity and Costs (quarterly) and Current Employment Stats (recent monthly), TrendMacro calcs



Source: BLS Current Population Survey and Current Employment Statistics, TrendMacro calculations

