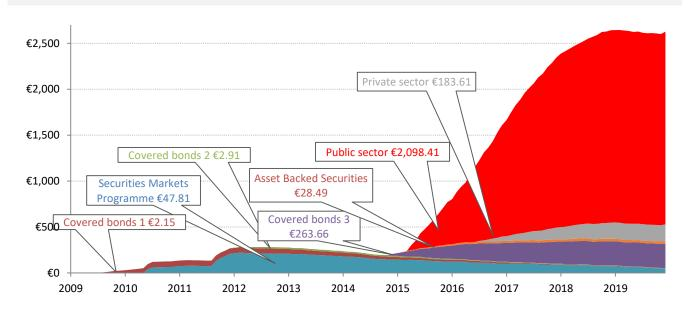
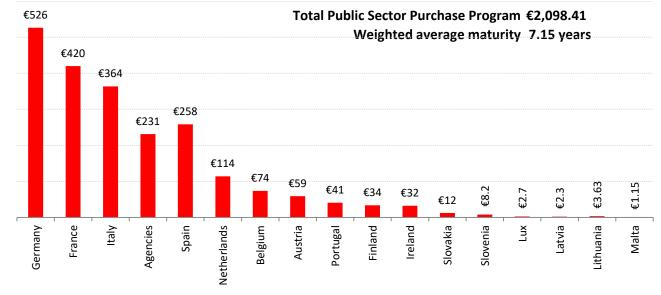


Data Insights: Euro Area Recovery Monitor

Thursday, December 12, 2019

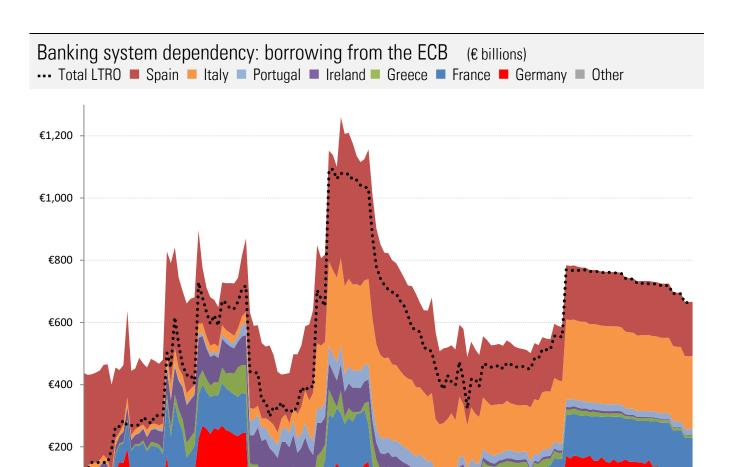
Euro-QE: its *baaack!* (€ billions)





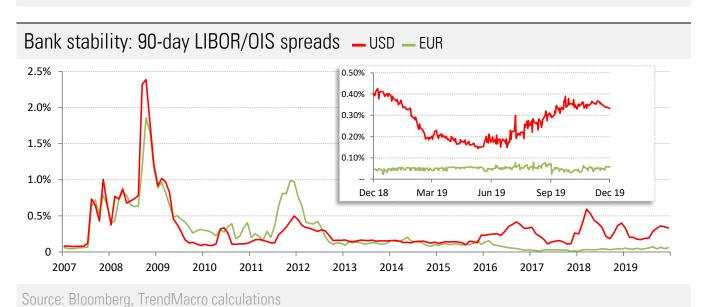
Source: ECB, TrendMacro calculations

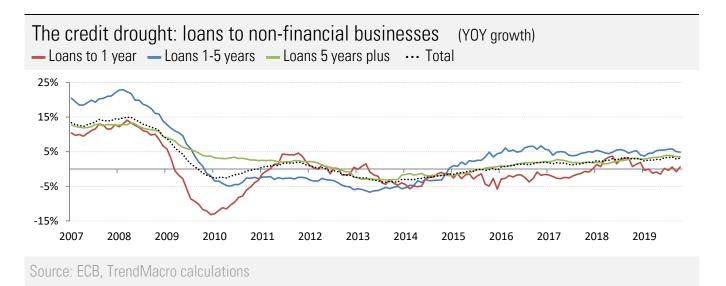
Copyright 2019 Trend Macrolytics LLC. All rights reserved. This document is not to be forwarded to individuals or organizations not authorized by Trend Macrolytics LLC to receive it. For information purposes only; not to be deemed to be recommendations for buying or selling specific securities or to constitute personalized investment advice. Derived from sources deemed to be reliable, but no warranty is made as to accuracy.

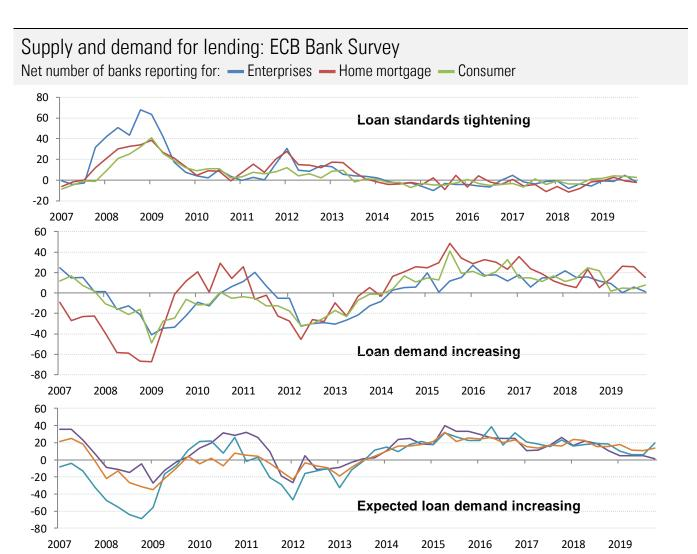


Source: ECB, National central banks, TrendMacro calculations

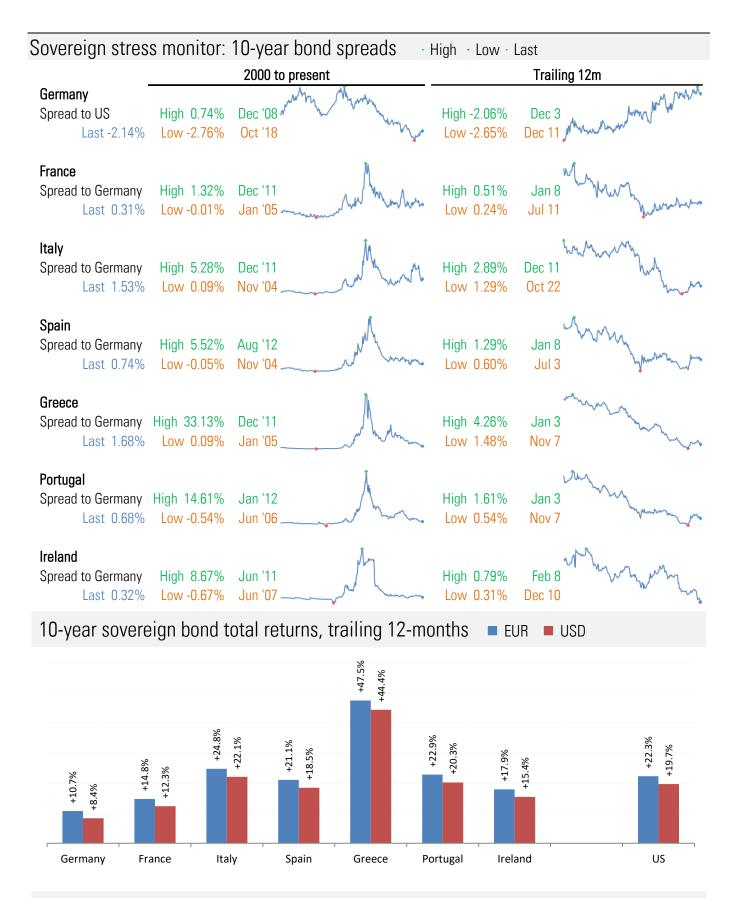
€0







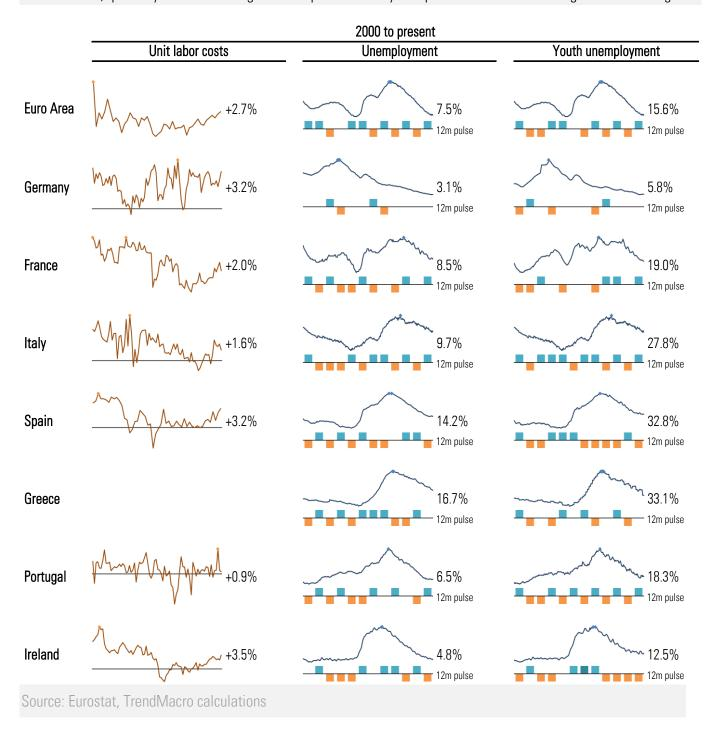
Source: ECB, TrendMacro calculations



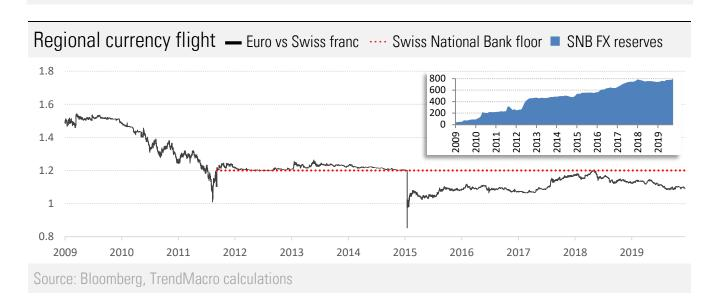
Source: Bloomberg, TrendMacro calculations

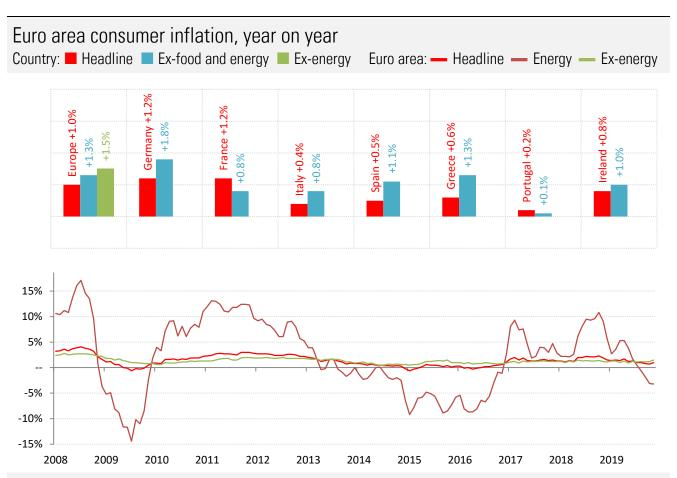
Labor market in intensive care

ULC: Nominal, quarterly YOY UE: · High 12m pulse: monthly ■improvement or ■worsening in rate of change



Purchasing Manager Indices							
Manufacturing	Last	Prev	13-month history	Services	Last	Prev	13-month history
Eurozone Nov	46.9	45.9		Eurozone Nov	51.9	52.2	
UK Nov	48.9	49.6		UK Nov	49.3	50.0	
Germany Nov	44.1	42.1		Germany Nov	51.7	51.6	
France Nov	51.7	50.7		France Nov	52.2	52.9	
Italy Nov	47.6	47.7		Italy Nov	50.5	49.7	
Spain Nov	47.5	46.8		Spain Nov	53.2	52.7	
Ireland Nov	49.7	50.7		Ireland Nov	53.7	50.6	
Netherlands Nov	49.6	50.3					
Austria Nov	46.0	45.5					
Greece Nov	54.1	53.5					
Czech Rep Nov	43.5	45.0					
Source: Markit, TrendMacro calculations							





Source: Eurostat, TrendMacro calculations

Draghi's dashboard: swap-implied inflation expectations since "Whatever it takes" — 5-year inflation-swap rate, 5 years forward



Source: Bloomberg, TrendMacro calculations