

Data Insights: Jobs

Friday, December 6, 2019

Today's jobs data: what you need to know

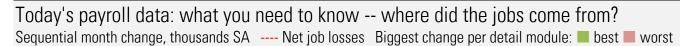
, ,	,						
Non-farm payrolls	Change Nov:	+266	Revision Oct:	+28	Revision Sep:	+13	Hatanid
Private payrolls	Change Nov:	+254	Revision Oct:	+32	Revision Sep:	+16	Harant
Employment	Change Nov:	+83					գրահե
Unemployment	Change Nov:	-44					
Long -term unemployment	Change Nov:	-77					ուսրկու
Civilian labor force	Change Nov:	+40	1.50 million abo	ove trend	More than all entr	ants employed	1 _{-q} atha
Unemployment rate	Nov:	3.53%	Change Nov:	-0.03%			
Underemployment rate	Nov:	6.9%	Change Nov:	-0.1%			\
Participation rate	Nov:	63.2%	Change Nov:	-0.1%			
UE adjusted for participation	Nov:	7.6%	Change Nov:	+0.12%			
Average weeks unemployed	Nov:	20.2	Change Nov:	-1.6			
% longterm unemployed	Nov:	20.8%	Change Nov:	-0.7%			√ / \
Aggregate hours worked index	Nov:	111.9	Change Nov:	+0.2%	Revision Oct:	+0	~~~
Average hourly earnings	Nov:	+0.25%	Change Nov:	-0.11%	Revision Oct:	+0.14%	
Aggregate weekly earnings	Nov:	151.3	Change Nov:	+0.4%	Revision Oct:	+0.3	,,,,,
Monthly job-finding probability	Nov:	35.3%	Change Nov:	+2.6%			
Monthly separation probability	Nov:	1.5%	Change Nov:	+0.0%			\sim
% involuntary part-time	Nov:	2.7%	Change Nov:	-0.1%			\\\\\\\\\\\\\\\\\\\\\\\\\\\\\\\\\\\\\\
"Household" vs "Payroll" jobs	Change Nov:	-153					գույլել

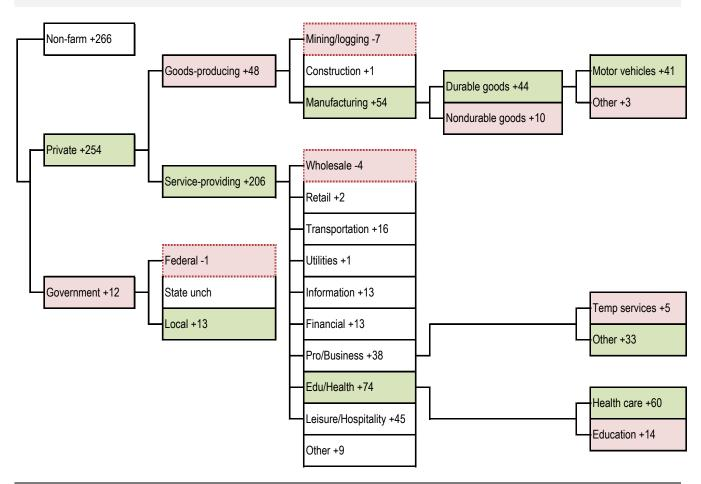
Source: Bureau of Labor Statistics, TrendMacro calculations

For more information contact us:

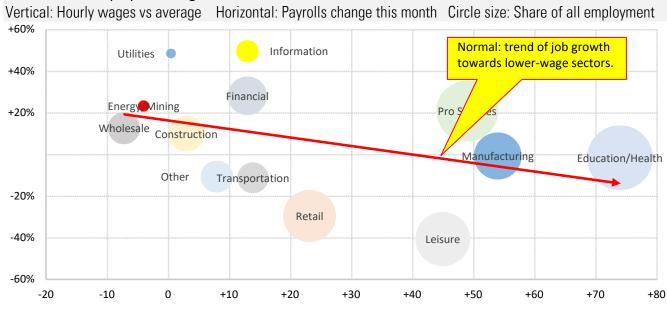
Donald Luskin: 312 273 6766 don@trendmacro.com
Thomas Demas: 704 552 3625 tdemas@trendmacro.com

Copyright 2019 Trend Macrolytics LLC. All rights reserved. This document is not to be forwarded to individuals or organizations not authorized by Trend Macrolytics LLC to receive it. For information purposes only; not to be deemed to be recommendations for buying or selling specific securities or to constitute personalized investment advice. Derived from sources deemed to be reliable, but no warranty is made as to accuracy.



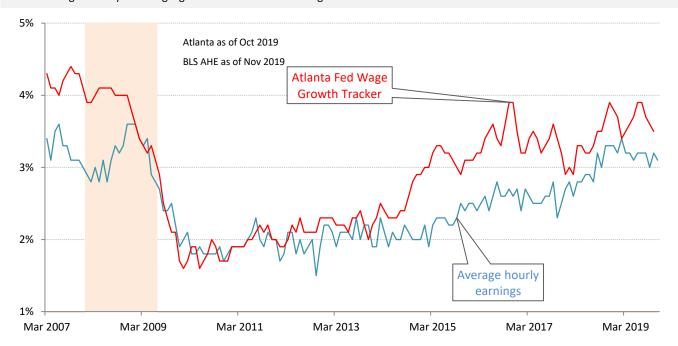


Where is the pay coming from?



Solving the wage-growth puzzle

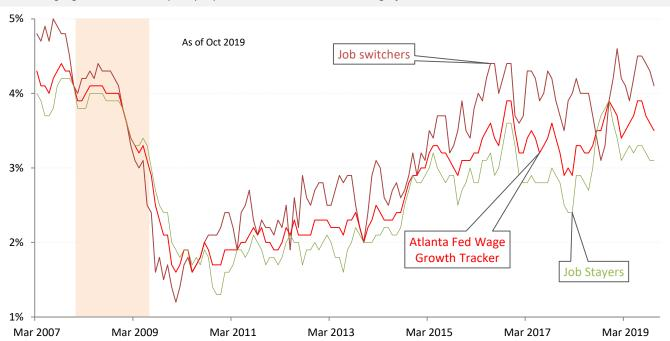
YOY average hourly earnings growth Atlanta Fed Wage Growth Index Recession



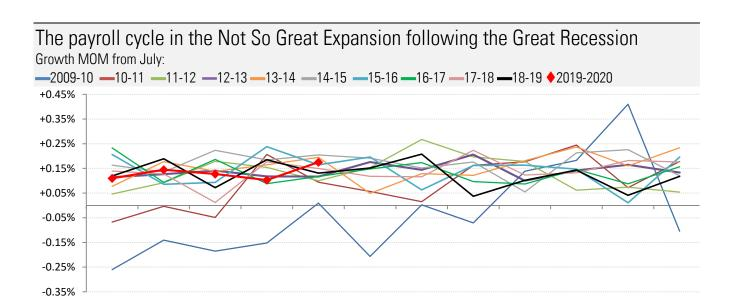
Source: BLS Current Employment Statistics, Atlanta Federal Reserve Bank, TrendMacro calculations

The wages of dynamism

YOY wage growth for steady employees, versus those who change jobs Recession



Source: Atlanta Federal Reserve Bank, TrendMacro calculations



Dec

Feb

Mar

Apr

May

Jun

Jan

Source: BLS Current Population Survey, TrendMacro calculations

Sep

Jul

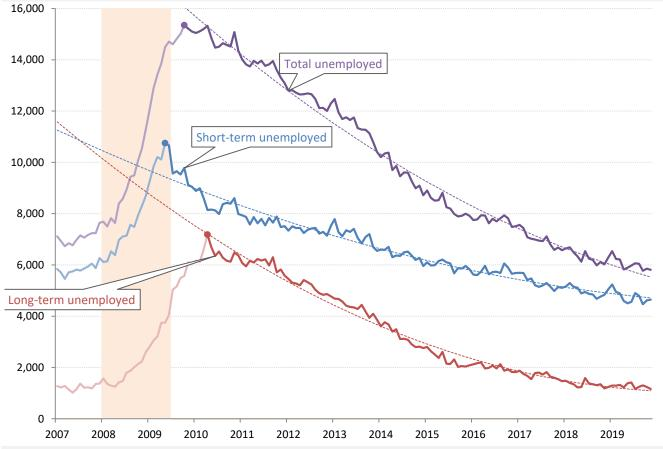
Aug

How the ultimate jobless recovery became jobful

Unemployment: thousands Short-term = <27 weeks Long-term = >27 weeks Income inflation adjusted to today's USD

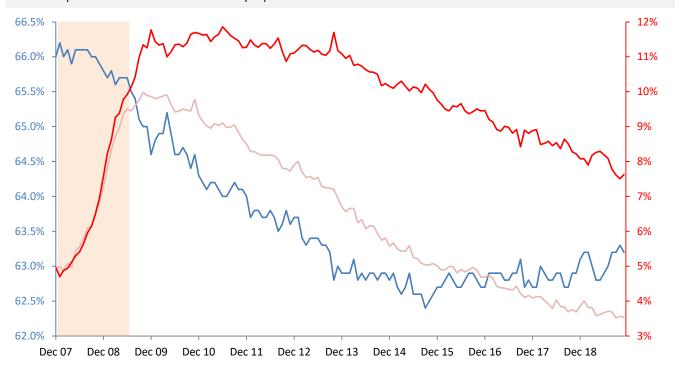
Oct

Nov



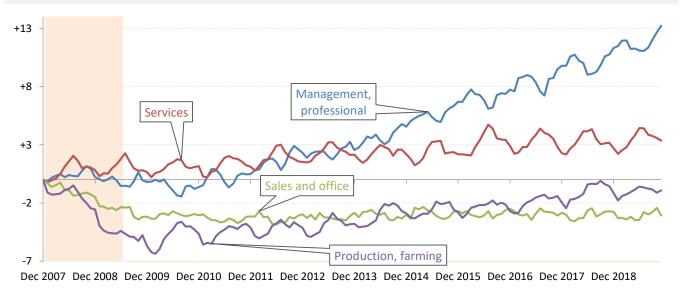
— Unemployment rate normalized for participation rate December 2007

— Participation rate — Headline unemployment rate — Recession

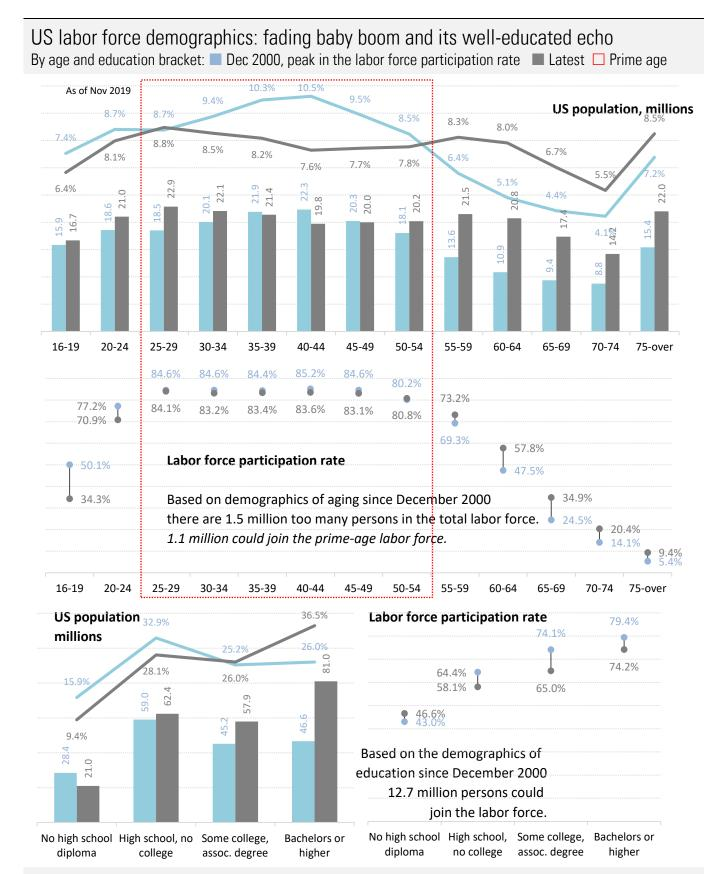


Source: BLS Current Population Survey, TrendMacro calculations

Winner and losers in the Not So Great Expansion following the Great Recession Change in total payrolls from prior business cycle peak, millions



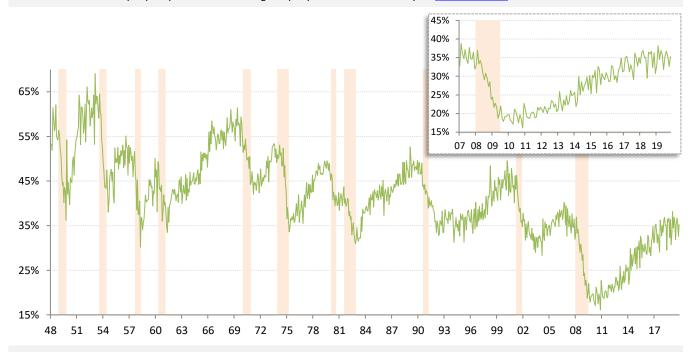
Source: BLS, NBER, TrendMacro calculations



Source: BLS Current Population Survey, TrendMacro calculations

Monthly job-finding probability (the outflow rate from unemployment)

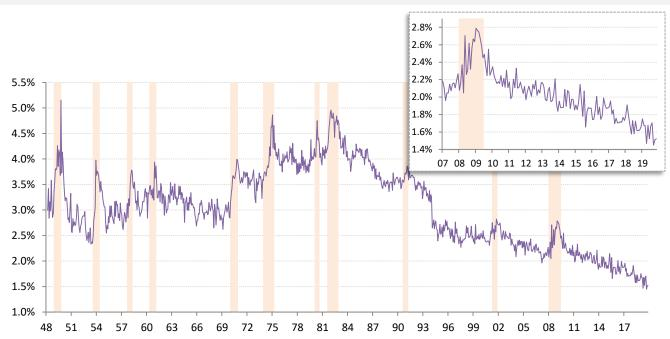
Chance of an unemployed person becoming employed in one month (per Shimer 2005) Recession



Source: BLS Current Population Survey, TrendMacro calculations

Monthly job-separation probability (the inflow rate to unemployment)

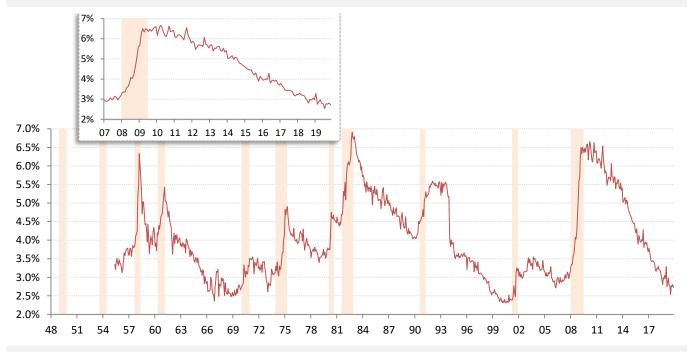
Chance of an employed person becoming unemployed in one month (per Shimer 2005) Recession



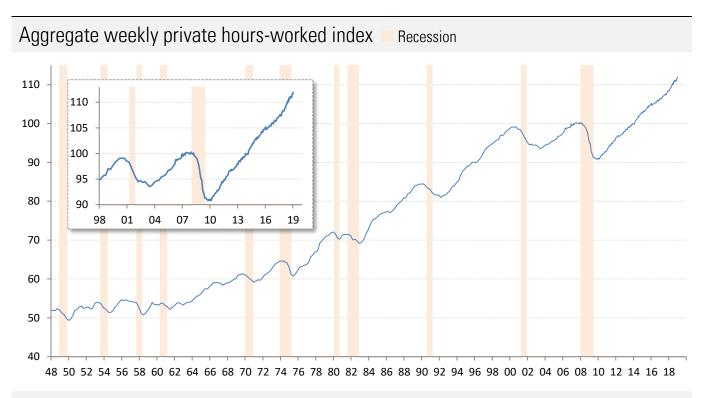
Source: BLS Current Population Survey, TrendMacro calculations

Involuntary part-time workers as percentage of the employed labor force

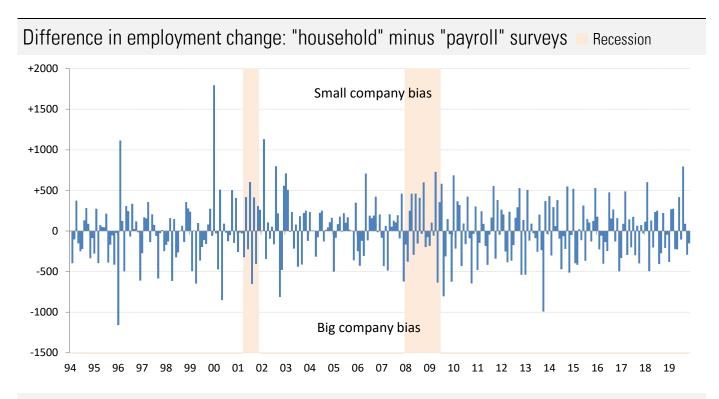
Persons available for full-time work Recession



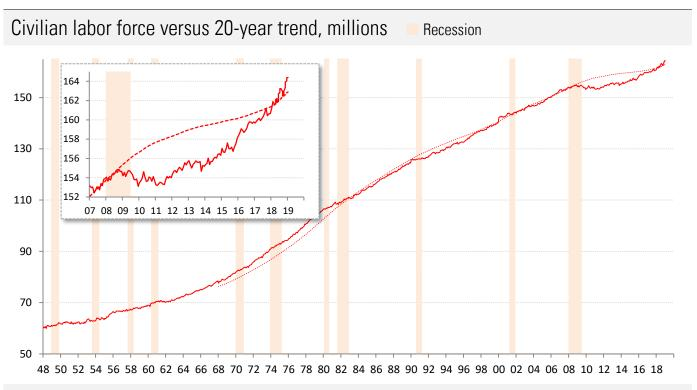
Source: BLS Current Population Survey, TrendMacro calculations

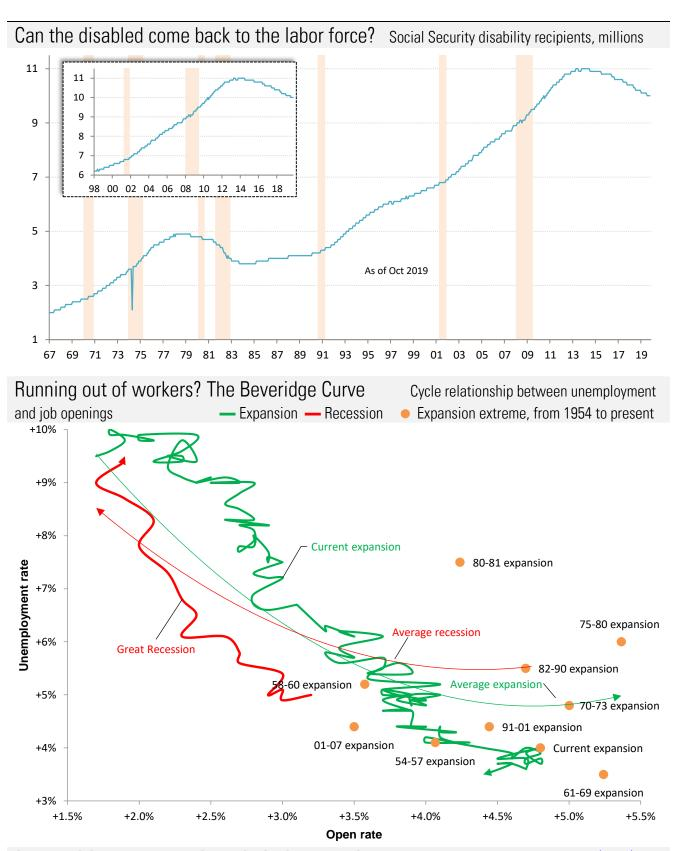


Source: BLS Productivity and Costs (quarterly) and Current Employment Stats (recent monthly), TrendMacro calcs



Source: BLS Current Population Survey and Current Employment Statistics, TrendMacro calculations





Source: BLS Current Population Survey & JOLTS. Pre-2000:Conference Board normalized per <u>Valletta (2005)</u>, TrendMacro calculations