

#### **Data Insights: Jobs**

Friday, September 6, 2019

Today's jobs data: what you need to know							
Non-farm payrolls	Change Aug:	+130	Revision Jul:	-5	Revision Jun:	-15	Jul at m
Private payrolls	Change Aug:	+96	Revision Jul:	-17	Revision Jun:	-18	Jul a.a.
Employment	Change Aug:	+590					Hagand
Unemployment	Change Aug:	-19					լուսելու
Long -term unemployment	Change Aug:	+85					البريسات
Civilian labor force	Change Aug:	+571	1.25 million above trend		More than all entr	ants employed	ւժա <sub>րդ</sub> ան
Unemployment rate	Aug:	3.69%	Change Aug:	-0.02%			
Underemployment rate	Aug:	7.2%	Change Aug:	+0.2%			
Participation rate	Aug:	63.2%	Change Aug:	+0.2%			
UE adjusted for participation	Aug:	7.8%	Change Aug:	-0.32%			
Average weeks unemployed	Aug:	22.1	Change Aug:	+2.5			
% longterm unemployed	Aug:	20.6%	Change Aug:	+1.4%			
Aggregate hours worked index	Aug:	111.3	Change Aug:	+0.4%	Revision Jul:	+0	
Average hourly earnings	Aug:	+0.39%	Change Aug:	+0.07%	Revision Jul:	+0.04%	
Aggregate weekly earnings	Aug:	149.6	Change Aug:	+0.7%	Revision Jul:	+0.1	•
Monthly job-finding probability	Aug:	36.7%	Change Aug:	+1.4%			
Monthly separation probability	Aug:	1.7%	Change Aug:	+0.0%			
% involuntary part-time	Aug:	2.8%	Change Aug:	+0.2%			~
"Household" vs "Payroll" jobs	Change Aug:	+884					المستورين

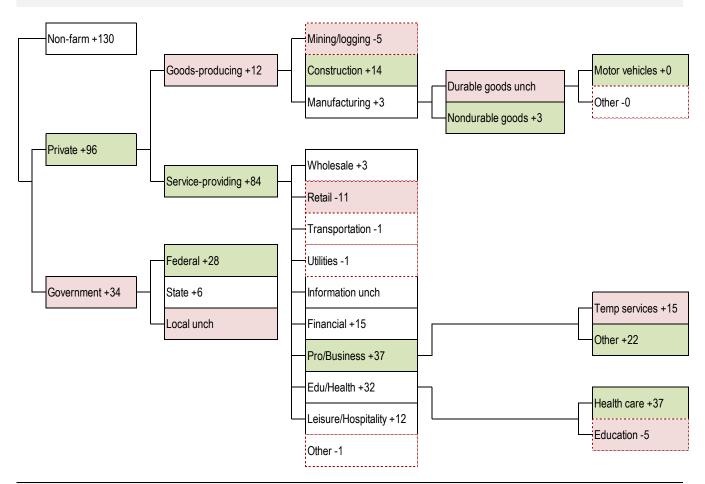
Source: Bureau of Labor Statistics, TrendMacro calculations

#### For more information contact us:

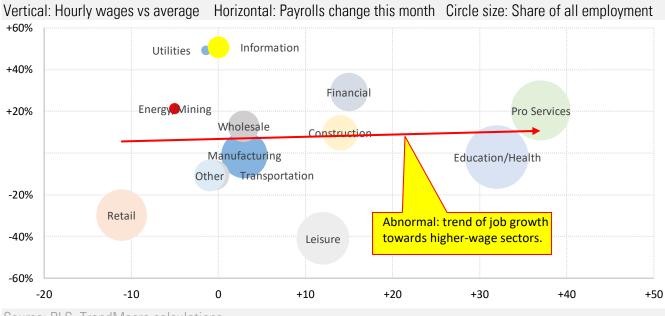
Donald Luskin: 312 273 6766 don@trendmacro.com
Thomas Demas: 704 552 3625 tdemas@trendmacro.com

Copyright 2019 Trend Macrolytics LLC. All rights reserved. This document is not to be forwarded to individuals or organizations not authorized by Trend Macrolytics LLC to receive it. For information purposes only; not to be deemed to be recommendations for buying or selling specific securities or to constitute personalized investment advice. Derived from sources deemed to be reliable, but no warranty is made as to accuracy.



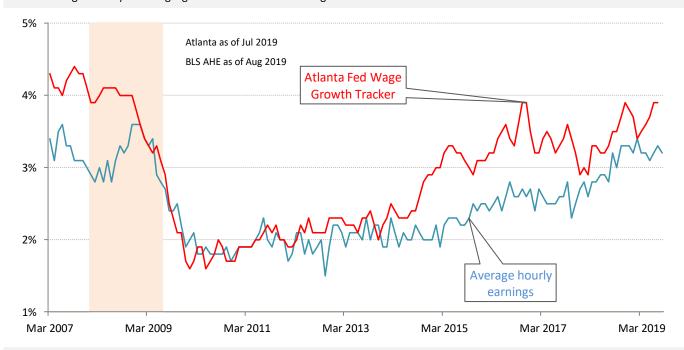


#### Where is the pay coming from?



#### Solving the wage-growth puzzle

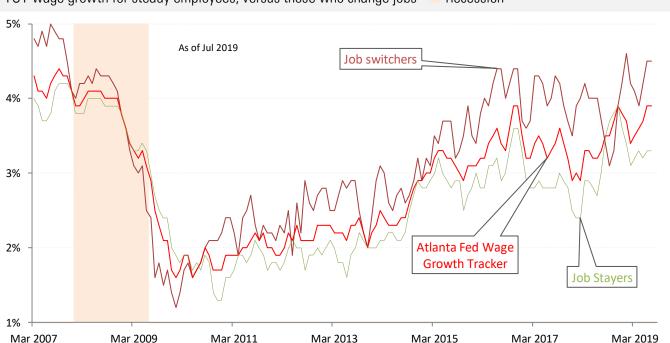
YOY average hourly earnings growth Atlanta Fed Wage Growth Index Recession



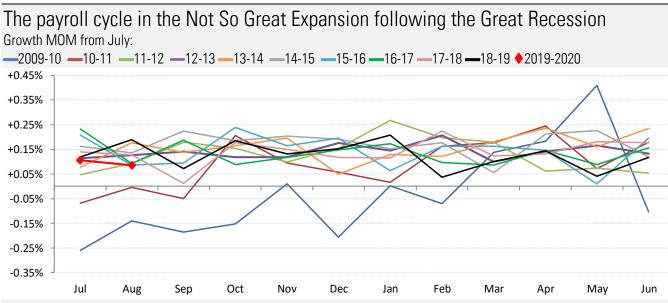
Source: BLS Current Employment Statistics, Atlanta Federal Reserve Bank, TrendMacro calculations

#### The wages of dynamism

YOY wage growth for steady employees, versus those who change jobs Recession



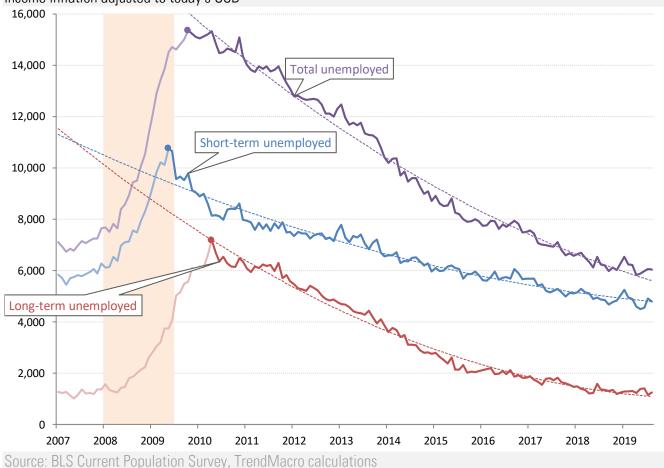
Source: Atlanta Federal Reserve Bank, TrendMacro calculations



Source: BLS Current Population Survey, TrendMacro calculations

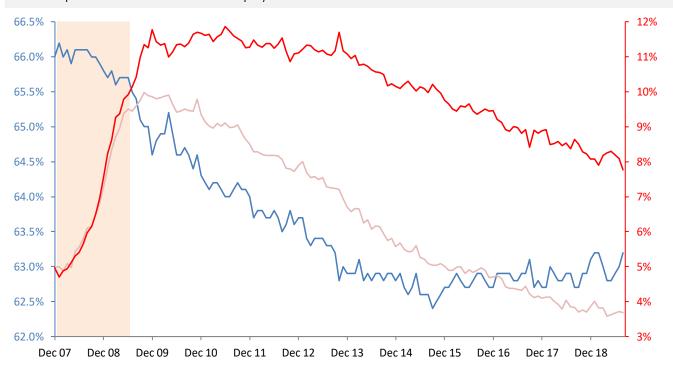
#### How the ultimate jobless recovery became jobful

Unemployment: thousands Short-term = <27 weeks Long-term = >27 weeks Income inflation adjusted to today's USD



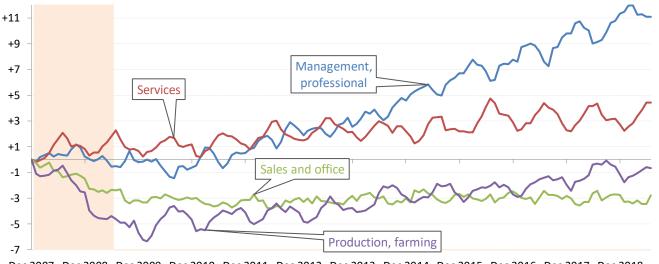
#### — Unemployment rate normalized for participation rate December 2007

Participation rate — Headline unemployment rate — Recession



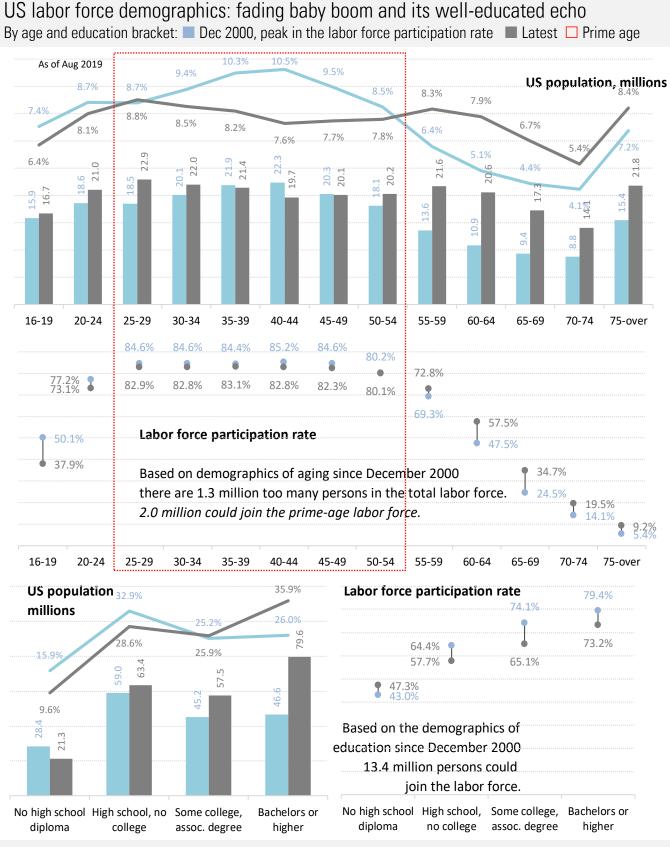
Source: BLS Current Population Survey, TrendMacro calculations

# Winner and losers in the Not So Great Expansion following the Great Recession Change in total payrolls from prior business cycle peak, millions



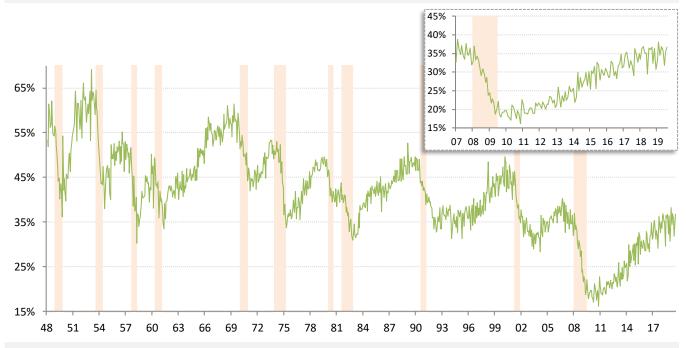
Dec 2007 Dec 2008 Dec 2009 Dec 2010 Dec 2011 Dec 2012 Dec 2013 Dec 2014 Dec 2015 Dec 2016 Dec 2017 Dec 2018

Source: BLS, NBER, TrendMacro calculations



### Monthly job-finding probability (the outflow rate from unemployment)

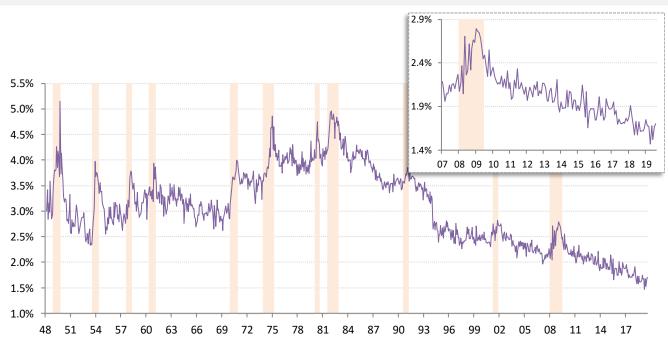
Chance of an unemployed person becoming employed in one month (per Shimer 2005) Recession



Source: BLS Current Population Survey, TrendMacro calculations

#### Monthly job-separation probability (the inflow rate to unemployment)

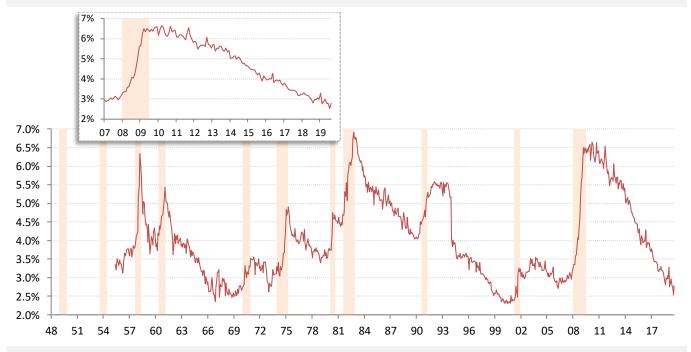
Chance of an employed person becoming unemployed in one month (per Shimer 2005) Recession



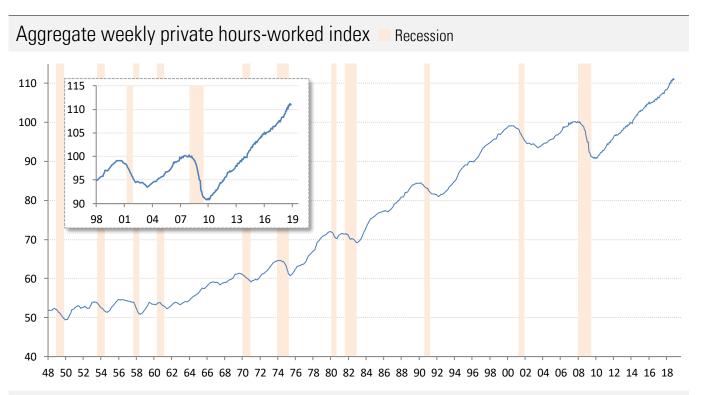
Source: BLS Current Population Survey, TrendMacro calculations

## Involuntary part-time workers as percentage of the employed labor force

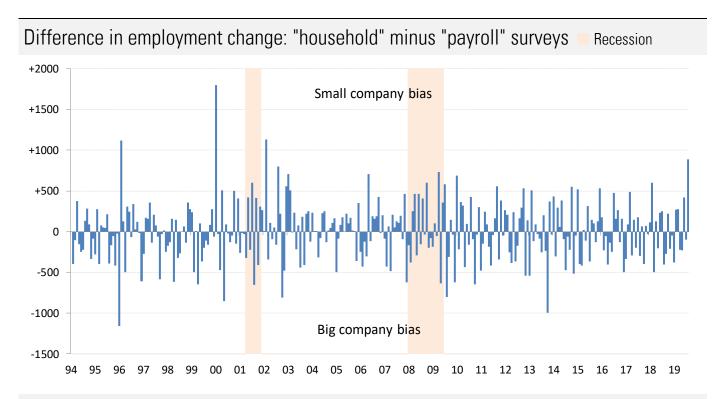
Persons available for full-time work Recession



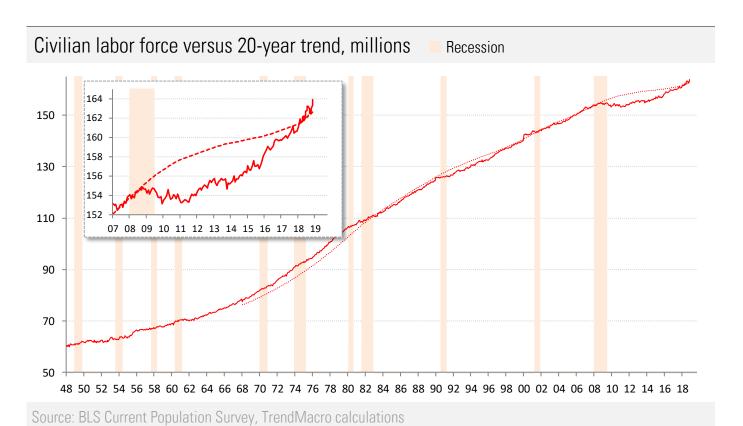
Source: BLS Current Population Survey, TrendMacro calculations

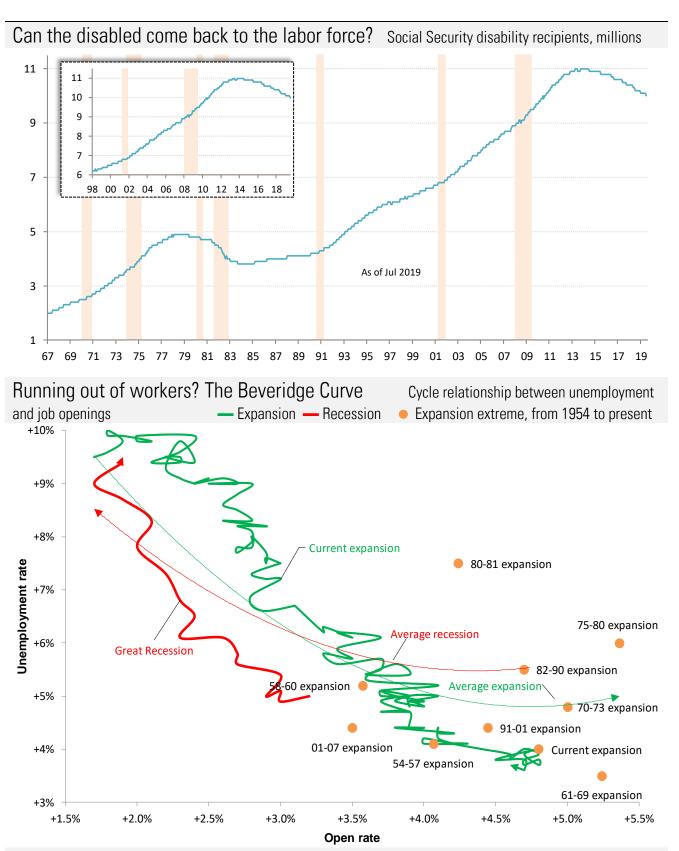


Source: BLS Productivity and Costs (quarterly) and Current Employment Stats (recent monthly), TrendMacro calcs



Source: BLS Current Population Survey and Current Employment Statistics, TrendMacro calculations





Source: BLS Current Population Survey & JOLTS. Pre-2000: Conference Board normalized per <u>Valletta (2005)</u>, TrendMacro calculations