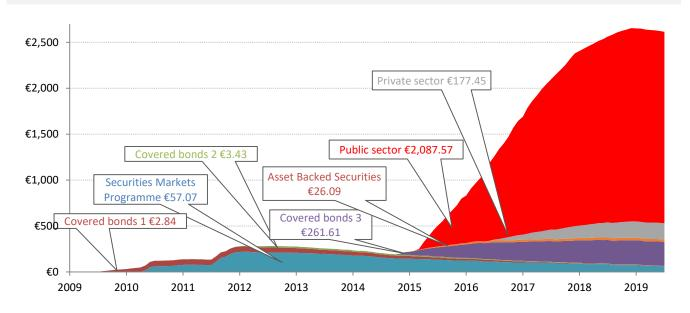
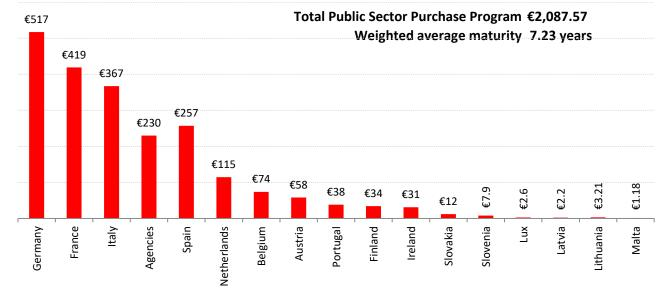


Data Insights: Euro Area Recovery Monitor

Thursday, July 25, 2019

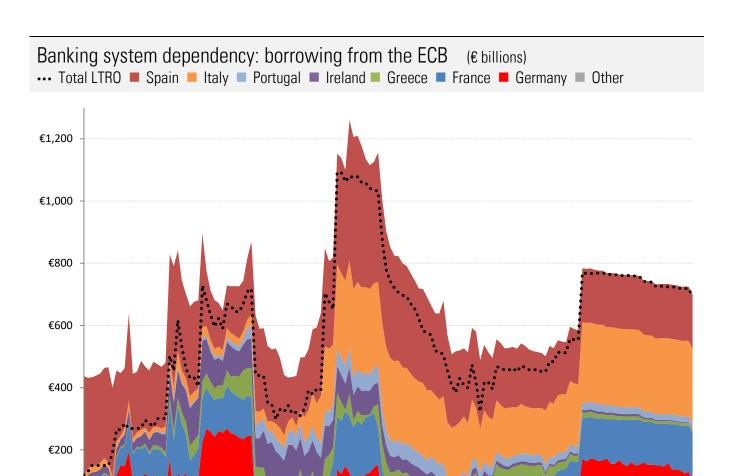
Euro-QE at the end of the road — for now (€ billions)





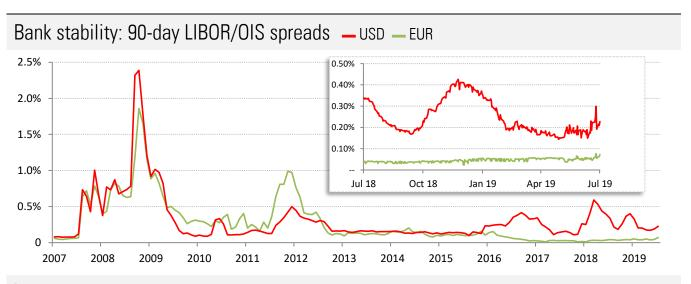
Source: ECB, TrendMacro calculations

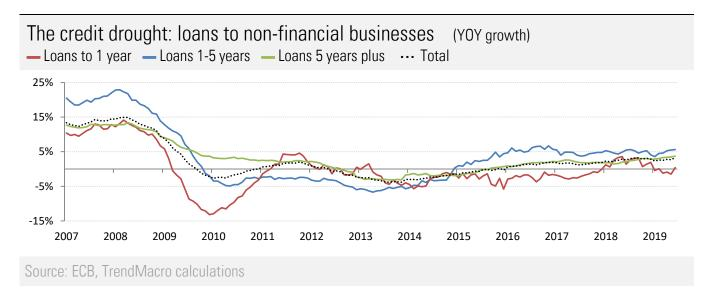
Copyright 2019 Trend Macrolytics LLC. All rights reserved. This document is not to be forwarded to individuals or organizations not authorized by Trend Macrolytics LLC to receive it. For information purposes only; not to be deemed to be recommendations for buying or selling specific securities or to constitute personalized investment advice. Derived from sources deemed to be reliable, but no warranty is made as to accuracy.

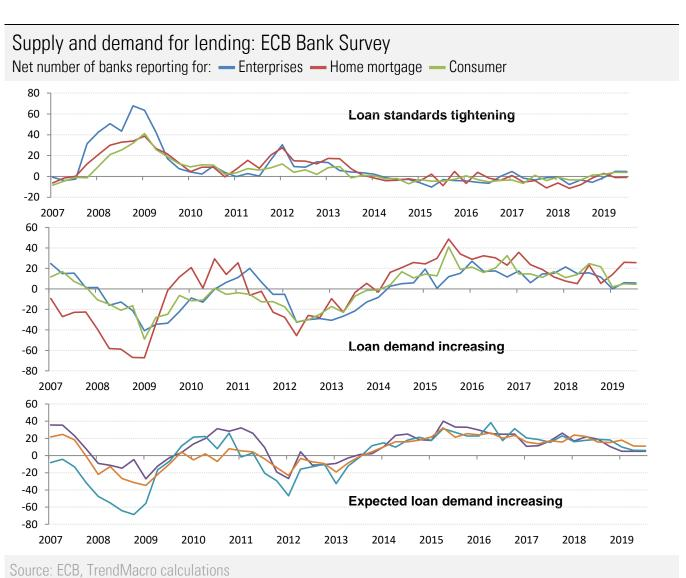


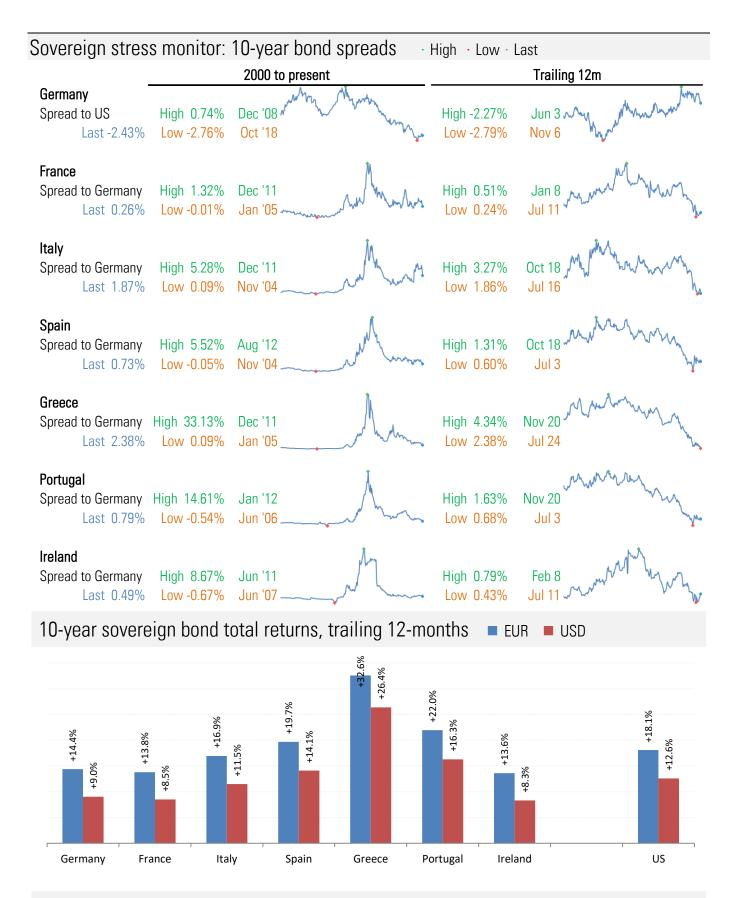
Source: ECB, National central banks, TrendMacro calculations

€0 -





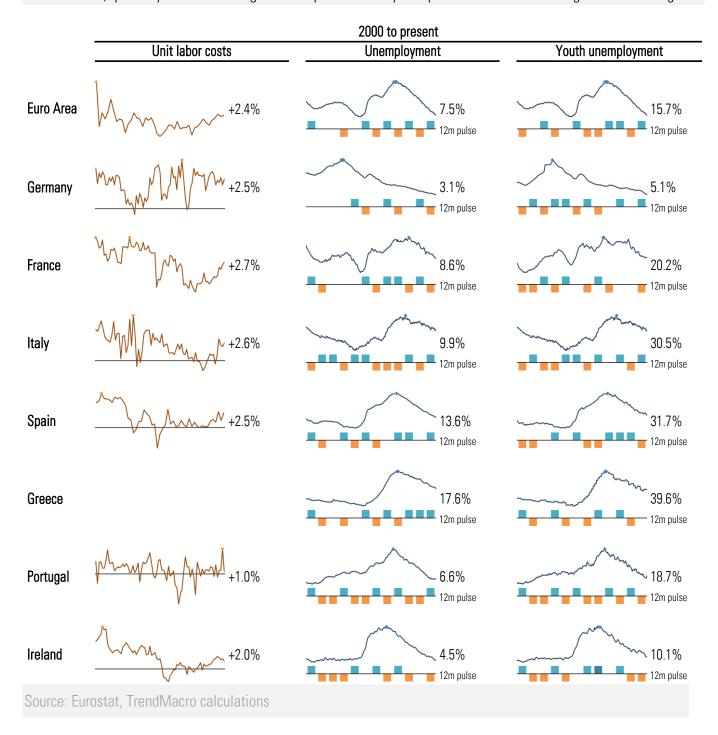




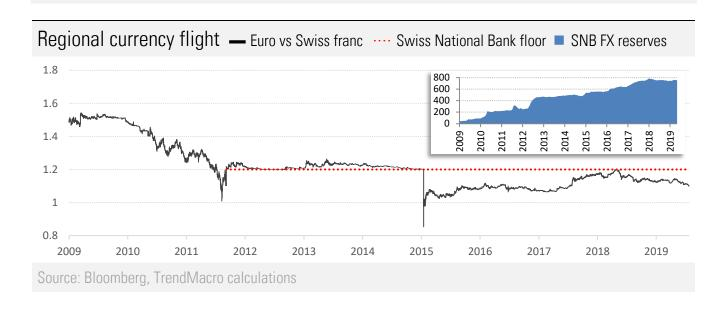
Source: Bloomberg, TrendMacro calculations

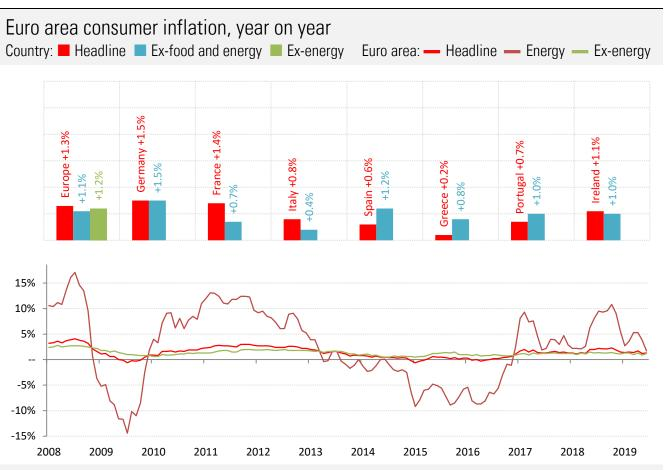
Labor market in intensive care

ULC: Nominal, quarterly YOY UE: · High 12m pulse: monthly ■improvement or ■worsening in rate of change



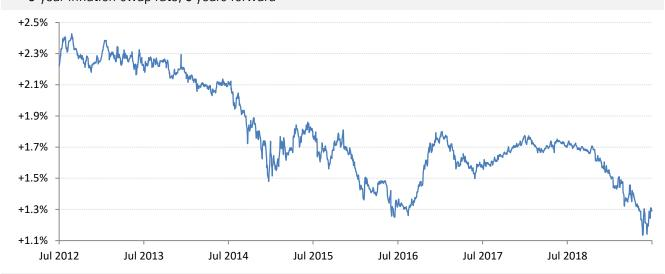
Purchasing Manager Indices							
Manufacturing	Last	Prev	13-month history	Services	Last	Prev	13-month history
Eurozone Jul	46.4	47.6		Eurozone Jul	53.3	53.6	
UK Jun	48.0	49.4		UK Jun	50.2	51.0	
Germany Jul	43.1	45.0		Germany Jul	55.4	55.8	
France Jul	50.0	51.9		France Jul	52.2	52.9	
Italy Jun	48.4	49.7		Italy Jun	54.0	52.6	
Spain Jun	47.9	50.1		Spain Jun	53.6	52.8	
Ireland Jun	49.8	50.4		Ireland Jun	56.9	57.0	
Netherlands Jun	50.7	52.2					
Austria Jun	47.5	48.3					
Greece Jun	52.4	54.2					
Czech Rep Jun	45.9	46.6					
Source: Markit, TrendMacro calculations							





Source: Eurostat, TrendMacro calculations

Draghi's dashboard: swap-implied inflation expectations since "Whatever it takes" — 5-year inflation-swap rate, 5 years forward



Source: Bloomberg, TrendMacro calculations