

## Data Insights: Jobs Friday, July 5, 2019

Today's jobs data	: what you	need to	know
-------------------	------------	---------	------

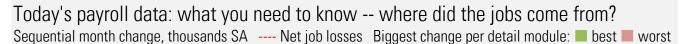
• •	•						
Non-farm payrolls	Change Jun:	+224	Revision May:	-3	Revision Apr:	-8	dalahaa
Private payrolls	Change Jun:	+191	Revision May:	-7	Revision Apr:	-10	dddaa
Employment	Change Jun:	+247					կհերդու
Unemployment	Change Jun:	+87					Light Line
Long -term unemployment	Change Jun:	+32					L. J III
Civilian labor force	Change Jun:	+335	0.46 million abo	ve trend	26.0% of entrants ι	unemployed	արդարա
Unemployment rate	Jun:	3.67%	Change Jun:	+0.05%			
Underemployment rate	Jun:	7.2%	Change Jun:	+0.1%			
Participation rate	Jun:	62.9%	Change Jun:	+0.1%			\
UE adjusted for participation	Jun:	8.2%	Change Jun:	-0.10%			
Average weeks unemployed	Jun:	22.2	Change Jun:	-1.9			
% longterm unemployed	Jun:	23.7%	Change Jun:	+1.3%			
Aggregate hours worked index	Jun:	111.2	Change Jun:	+0.2%	Revision May:	unch	
Average hourly earnings	Jun:	+0.22%	Change Jun:	-0.11%	Revision May:	+0.11%	
Aggregate weekly earnings	Jun:	148.3	Change Jun:	+0.4%	Revision May:	+0.1	,
Monthly job-finding probability	Jun:	31.8%	Change Jun:	-3.9%			
Monthly separation probability	Jun:	1.5%	Change Jun:	-0.2%			$\overline{}$
% involuntary part-time	Jun:	2.8%	Change Jun:	-0.0%			\\\\\\\\\\\\\\\\\\\\\\\\\\\\\\\\\\\\\\
"Household" vs "Payroll" jobs	Change Jun:	+372					<b>ինցու</b> սն

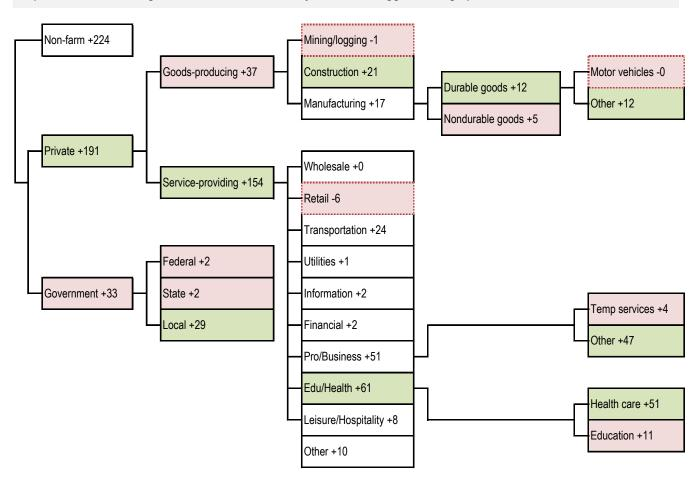
Source: Bureau of Labor Statistics, TrendMacro calculations

#### For more information contact us:

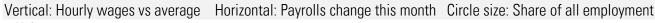
Donald Luskin: 312 273 6766 don@trendmacro.com Thomas Demas: 704 552 3625 tdemas@trendmacro.com

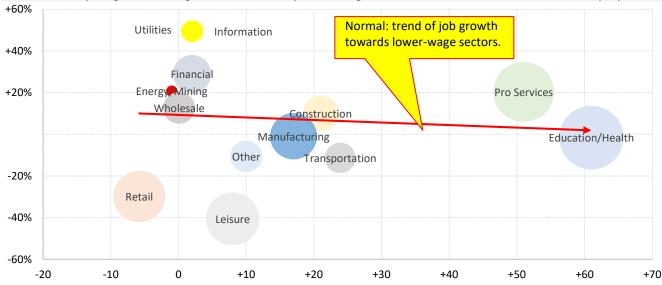
Copyright 2019 Trend Macrolytics LLC. All rights reserved. This document is not to be forwarded to individuals or organizations not authorized by Trend Macrolytics LLC to receive it. For information purposes only; not to be deemed to be recommendations for buying or selling specific securities or to constitute personalized investment advice. Derived from sources deemed to be reliable, but no warranty is made as to accuracy.





#### Where is the pay coming from?





Source: BLS, TrendMacro calculations

#### Solving the wage-growth puzzle

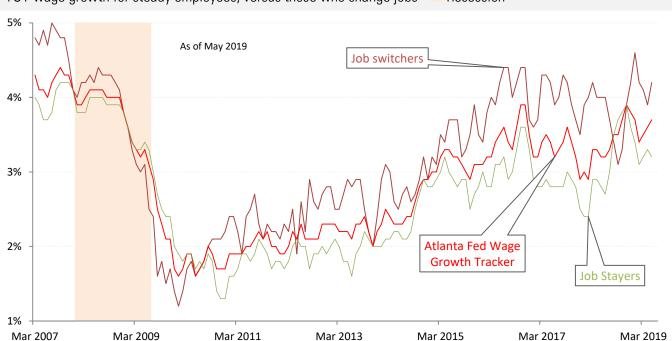
YOY average hourly earnings growth Atlanta Fed Wage Growth Index Recession



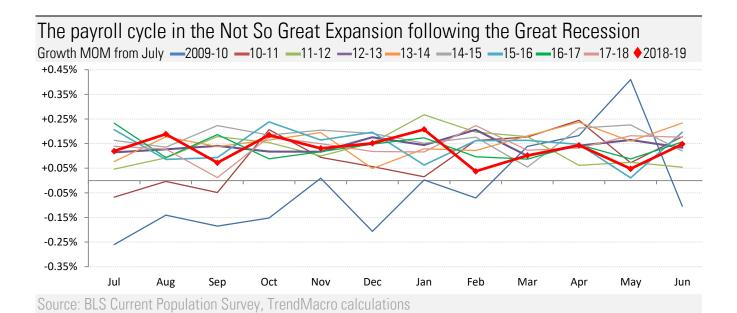
Source: BLS Current Employment Statistics, Atlanta Federal Reserve Bank, TrendMacro calculations

#### The wages of dynamism

YOY wage growth for steady employees, versus those who change jobs Recession

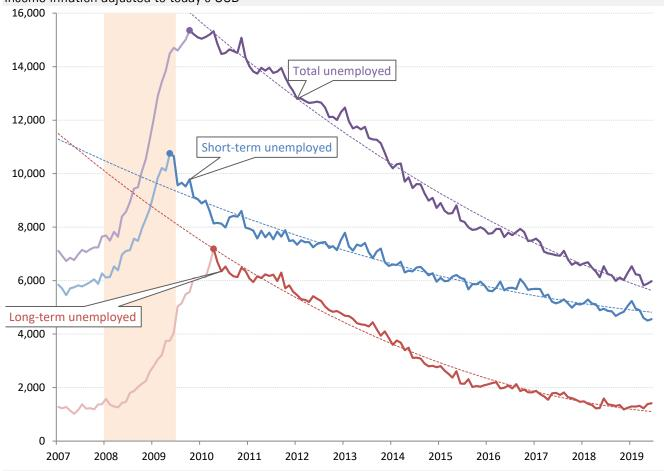


Source: Atlanta Federal Reserve Bank, TrendMacro calculations



#### How the ultimate jobless recovery became jobful

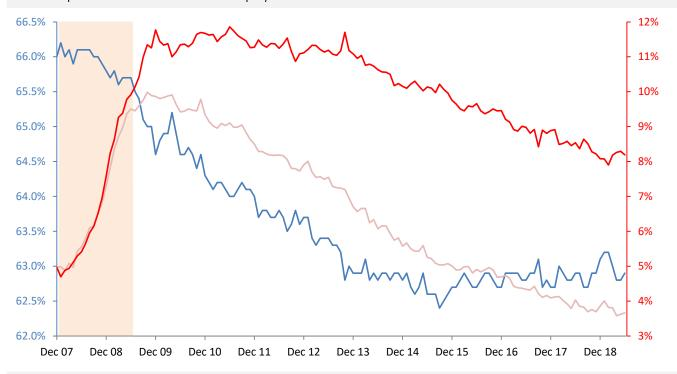
Unemployment: thousands Short-term = <27 weeks Long-term = >27 weeks Income inflation adjusted to today's USD



Source: BLS Current Population Survey, TrendMacro calculations

#### — Unemployment rate normalized for participation rate December 2007

Participation rate — Headline unemployment rate — Recession

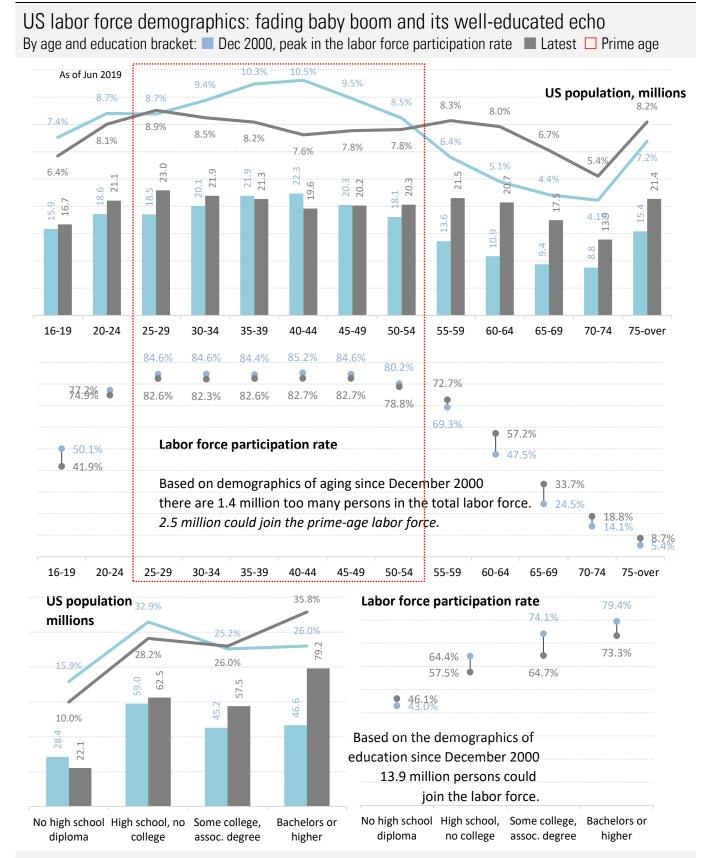


Source: BLS Current Population Survey, TrendMacro calculations

# Winner and losers in the Not So Great Expansion following the Great Recession Change in total payrolls from prior business cycle peak, millions



Source: BLS, NBER, TrendMacro calculations



Source: BLS Current Population Survey, TrendMacro calculations

### Monthly job-finding probability (the outflow rate from unemployment)

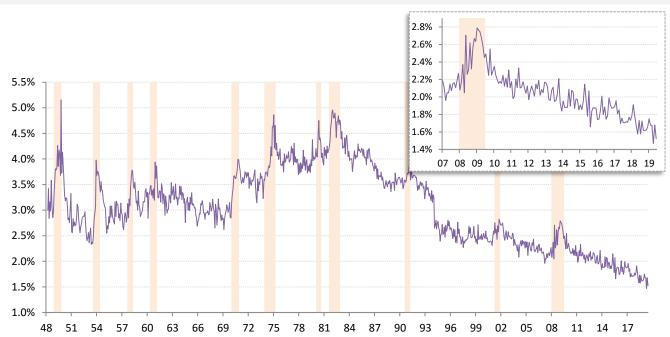
Chance of an unemployed person becoming employed in one month (per Shimer 2005) Recession



Source: BLS Current Population Survey, TrendMacro calculations

#### Monthly job-separation probability (the inflow rate to unemployment)

Chance of an employed person becoming unemployed in one month (per Shimer 2005) Recession



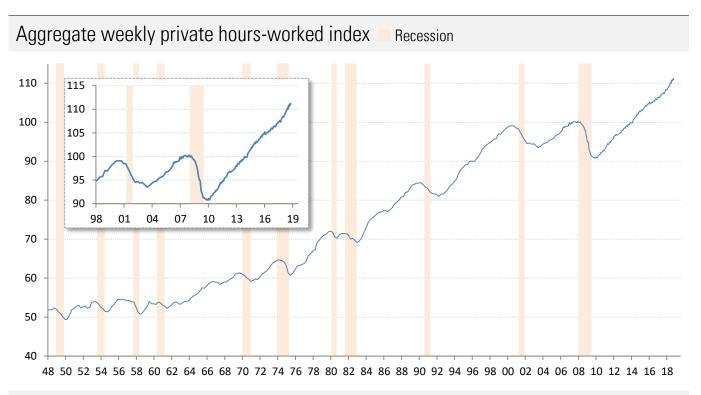
Source: BLS Current Population Survey, TrendMacro calculations

### Involuntary part-time workers as percentage of the employed labor force

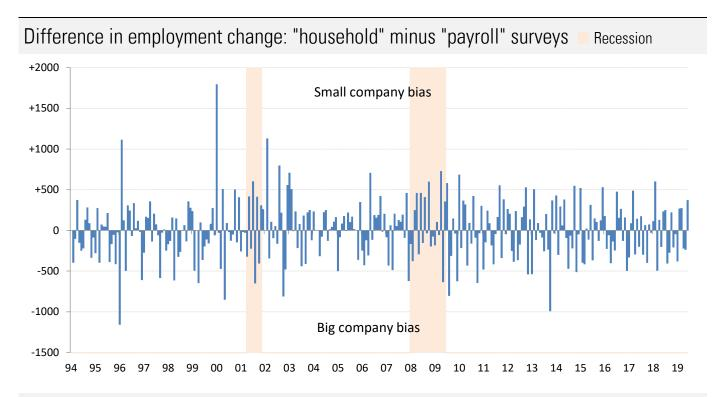
Persons available for full-time work Recession



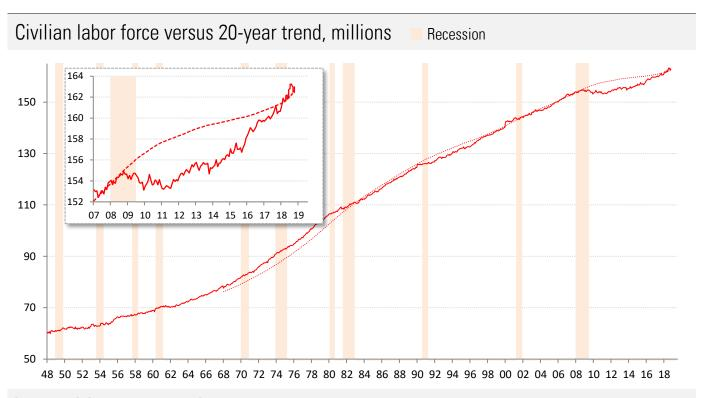
Source: BLS Current Population Survey, TrendMacro calculations

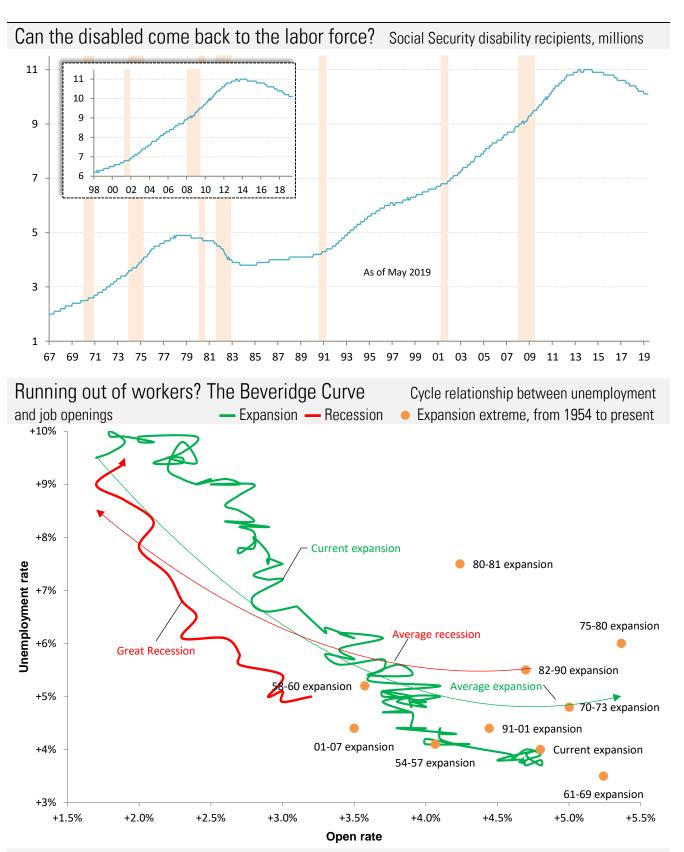


Source: BLS Productivity and Costs (quarterly) and Current Employment Stats (recent monthly), TrendMacro calcs



Source: BLS Current Population Survey and Current Employment Statistics, TrendMacro calculations





Source: BLS Current Population Survey & JOLTS. Pre-2000: Conference Board normalized per <u>Valletta (2005)</u>, TrendMacro calculations