

Data Insights: Jobs

Friday, May 4, 2018

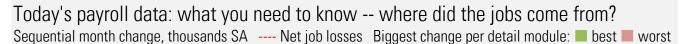
, ,	,					
Non-farm payrolls	Change Apr:	+164	Revision Mar:	+32	Revision Feb: -2	dit link
Private payrolls	Change Apr:	+168	Revision Mar:	+33	Revision Feb: +1	dut.linla
Employment	Change Apr:	+3				عالسرايس
Unemployment	Change Apr:	-239				արկությ
Long -term unemployment	Change Apr:	-231				Ասիունո
Civilian labor force	Change Apr:	-236	0.06 million belo	ow trend	More than all leavers une	employed
Unemployment rate	Apr:	3.93%	Change Apr:	-0.14%		
Underemployment rate	Apr:	7.8%	Change Apr:	-0.2%		
Participation rate	Apr:	62.8%	Change Apr:	-0.1%		
UE adjusted for participation	Apr:	8.6%	Change Apr:	+0.01%		
Average weeks unemployed	Apr:	23.1	Change Apr:	-1.0		
% longterm unemployed	Apr:	20.0%	Change Apr:	-0.3%		
Aggregate hours worked index	Apr:	109.2	Change Apr:	+0.1%	Revision Mar: +0	
Average hourly earnings	Apr:	+0.1%	Change Apr:	-0.1%	Revision Mar: -0.1%	
Aggregate weekly earnings	Apr:	140.1	Change Apr:	+0.3%	Revision Mar: -0.1	•
Monthly job-finding probability	Apr:	35.7%	Change Apr:	-0.2%		
Monthly separation probability	Apr:	1.7%	Change Apr:	-0.1%		<u></u>
% involuntary part-time	Apr:	3.2%	Change Apr:	-0.0%		
"Household" vs "Payroll" jobs	Change Apr:	+275				արերի

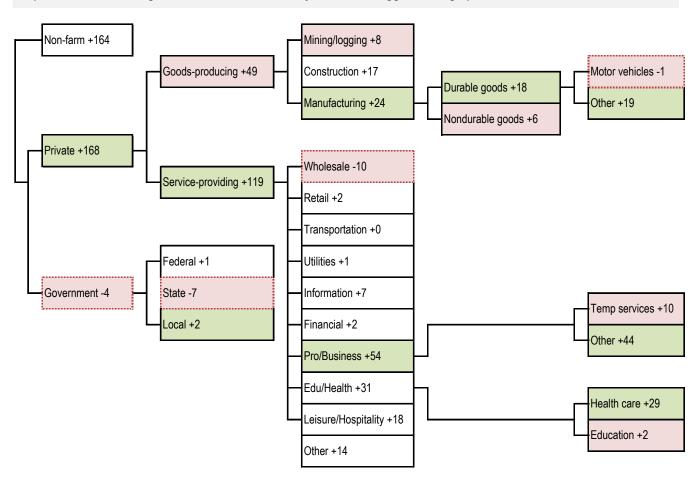
Source: Bureau of Labor Statistics, TrendMacro calculations

For more information contact us:

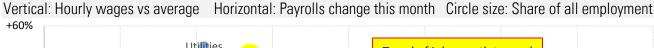
Donald Luskin: 312 273 6766 don@trendmacro.com
Thomas Demas: 704 552 3625 tdemas@trendmacro.com

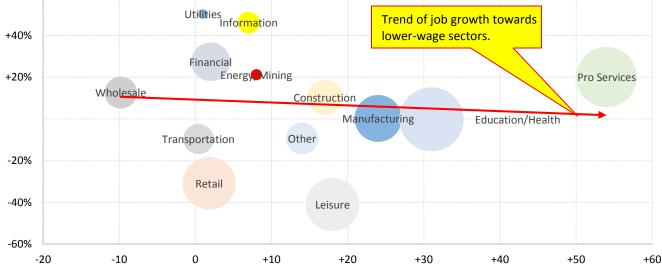
Copyright 2018 Trend Macrolytics LLC. All rights reserved. This document is not to be forwarded to individuals or organizations not authorized by Trend Macrolytics LLC to receive it. For information purposes only; not to be deemed to be recommendations for buying or selling specific securities or to constitute personalized investment advice. Derived from sources deemed to be reliable, but no warranty is made as to accuracy.



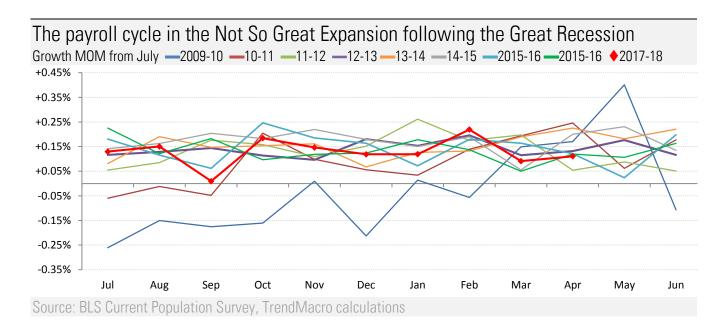


Where is the pay coming from?



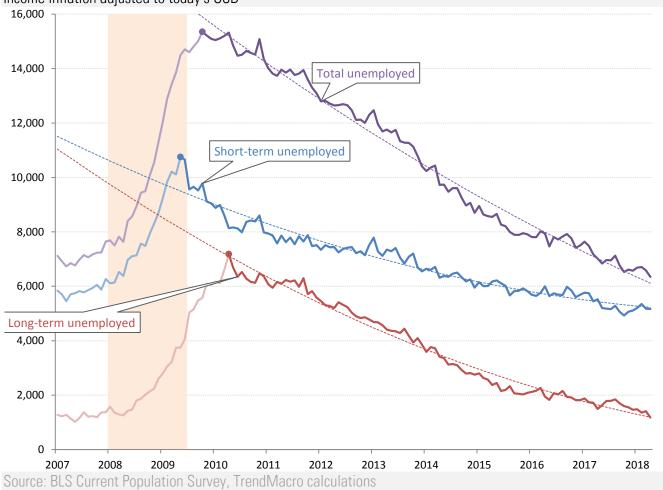


Source: BLS, TrendMacro calculations



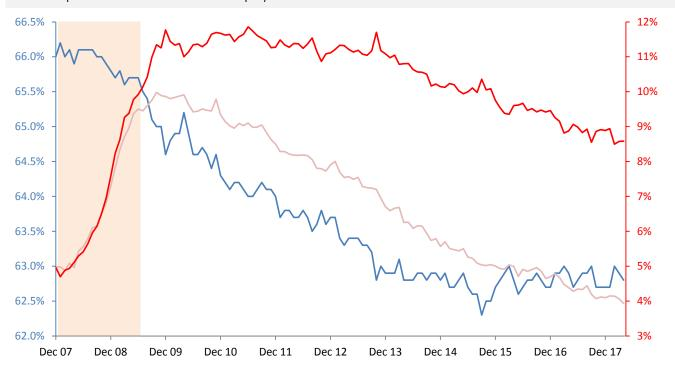
The ultimate jobless recovery is becoming jobful

Unemployment: thousands Short-term = <27 weeks Long-term = >27 weeks Income inflation adjusted to today's USD



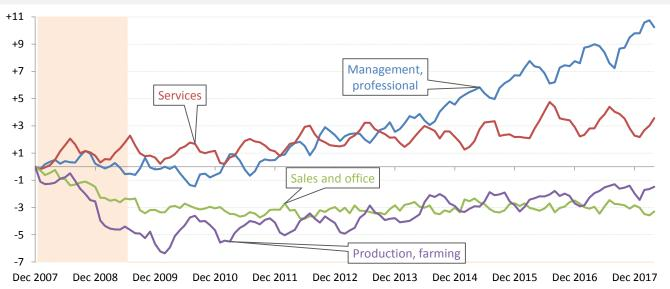
— Unemployment rate normalized for participation rate December 2007

- Participation rate - Headline unemployment rate Recession



Source: BLS Current Population Survey, TrendMacro calculations

Winner and losers in the Not So Great Expansion following the Great Recession Change in total payrolls from prior business cycle peak, millions



Source: BLS, NBER, TrendMacro calculations



Source: BLS Current Population Survey, TrendMacro calculations

Monthly job-finding probability (the outflow rate from unemployment)

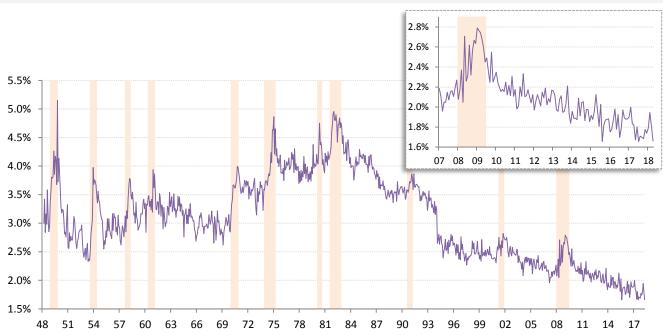
Chance of an unemployed person becoming employed in one month (per Shimer 2005) Recession



Source: BLS Current Population Survey, TrendMacro calculations

Monthly job-separation probability (the inflow rate to unemployment)

Chance of an employed person becoming unemployed in one month (per Shimer 2005) Recession



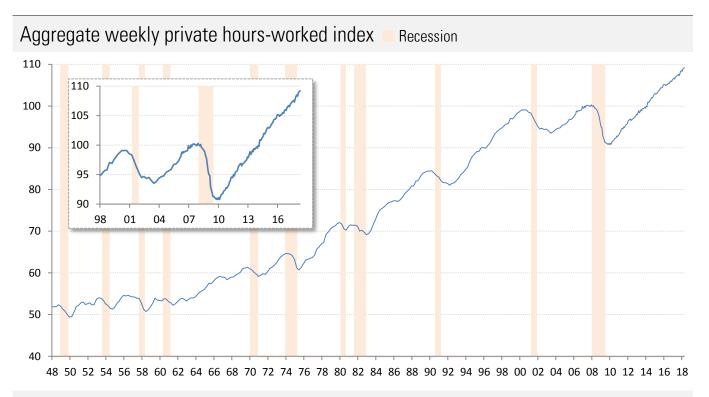
Source: BLS Current Population Survey, TrendMacro calculations

Involuntary part-time workers as percentage of the employed labor force

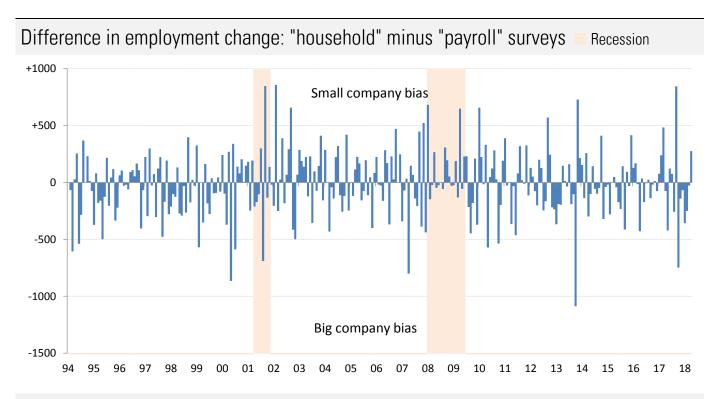
Persons available for full-time work Recession



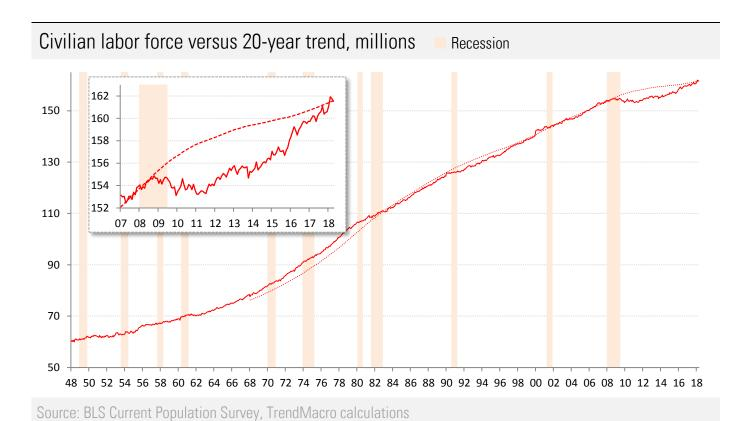
Source: BLS Current Population Survey, TrendMacro calculations

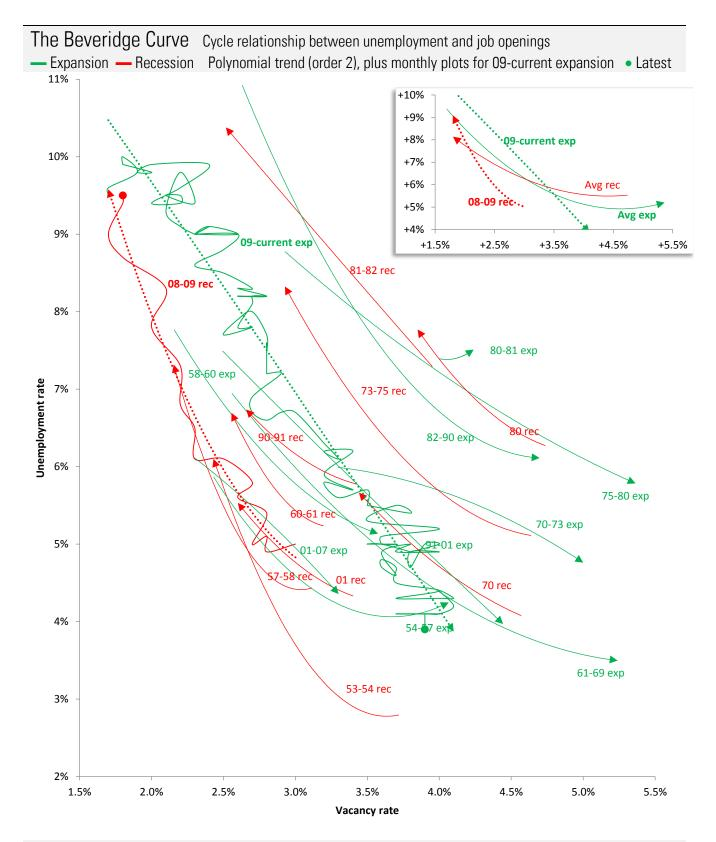


Source: BLS Productivity and Costs (quarterly) and Current Employment Stats (recent monthly), TrendMacro calcs



Source: BLS Current Population Survey and Current Employment Statistics, TrendMacro calculations





Source: BLS Current Population Survey & JOLTS. Pre-2000:Conference Board normalized per <u>Valletta (2005)</u>, TrendMacro calculations