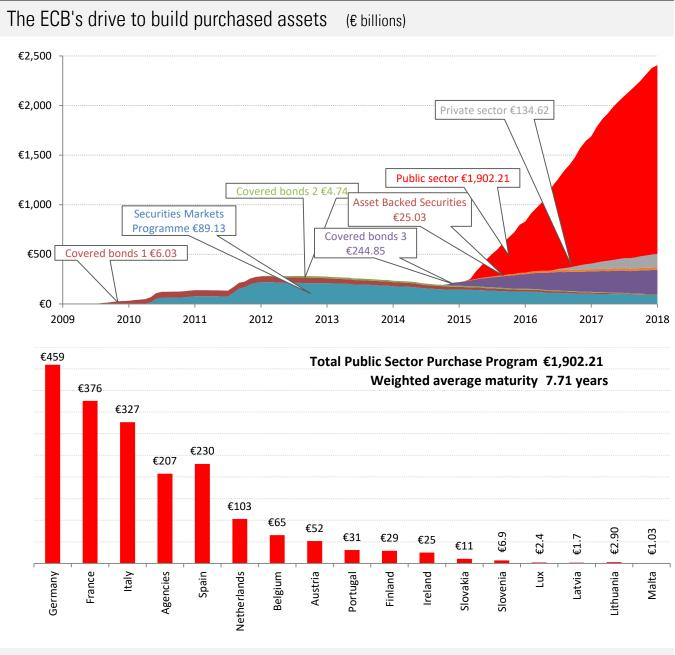


Trend Macrolytics, LLC Donald Luskin, Chief Investment Officer Thomas Demas, Managing Director Michael Warren, Energy Strategist

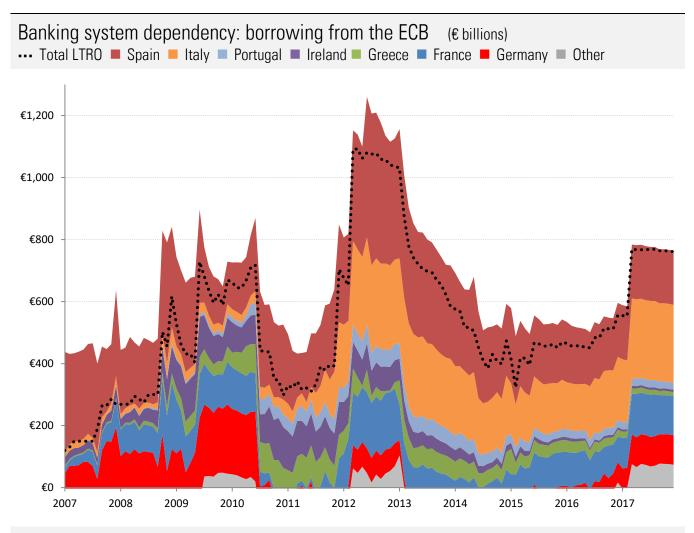
## Data Insights: Euro Area Recovery Monitor

Thursday, January 25, 2018

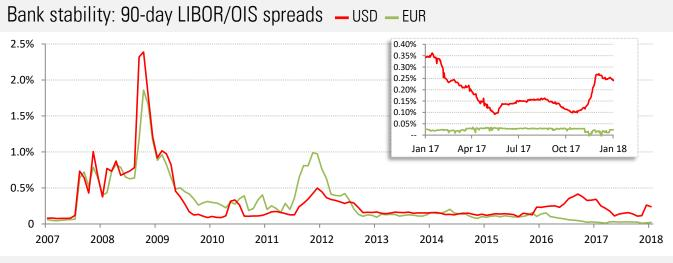


Source: ECB, TrendMacro calculations

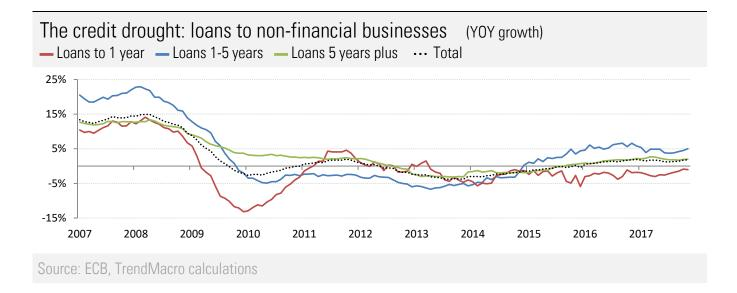
Copyright 2018 Trend Macrolytics LLC. All rights reserved. This document is not to be forwarded to individuals or organizations not authorized by Trend Macrolytics LLC to receive it. For information purposes only; not to be deemed to be recommendations for buying or selling specific securities or to constitute personalized investment advice. Derived from sources deemed to be reliable, but no warranty is made as to accuracy.

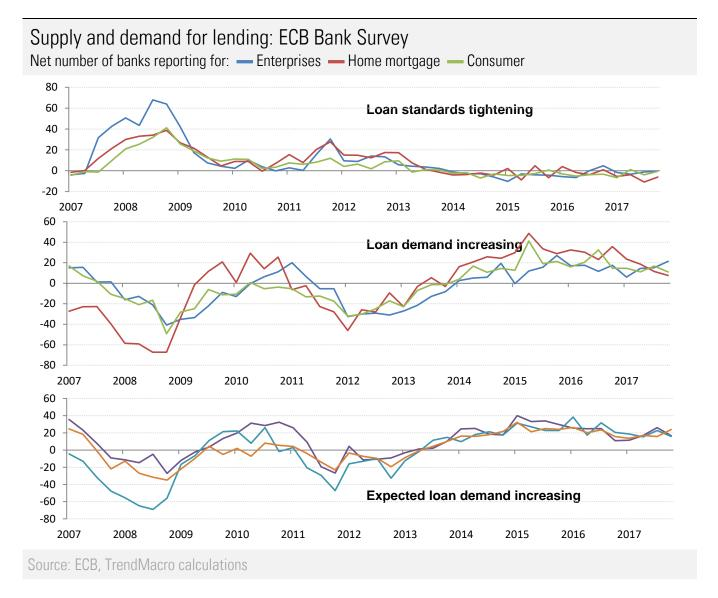


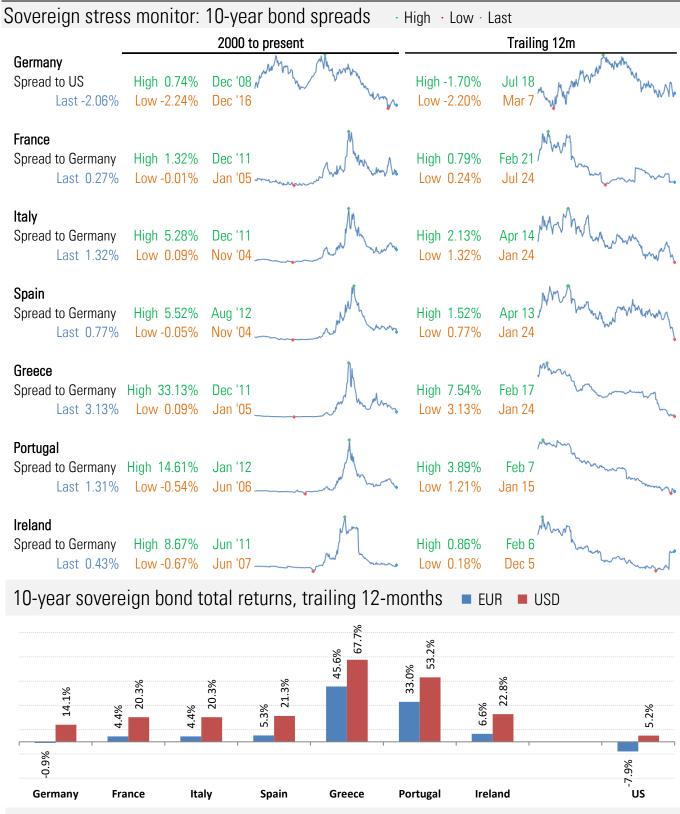
Source: ECB, National central banks, TrendMacro calculations



Source: Bloomberg, TrendMacro calculations



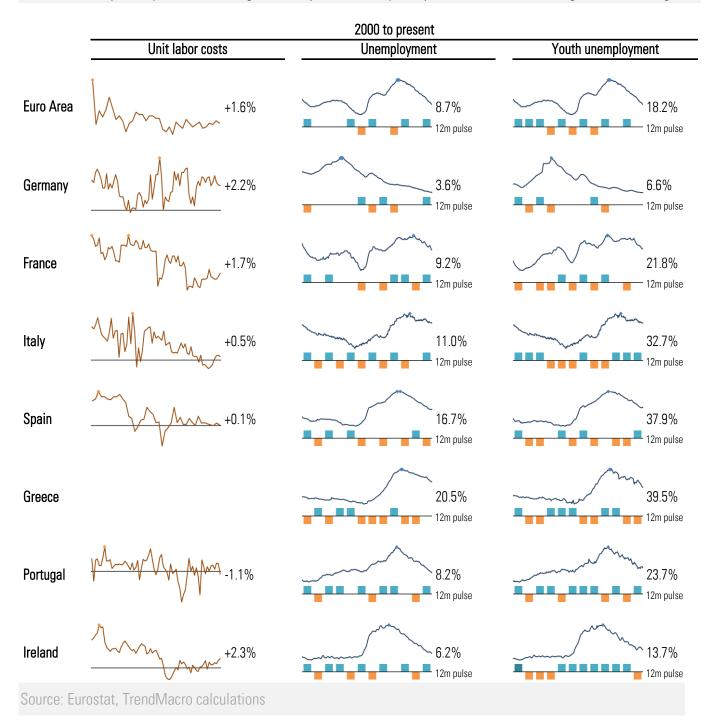




Source: Bloomberg, TrendMacro calculations

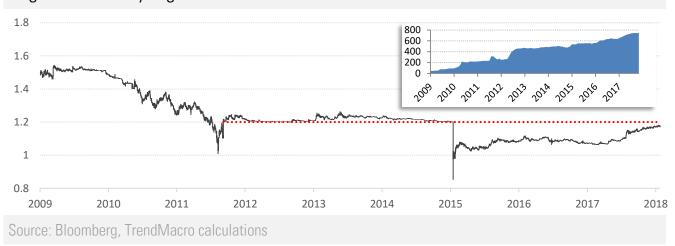
## Labor market in intensive care

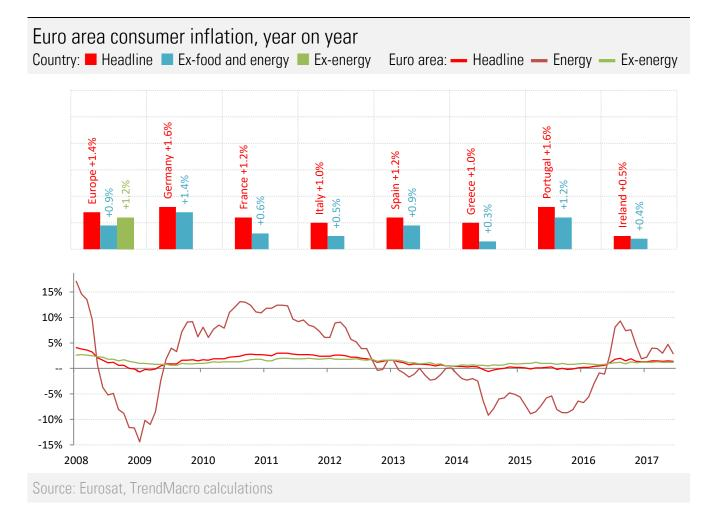
ULC: Nominal, quarterly YOY UE: · High 12m pulse: monthly improvement or improvement or in rate of change



Purchasing Manager Indices							
Manufacturing	Last	Prev	13-month history	Services	Last	Prev	13-month history
Eurozone Jan	59.6	60.6		Eurozone Jan	57.6	56.6	
UK Dec	56.3	58.2		UK Dec	54.2	53.8	
Germany Jan	61.2	63.3		Germany Jan	57.0	55.8	$\sum $
France Jan	58.1	58.8		France Jan	59.3	59.1	
Italy Dec	57.4	58.3	$\overline{}$	Italy Dec	52.4	54.1	
Spain Dec	55.8	56.1	$\sim$	Spain Dec	54.6	54.4	
Ireland Dec	59.1	58.1		Ireland Dec	60.4	56.0	$\bigwedge \bigvee$
Netherlands Dec	62.2	62.4					
Austria Dec	64.3	61.9					
Greece Dec	53.1	52.2	$\sim$				
Czech Rep Dec	59.8	58.7					
Source: Markit, TrendMacro calculations							

## Regional currency flight — Euro vs Swiss franc … Swiss National Bank floor SNB FX reserves





Draghi's dashboard: swap-implied inflation expectations since "Whatever it takes" - 5-year inflation-swap rate, 5 years forward



Source: Bloomberg, TrendMacro calculations