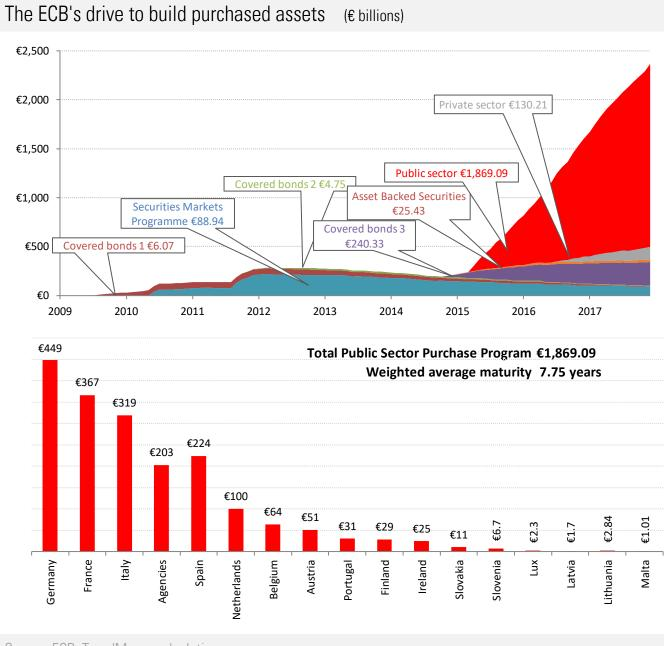


Trend Macrolytics, LLC Donald Luskin, Chief Investment Officer Thomas Demas, Managing Director Michael Warren, Energy Strategist

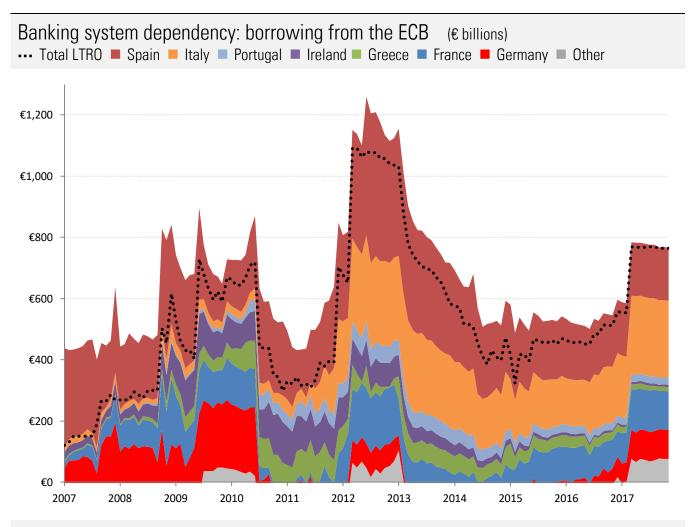
Data Insights: Euro Area Recovery Monitor

Thursday, December 14, 2017

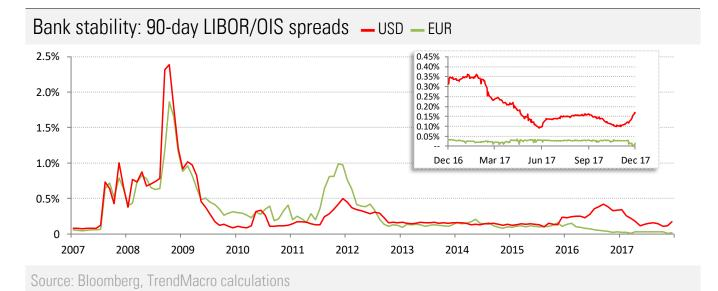


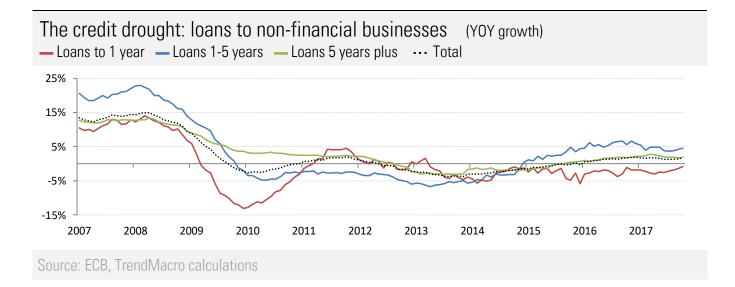
Source: ECB, TrendMacro calculations

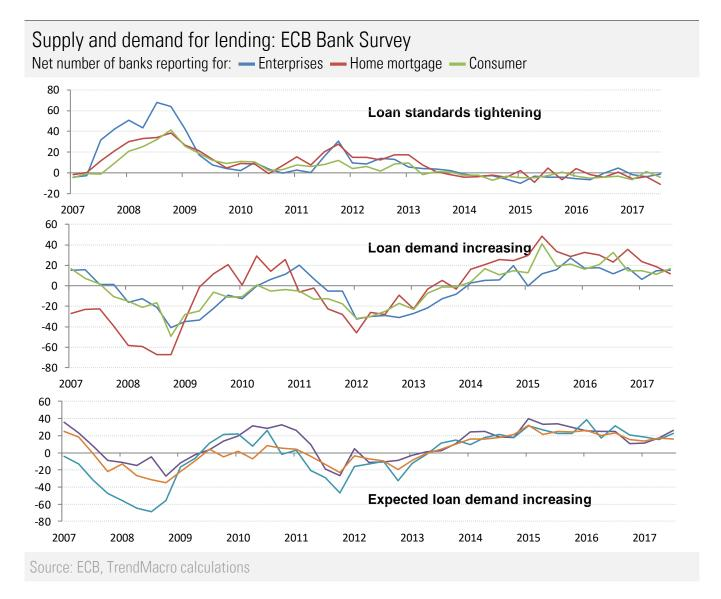
Copyright 2017 Trend Macrolytics LLC. All rights reserved. This document is not to be forwarded to individuals or organizations not authorized by Trend Macrolytics LLC to receive it. For information purposes only; not to be deemed to be recommendations for buying or selling specific securities or to constitute personalized investment advice. Derived from sources deemed to be reliable, but no warranty is made as to accuracy.

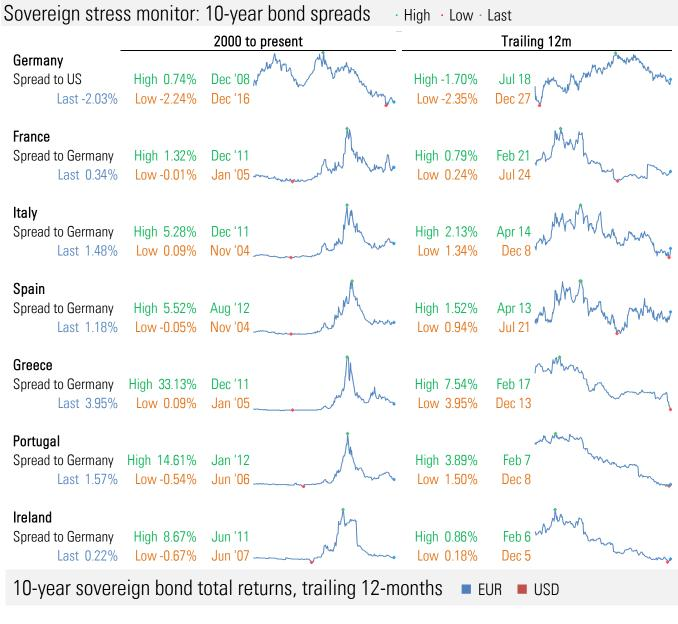


Source: ECB, National central banks, TrendMacro calculations





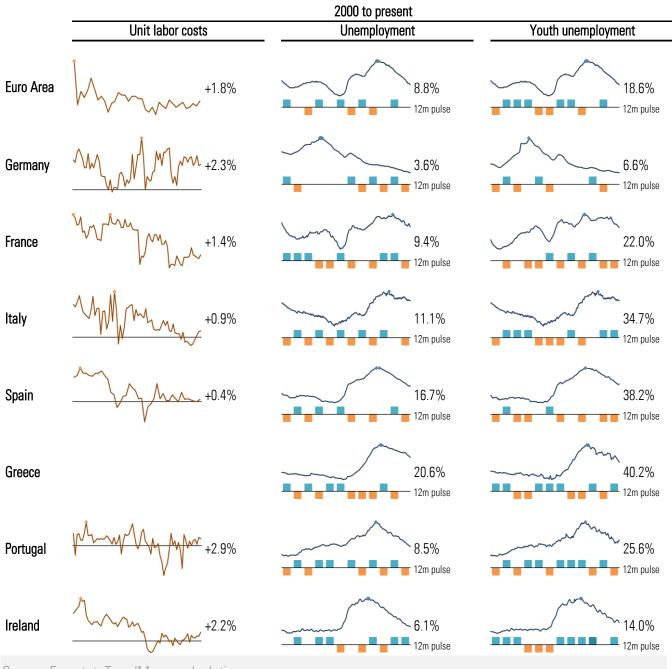






Labor market in intensive care

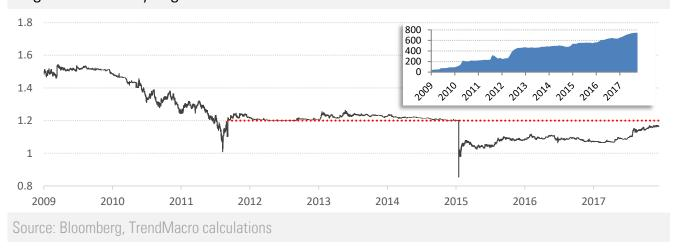
ULC: Nominal, quarterly YOY UE: · High 12m pulse: monthly **=**improvement or **=**worsening in rate of change

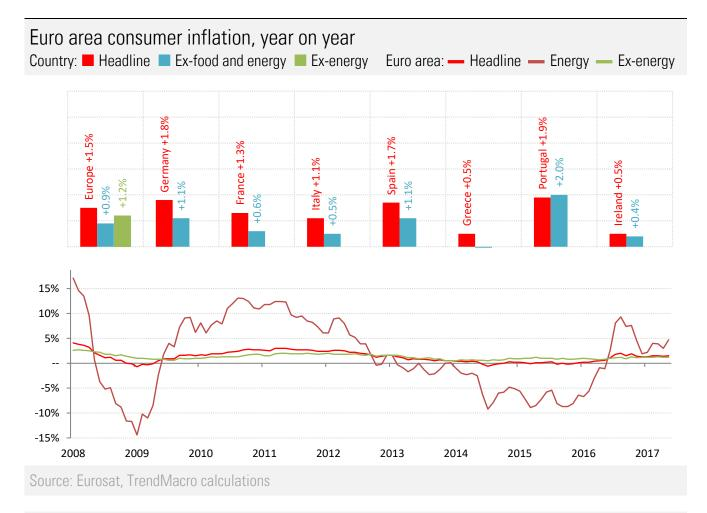


Source: Eurostat, TrendMacro calculations

Purchasing Manager Indices							
Manufacturing	Last	Prev	13-month history	Services	Last	Prev	13-month history
Eurozone Nov	60.1	58.5		Eurozone Nov	56.2	55.0	
UK Nov	58.2	56.6	~~~	UK Nov	53.8	55.6	$\widehat{}$
Germany Nov	62.5	60.6		Germany Nov	54.3	54.7	
France Nov	57.7	56.1	\sim	France Nov	60.4	57.3	
Italy Nov	58.3	57.8		Italy Nov	52.3	52.4	
Spain Nov	56.1	55.8	\sim	Spain Nov	54.4	54.6	<u> </u>
Ireland Nov	58.1	54.4	\bigwedge	Ireland Nov	56.0	57.5	
Netherlands Nov	62.4	60.4	\sim				
Austria Nov	61.9	59.4					
Greece Nov	52.2	52.1					
Czech Rep Nov	58.7	58.5					
Source: Markit, TrendMacro calculations							

Regional currency flight — Euro vs Swiss franc … Swiss National Bank floor SNB FX reserves





Draghi's dashboard: swap-implied inflation expectations since "Whatever it takes" - 5-year inflation-swap rate, 5 years forward



Source: Bloomberg, TrendMacro calculations