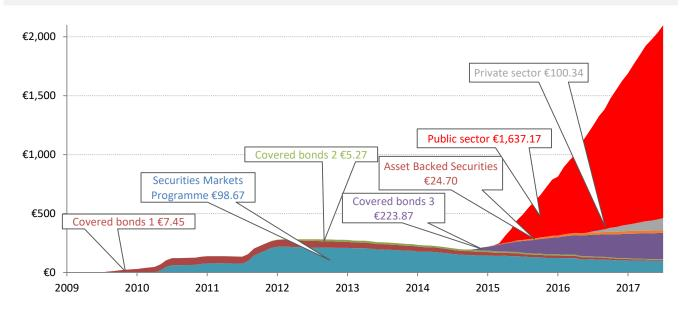
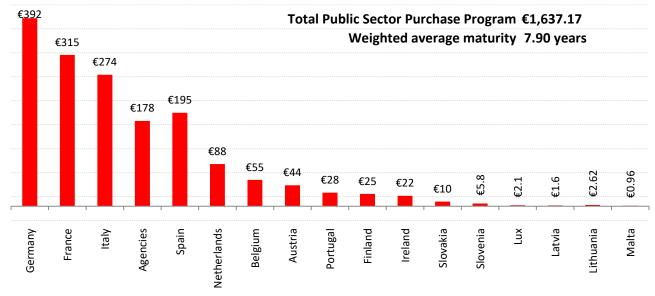


Data Insights: Euro Area Recovery Monitor

Thursday, July 20, 2017

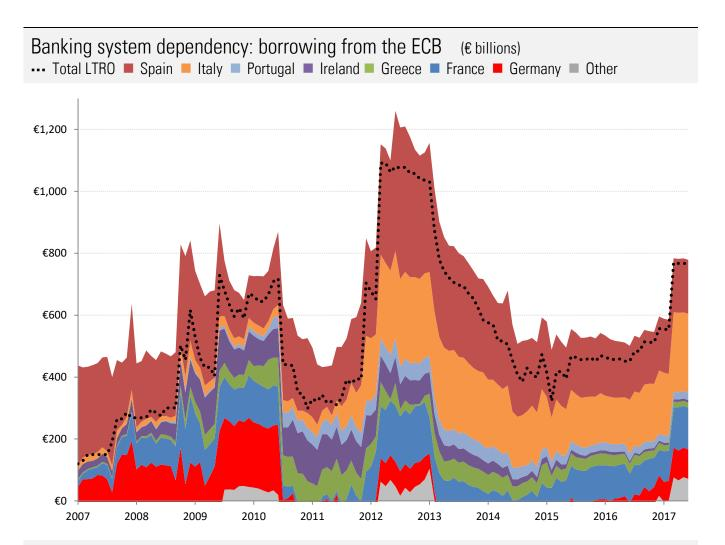
The ECB's drive to build purchased assets (€ billions)



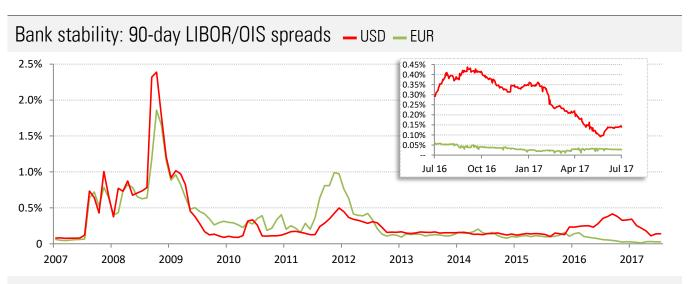


Source: ECB, TrendMacro calculations

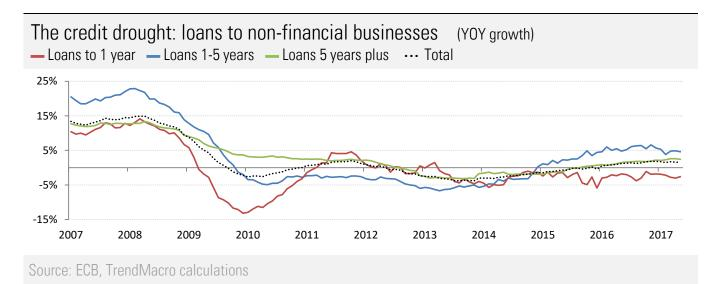
Copyright 2017 Trend Macrolytics LLC. All rights reserved. This document is not to be forwarded to individuals or organizations not authorized by Trend Macrolytics LLC to receive it. For information purposes only; not to be deemed to be recommendations for buying or selling specific securities or to constitute personalized investment advice. Derived from sources deemed to be reliable, but no warranty is made as to accuracy.

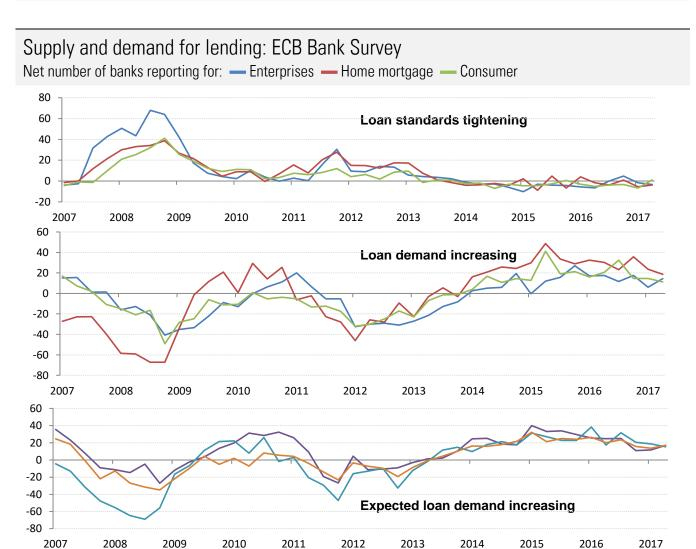


Source: ECB, National central banks, TrendMacro calculations

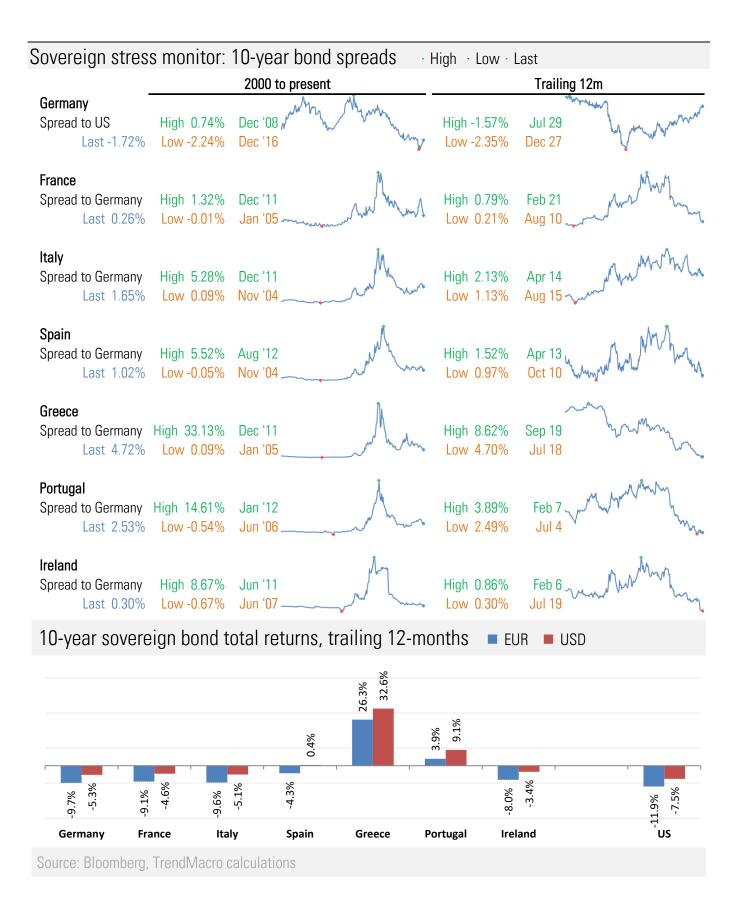


Source: Bloomberg, TrendMacro calculations



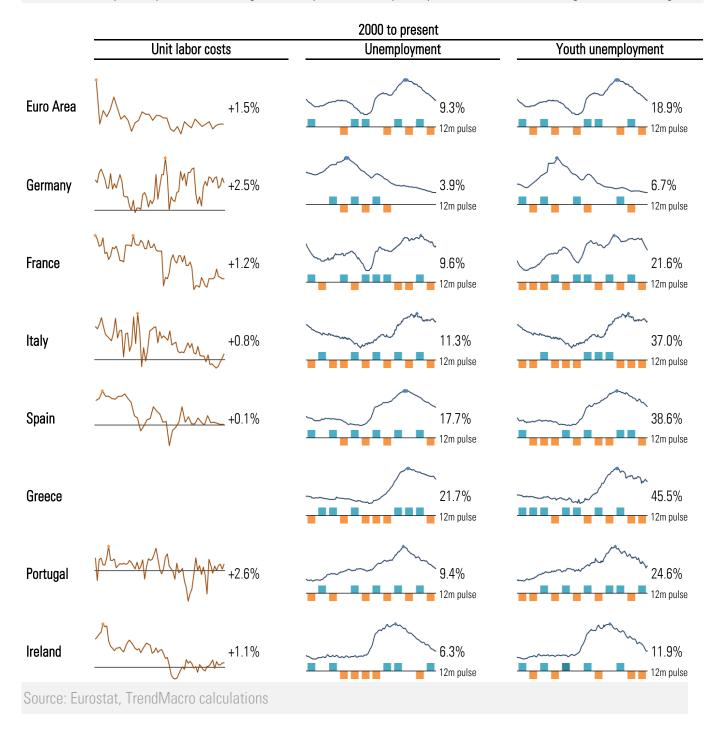


Source: ECB, TrendMacro calculations



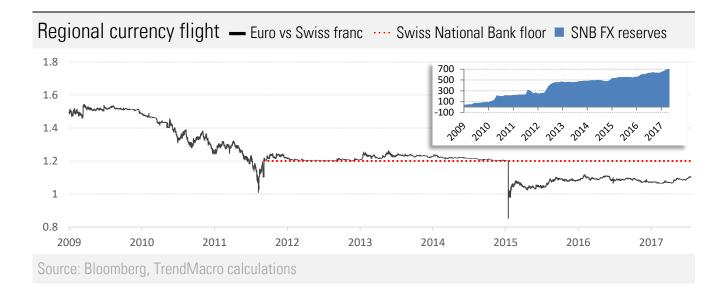
Labor market in intensive care

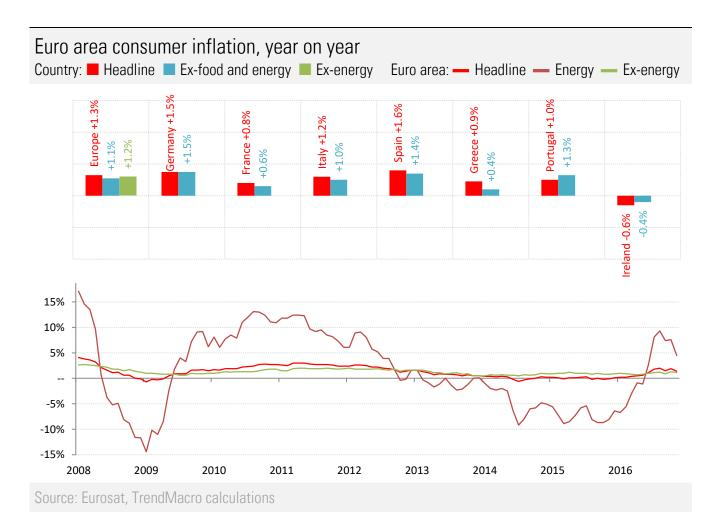
ULC: Nominal, quarterly YOY UE: · High 12m pulse: monthly ■improvement or ■worsening in rate of change



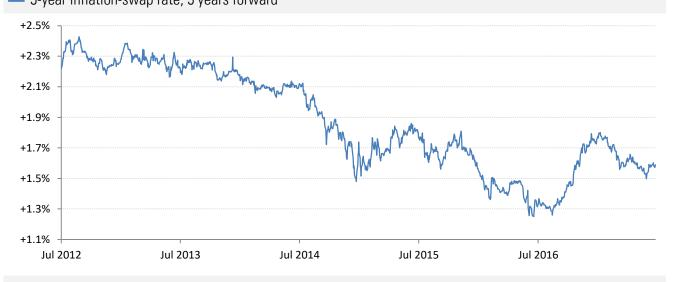
Purchasing Manager Indices							
Manufacturing	Last	Prev	13-month history	Services	Last	Prev	13-month history
Eurozone Jun	57.4	57.0		Eurozone Jun	55.4	56.3	
UK Jun	54.3	56.3		UK Jun	53.4	53.8	
Germany Jun	59.6	59.5		Germany Jun	54.0	55.4	
France Jun	54.8	53.8		France Jun	56.9	57.2	
Italy Jun	55.2	55.1		Italy Jun	52.0	52.3	
Spain Jun	54.7	55.4		Spain Jun	58.3	57.3	\\\\\\\\\\\\\\\\\\\\\\\\\\\\\\\\\\\\\\
Ireland Jun	56.0	55.9		Ireland Jun	57.6	59.5	
Netherlands Jun	58.6	57.6					
Austria Jun	60.7	58.0					
Greece Jun	50.5	49.6					
Czech Rep Jun	56.4	56.4					

Source: Markit, TrendMacro calculations





Draghi's dashboard: swap-implied inflation expectations since "Whatever it takes" — 5-year inflation-swap rate, 5 years forward



Source: Bloomberg, TrendMacro calculations