

Data Insights: Jobs

Friday, May 5, 2017

Today's jobs data: what you need to know						
Non-farm payrolls	Change Apr:	+211	Revision Mar:	-19	Revision Feb: +13	Milanti.i
Private payrolls	Change Apr:	+194	Revision Mar:	-12	Revision Feb: +1	Hdadla
Employment	Change Apr:	+156				باليبيالي
Unemployment	Change Apr:	-146				$A_{p,n}(a_n,a_n)$
Long -term unemployment	Change Apr:	-166				- փ-բ
Civilian labor force	Change Apr:	+12	4.72 million below trend		More than all entrants employed	Thumbs.
Unemployment rate	Apr:	4.40%	Change Apr:	-0.09%		
Underemployment rate	Apr:	8.6%	Change Apr:	-0.3%		
Participation rate	Apr:	62.9%	Change Apr:	-0.1%		
UE adjusted for participation	Apr:	8.9%	Change Apr:	+0.06%		
Average weeks unemployed	Apr:	24.1	Change Apr:	-1.2		
% longterm unemployed	Apr:	22.6%	Change Apr:	-0.7%		
Aggregate hours worked index	Apr:	106.8	Change Apr:	+0.5%	Revision Mar: -0	
Average hourly earnings	Apr:	+0.3%	Change Apr:	+0.2%	Revision Mar: -0.1%	
Aggregate weekly earnings	Apr:	133.7	Change Apr:	+0.7%	Revision Mar: -0.1	
Monthly job-finding probability	Apr:	34.4%	Change Apr:	-0.9%		
Monthly separation probability	Apr:	1.9%	Change Apr:	-0.0%		
% involuntary part-time	Apr:	3.4%	Change Apr:	-0.2%		
	I		1			

Source: Bureau of Labor Statistics, TrendMacro calculations

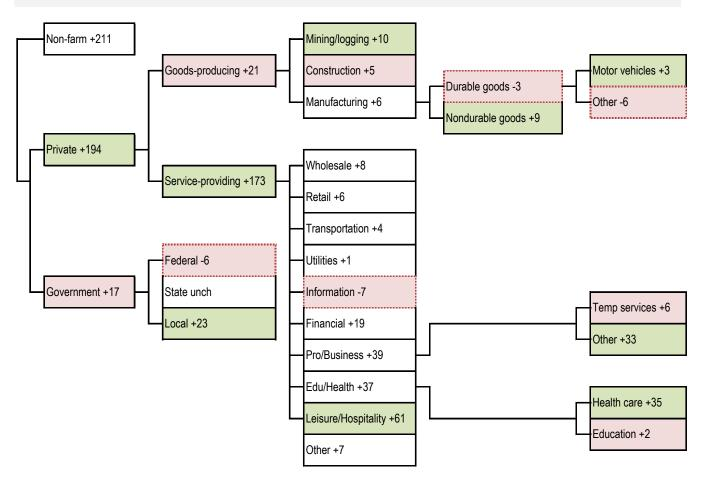
For more information contact us:

"Household" vs "Payroll" jobs Change Apr:

Donald Luskin: 312 273 6766 don@trendmacro.com
Thomas Demas: 704 552 3625 tdemas@trendmacro.com

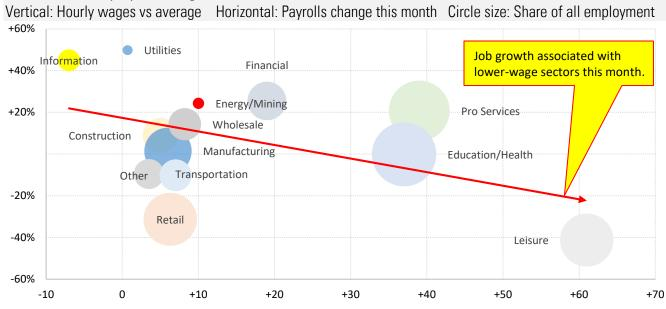
Copyright 2017 Trend Macrolytics LLC. All rights reserved. This document is not to be forwarded to individuals or organizations not authorized by Trend Macrolytics LLC to receive it. For information purposes only; not to be deemed to be recommendations for buying or selling specific securities or to constitute personalized investment advice. Derived from sources deemed to be reliable, but no warranty is made as to accuracy.

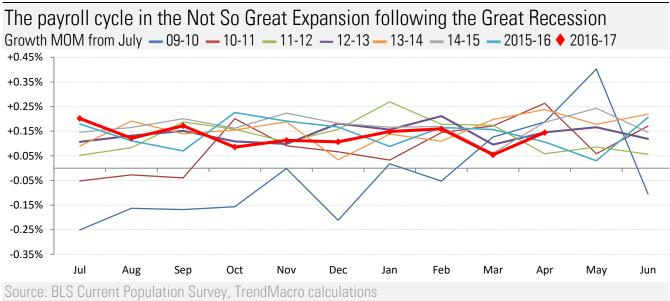


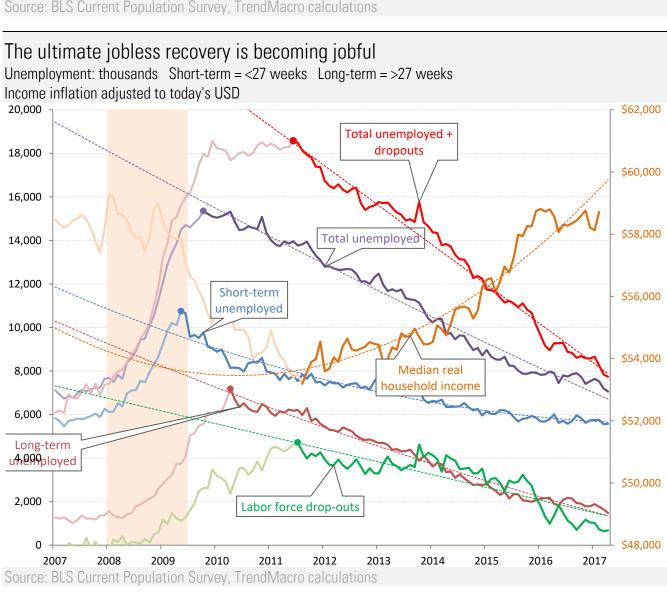


Where is the pay coming from?

Source: BLS, TrendMacro calculations

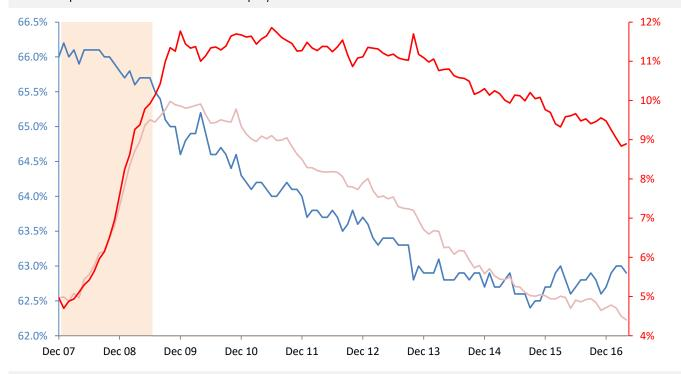






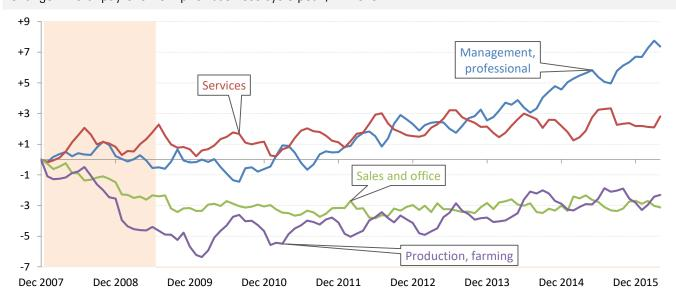
— Unemployment rate normalized for participation rate December 2007

— Participation rate — Headline unemployment rate — Recession

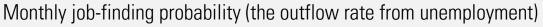


Source: BLS Current Population Survey, TrendMacro calculations

Winner and losers in the Not So Great Expansion following the Great Recession Change in total payrolls from prior business cycle peak, millions



Source: BLS, NBER, TrendMacro calculations



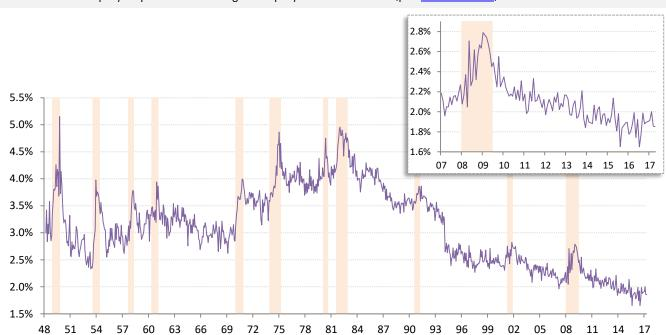
Chance of an unemployed person becoming employed in one month (per Shimer 2005) Recession



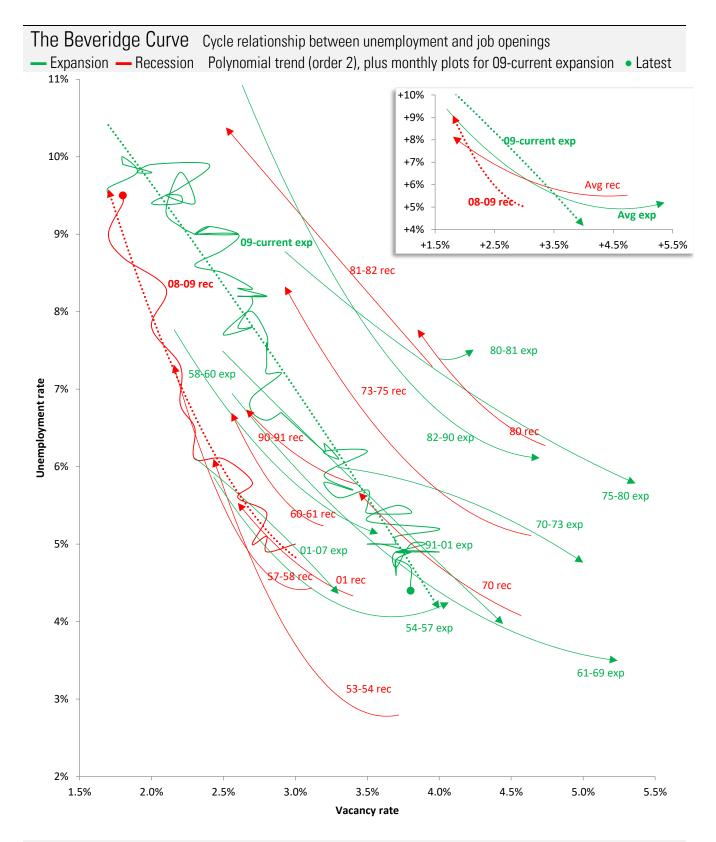
Source: BLS Current Population Survey, TrendMacro calculations

Monthly job-separation probability (the inflow rate to unemployment)

Chance of an employed person becoming unemployed in one month (per Shimer 2005) Recession



Source: BLS Current Population Survey, TrendMacro calculations

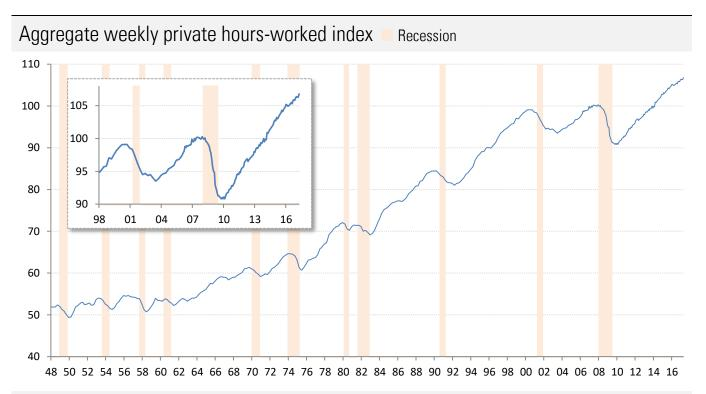


Source: BLS Current Population Survey & JOLTS. Pre-2000:Conference Board normalized per <u>Valletta (2005)</u>, TrendMacro calculations

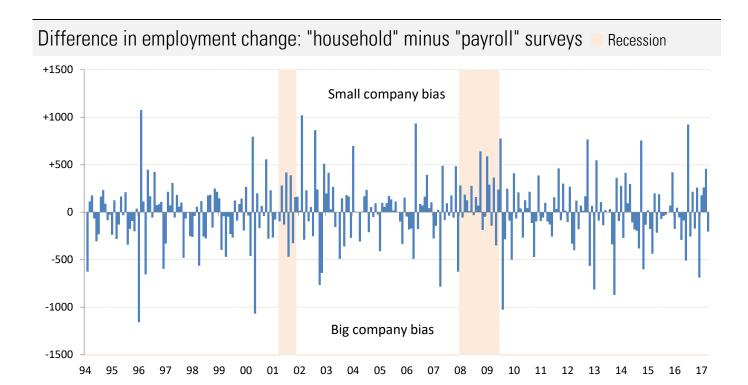
Involuntary part-time workers as percentage of the employed labor force Persons available for full-time work Recession



Source: BLS Current Population Survey, TrendMacro calculations



Source: BLS Productivity and Costs (quarterly) and Current Employment Stats (recent monthly), TrendMacro calcs



Source: BLS Current Population Survey and Current Employment Statistics, TrendMacro calculations

