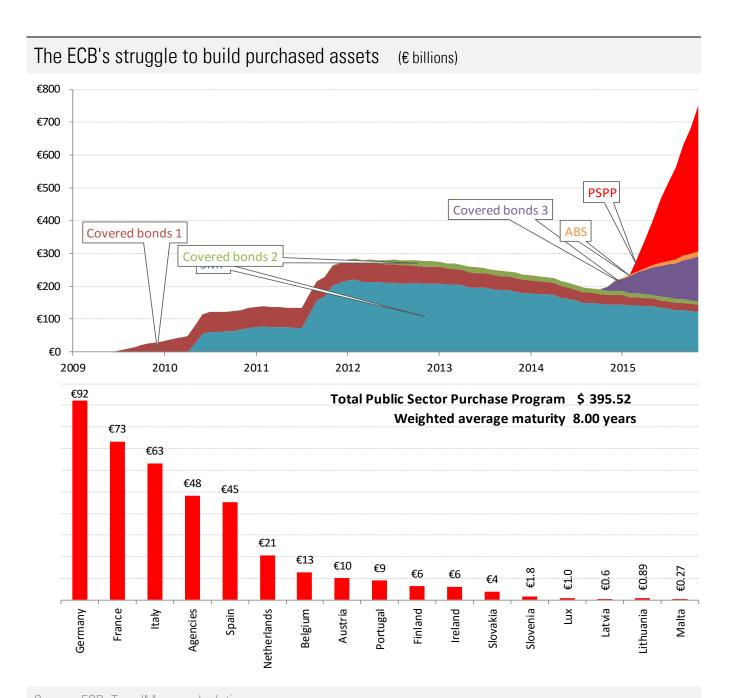


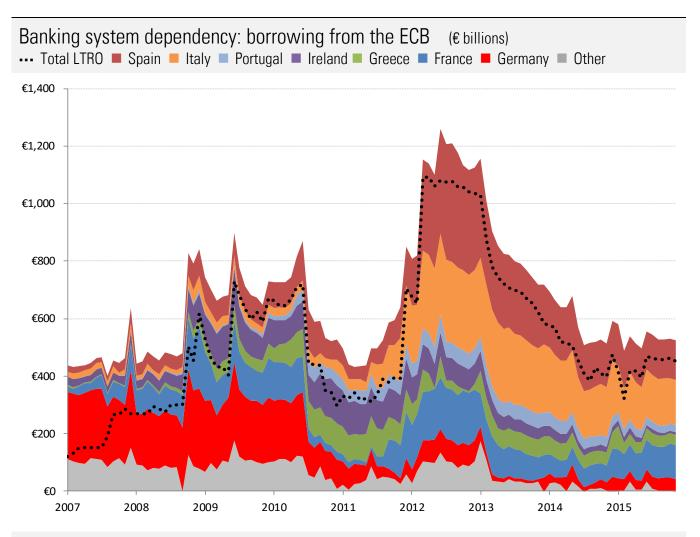
Data Insights: Euro Area Recovery Monitor

Thursday, December 3, 2015

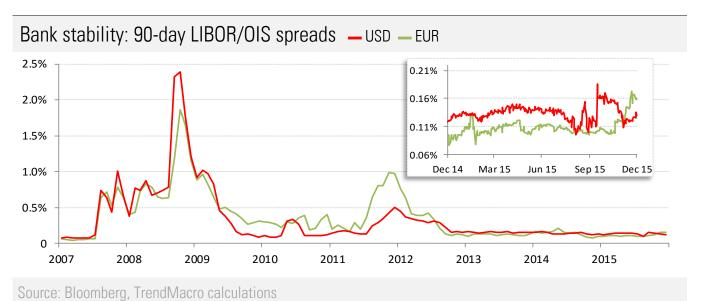


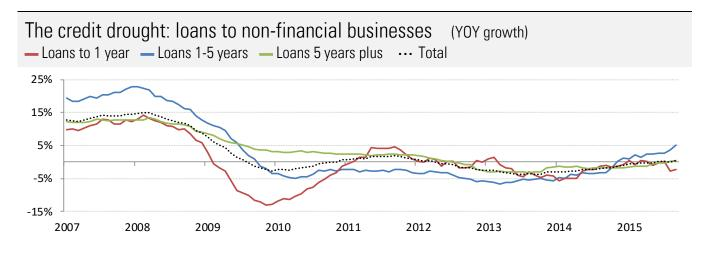
Source: ECB, TrendMacro calculations

Copyright 2015 Trend Macrolytics LLC. All rights reserved. This document is not to be forwarded to individuals or organizations not authorized by Trend Macrolytics LLC to receive it. For information purposes only; not to be deemed to be recommendations for buying or selling specific securities or to constitute personalized investment advice. Derived from sources deemed to be reliable, but no warranty is made as to accuracy.

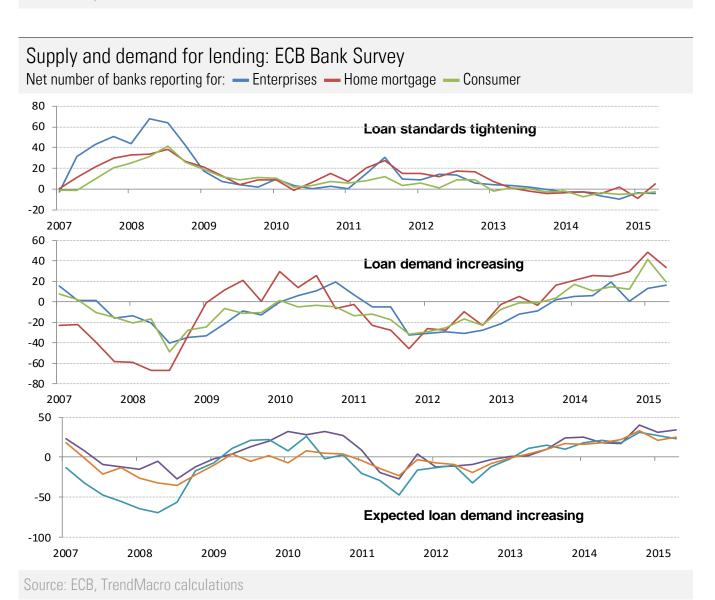


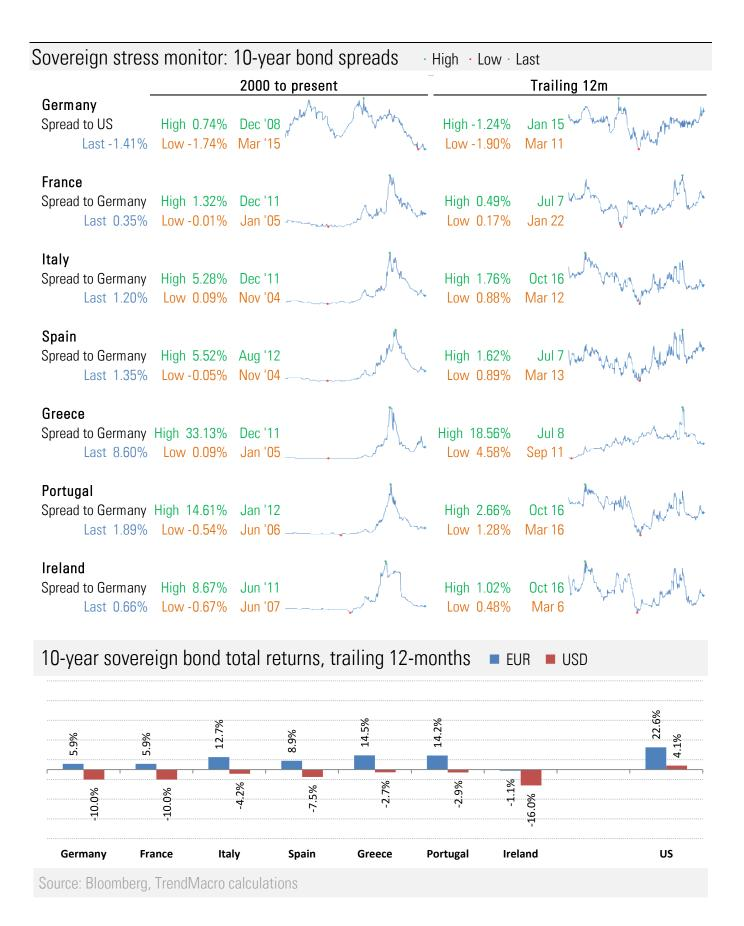
Source: ECB, National central banks, TrendMacro calculations





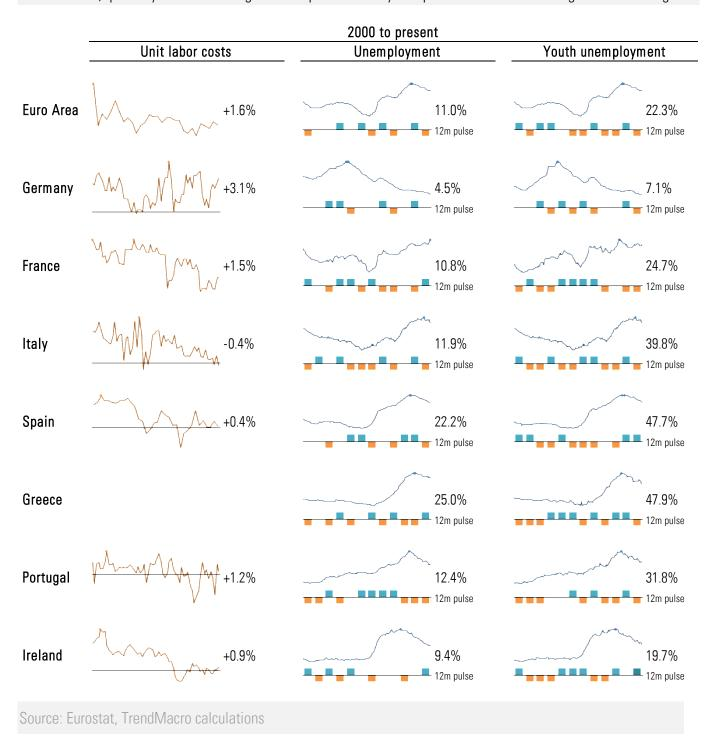
Source: ECB, TrendMacro calculations





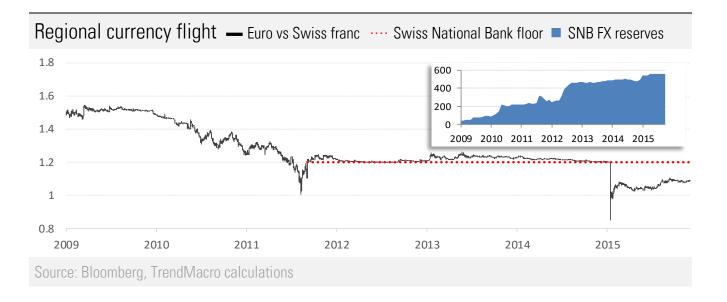
Labor market in intensive care

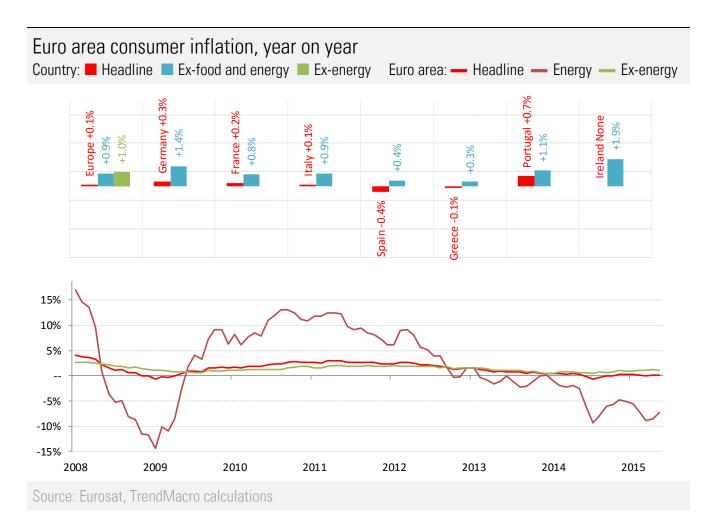
ULC: Nominal, quarterly YOY UE: - High 12m pulse: monthly ■improvement or ■worsening in rate of change



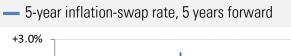
Purchasing Manager Indices							
Manufacturing	Last	Prev	13-month history	Services	Last	Prev	13-month history
Eurozone Nov	52.8	52.3		Eurozone Nov	54.2	54.1	
UK Nov	52.7	55.2		UK Nov	55.9	54.9	\\\\\\\\\\\\\\\\\\\\\\\\\\\\\\\\\\\\\\
Germany Nov	52.9	52.1		Germany Nov	55.6	54.5	
France Nov	50.6	50.6		France Nov	51.0	52.7	
Italy Nov	54.9	54.1		Italy Nov	49.4	51.2	
Spain Nov	53.1	51.3	\\\\\\\\\\\\\\\\\\\\\\\\\\\\\\\\\\\\\\	Spain Nov	56.7	55.9	
Ireland Nov	53.3	53.6		Ireland Nov	63.6	60.1	
Netherlands Nov	53.5	53.7					
Austria Nov	51.4	53.0					
Greece Nov	48.1	47.3					
Czech Rep Nov	54.2	54.0	\\\\\\\\\\\\\\\\\\\\\\\\\\\\\\\\\\\\\\				

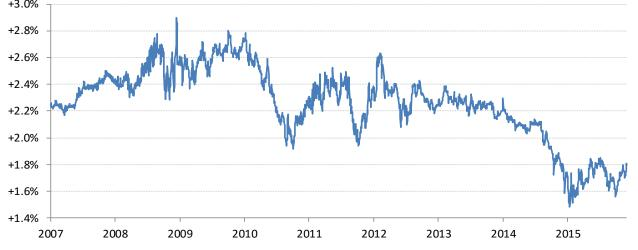






Draghi's dashboard: swap-implied inflation expectations





Source: Bloomberg, TrendMacro calculations