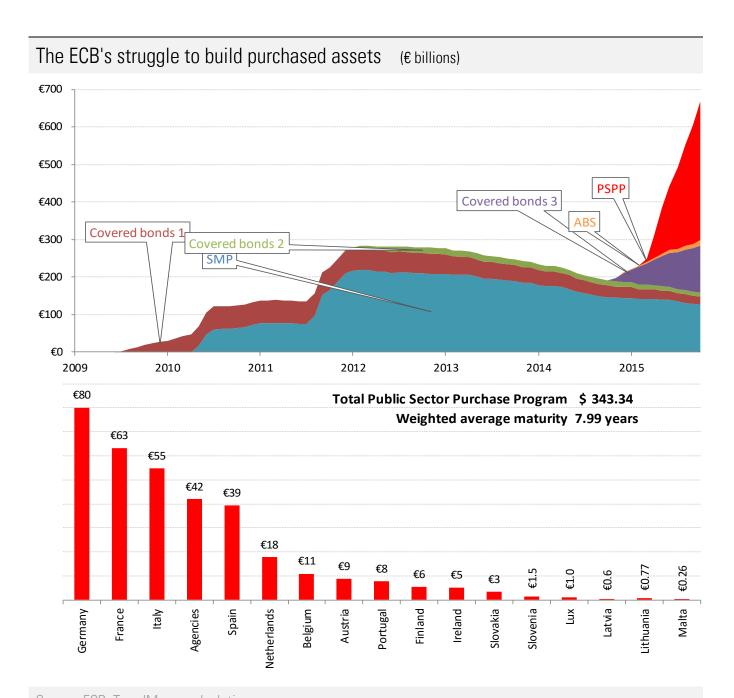


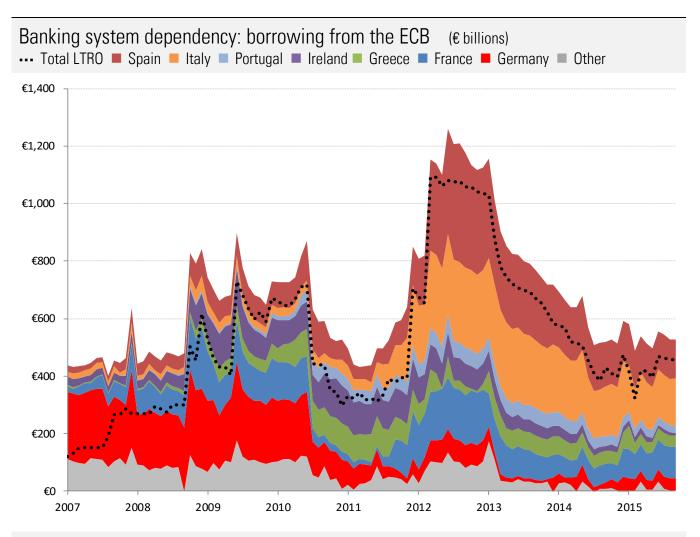
Data Insights: Euro Area Recovery Monitor

Thursday, October 22, 2015

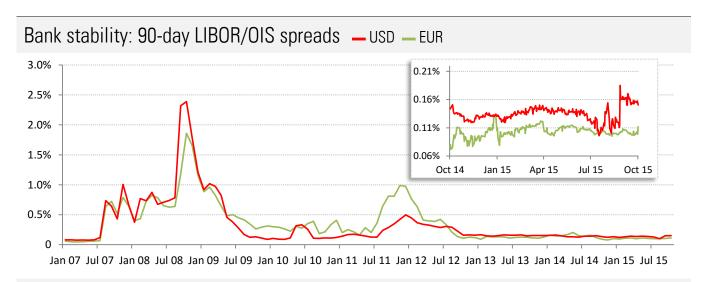


Source: ECB, TrendMacro calculations

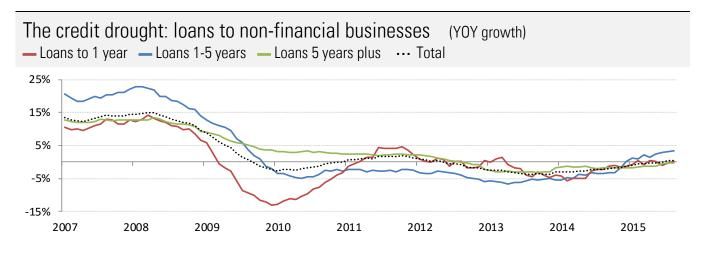
Copyright 2015 Trend Macrolytics LLC. All rights reserved. This document is not to be forwarded to individuals or organizations not authorized by Trend Macrolytics LLC to receive it. For information purposes only; not to be deemed to be recommendations for buying or selling specific securities or to constitute personalized investment advice. Derived from sources deemed to be reliable, but no warranty is made as to accuracy.



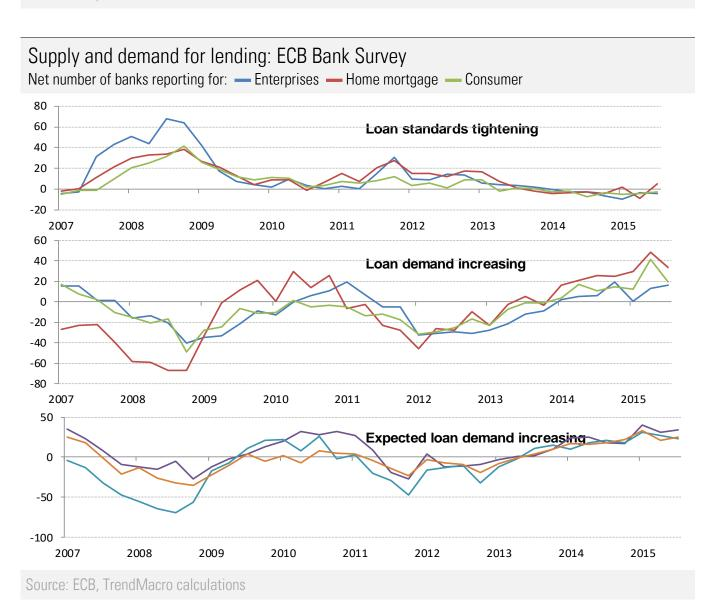
Source: ECB, National central banks, TrendMacro calculations

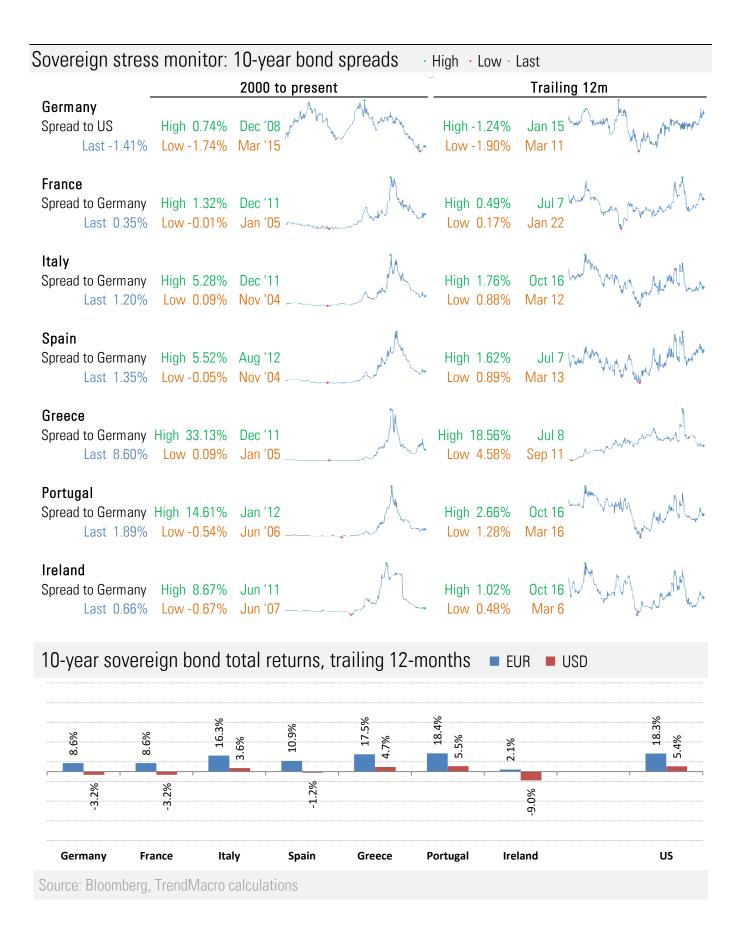


Source: Bloomberg, TrendMacro calculations



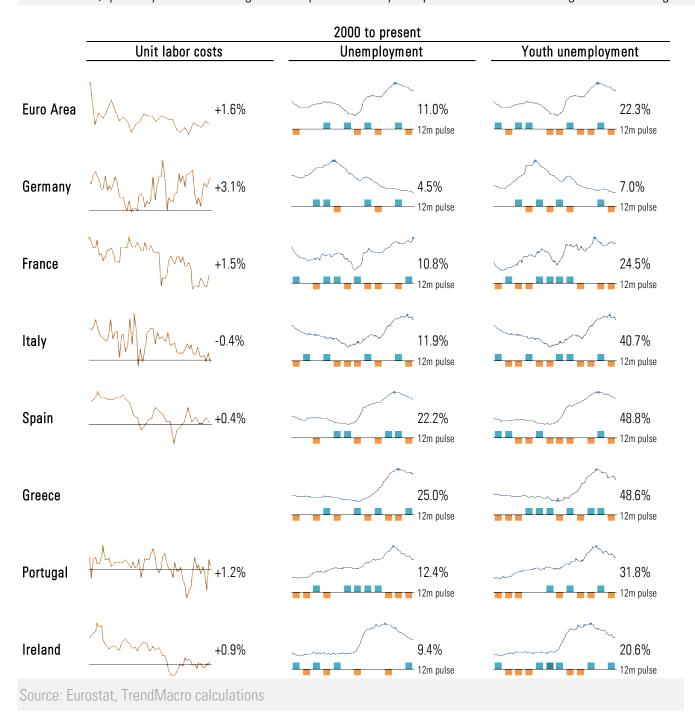
Source: ECB, TrendMacro calculations





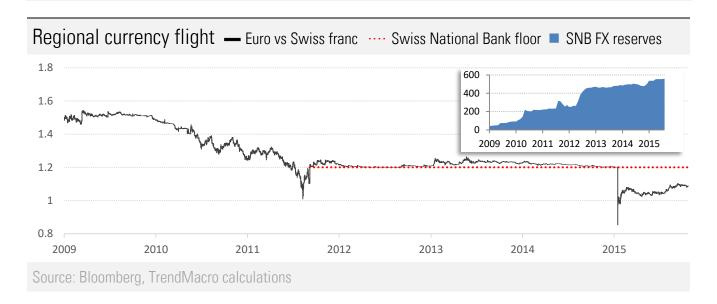
Labor market in intensive care

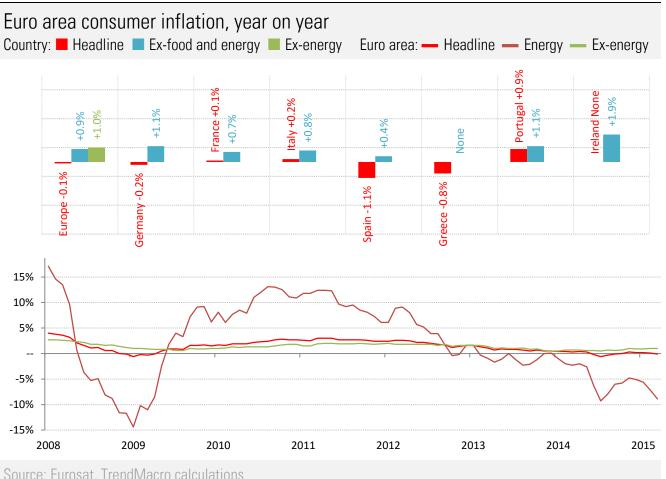
ULC: Nominal, quarterly YOY UE: · High 12m pulse: monthly ■improvement or ■worsening in rate of change



Purchasing Manager Indices							
Manufacturing	Last	Prev	13-month history	Services	Last	Prev	13-month history
Eurozone Sep	52.0	52.3		Eurozone Sep	53.7	54.4	
UK Sep	51.5	51.6		UK Sep	53.3	55.6	
Germany Sep	52.3	53.3	\\\\\\\\\\\\\\\\\\\\\\\\\\\\\\\\\\\\\\	Germany Sep	54.1	54.9	
France Sep	50.6	48.3		France Sep	51.9	50.6	
Italy Sep	52.7	53.8		Italy Sep	50.8	51.8	
Spain Sep	51.7	53.2		Spain Sep	55.1	59.6	-\\\\\\\\\\\\\\\\\\\\\\\\\\\\\\\\\\\\\
Ireland Sep	53.8	53.6		Ireland Sep	62.4	62.1	
Netherlands Sep	53.0	53.9	M				
Austria Sep	52.5	50.5	\\\\\\\\\\\\\\\\\\\\\\\\\\\\\\\\\\\\\\				
Greece Sep	43.3	39.1					
Czech Rep Sep	55.5	56.6					

Source: Markit, TrendMacro calculations

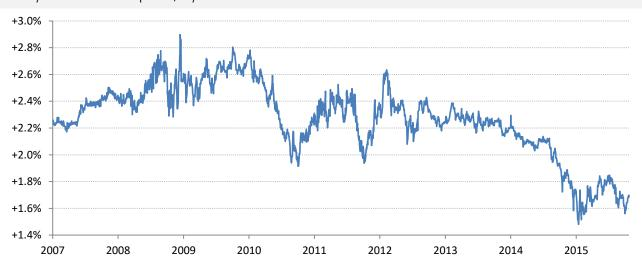




Source: Eurosat, TrendMacro calculations

Draghi's dashboard: swap-implied inflation expectations

- 5-year inflation-swap rate, 5 years forward



Source: Bloomberg, TrendMacro calculations