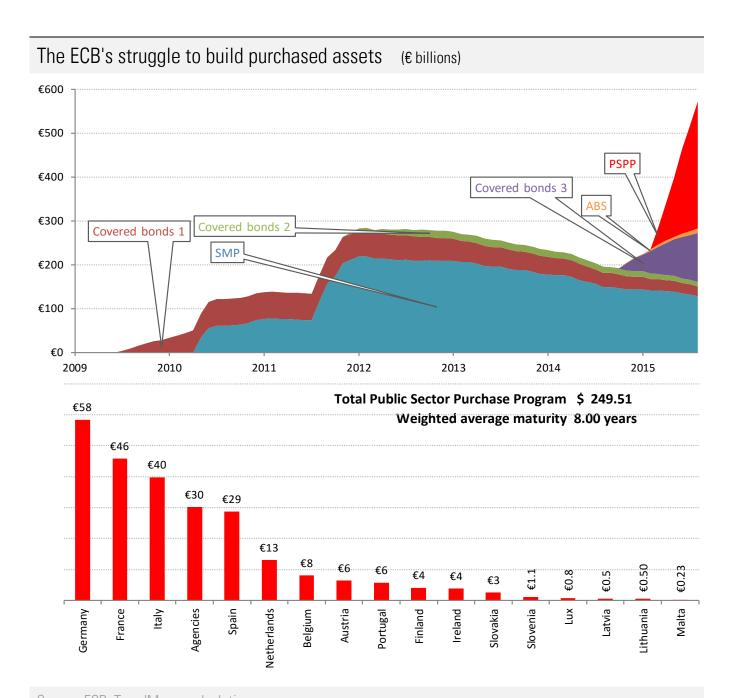


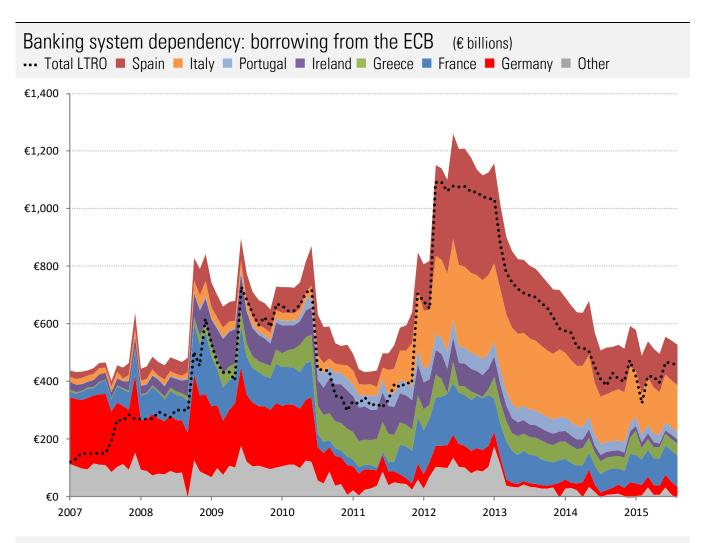
## **Data Insights: Euro Area Recovery Monitor**

Thursday, September 3, 2015

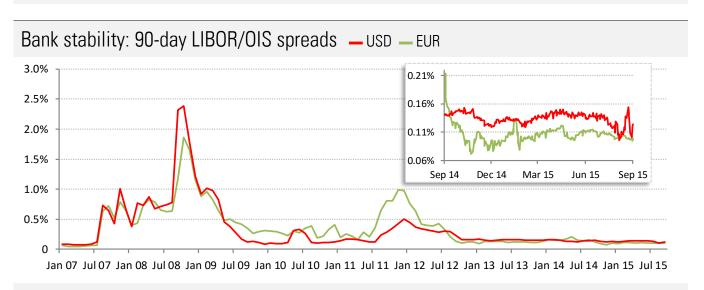


Source: ECB, TrendMacro calculations

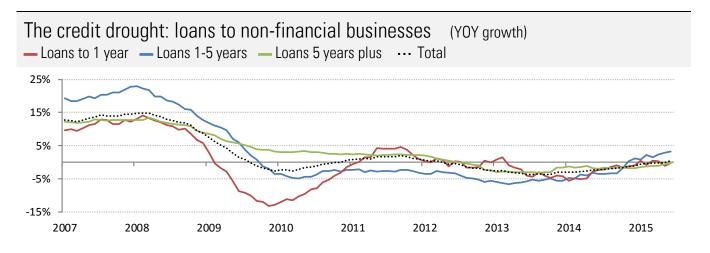
Copyright 2015 Trend Macrolytics LLC. All rights reserved. This document is not to be forwarded to individuals or organizations not authorized by Trend Macrolytics LLC to receive it. For information purposes only; not to be deemed to be recommendations for buying or selling specific securities or to constitute personalized investment advice. Derived from sources deemed to be reliable, but no warranty is made as to accuracy.



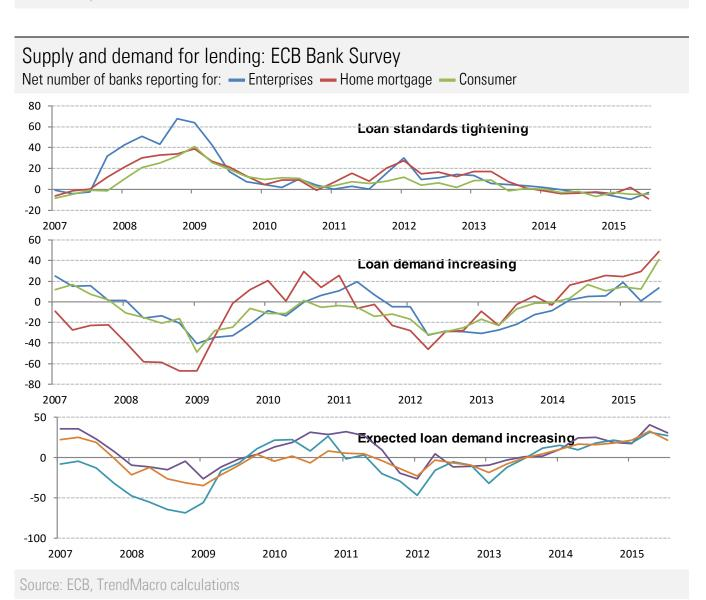
Source: ECB, National central banks, TrendMacro calculations

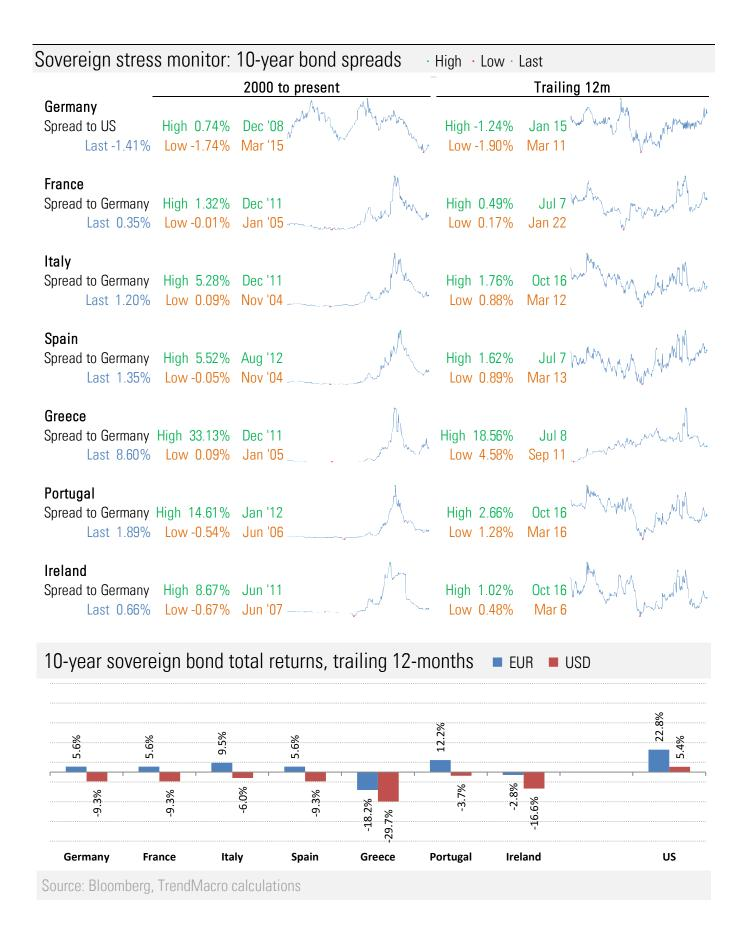


Source: Bloomberg, TrendMacro calculations



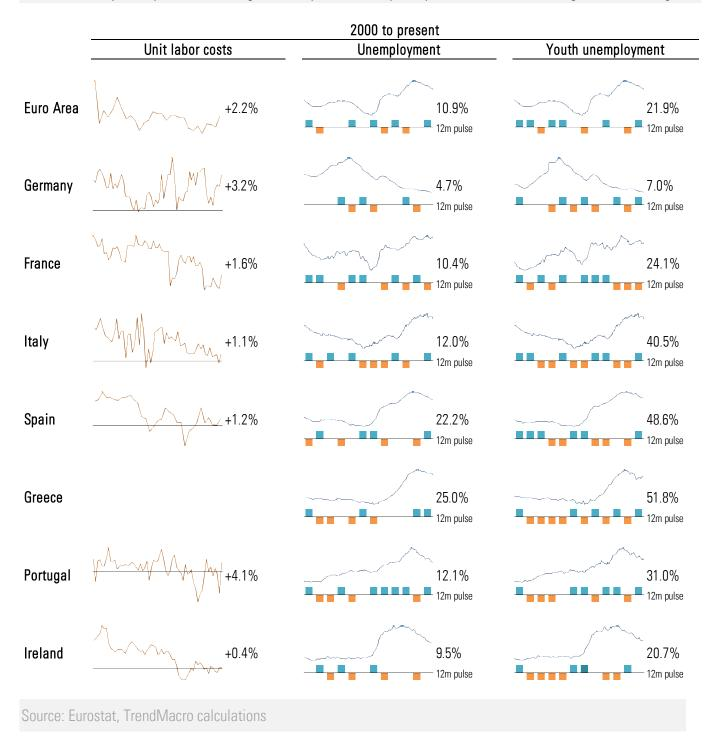
Source: ECB, TrendMacro calculations





## Labor market in intensive care

ULC: Nominal, quarterly YOY UE: · High 12m pulse: monthly ■improvement or ■worsening in rate of change



Purchasing Manager Indices							
Manufacturing	Last	Prev	13-month history	Services	Last	Prev	13-month history
Eurozone Aug	52.3	52.4		Eurozone Aug	54.4	54.0	
UK Aug	51.5	51.9		UK Aug	55.6	57.4	
Germany Aug	53.3	51.8		Germany Aug	54.9	53.8	
France Aug	48.3	49.6		France Aug	50.6	52.0	
Italy Aug	53.8	55.3		Italy Aug	48.8	50.8	
Spain Aug	53.2	53.6		Spain Aug	59.6	59.7	
Ireland Aug	53.6	56.7		Ireland Aug	62.1	63.4	
Netherlands Aug	53.9	56.0					
Austria Aug	50.5	52.4					
Greece Aug	39.1	30.2					
Czech Rep Aug	56.6	57.5					

Source: Markit, TrendMacro calculations

