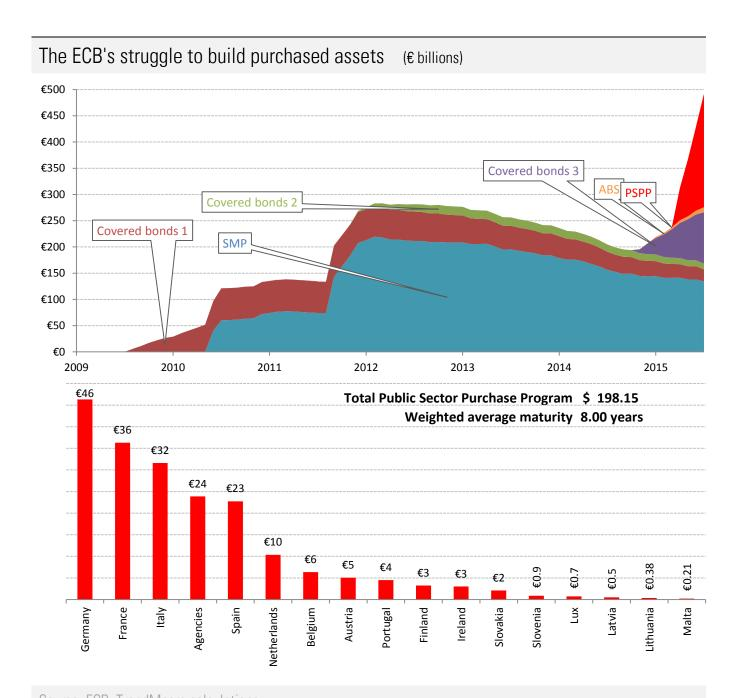


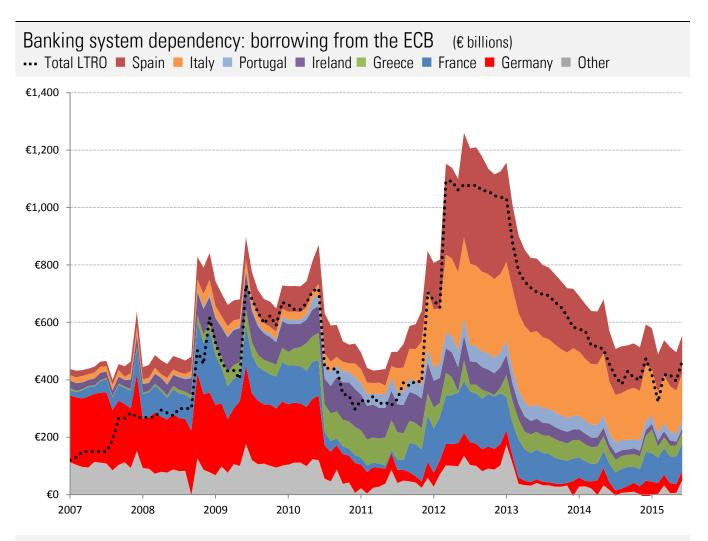
Data Insights: Euro Area Recovery Monitor

Thursday, July 16, 2015

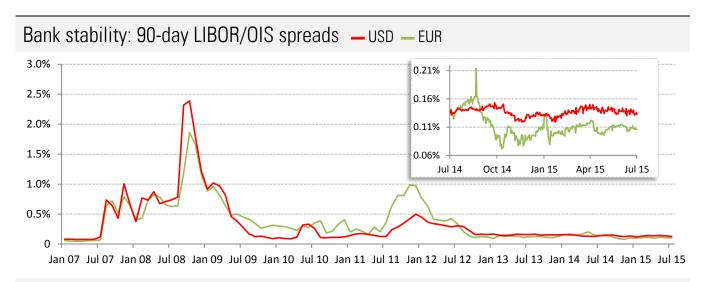


Source: ECB, TrendMacro calculations

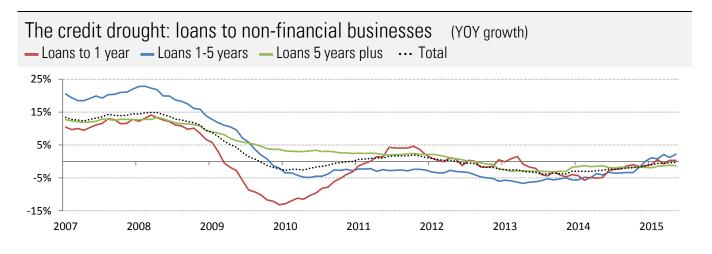
Copyright 2015 Trend Macrolytics LLC. All rights reserved. This document is not to be forwarded to individuals or organizations not authorized by Trend Macrolytics LLC to receive it. For information purposes only; not to be deemed to be recommendations for buying or selling specific securities or to constitute personalized investment advice. Derived from sources deemed to be reliable, but no warranty is made as to accuracy.



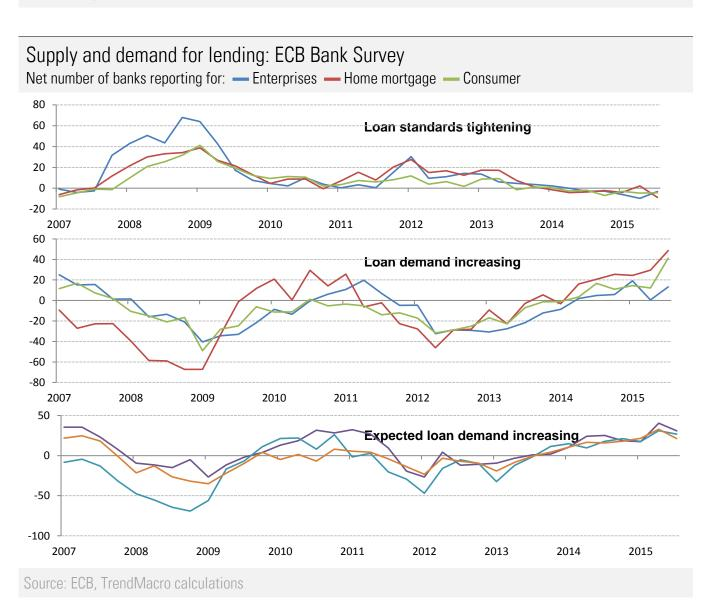
Source: ECB, National central banks, TrendMacro calculations

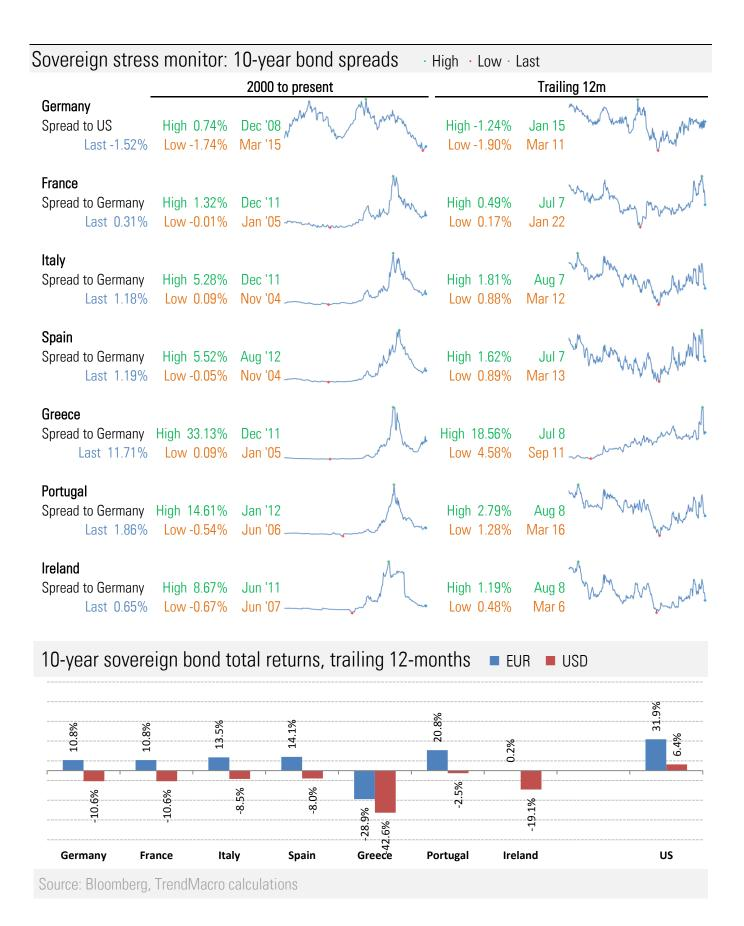


Source: Bloomberg, TrendMacro calculations



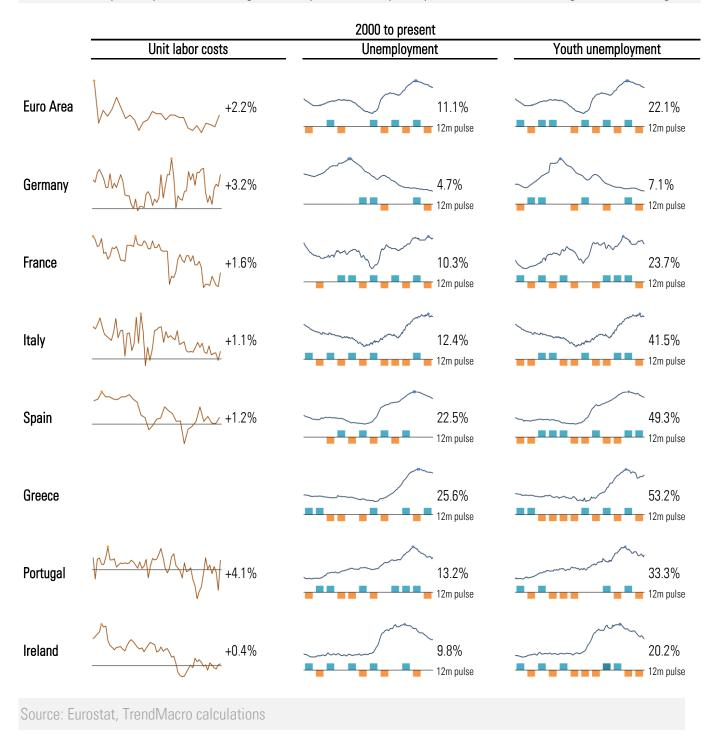
Source: ECB, TrendMacro calculations





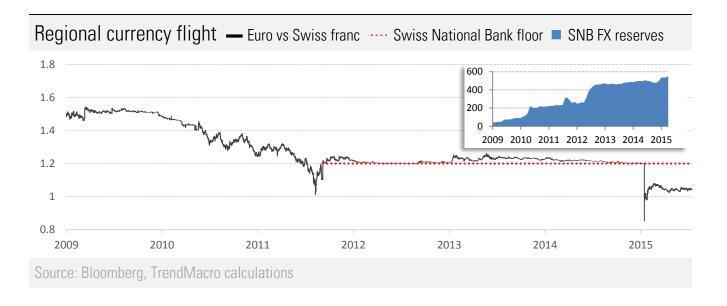
Labor market in intensive care

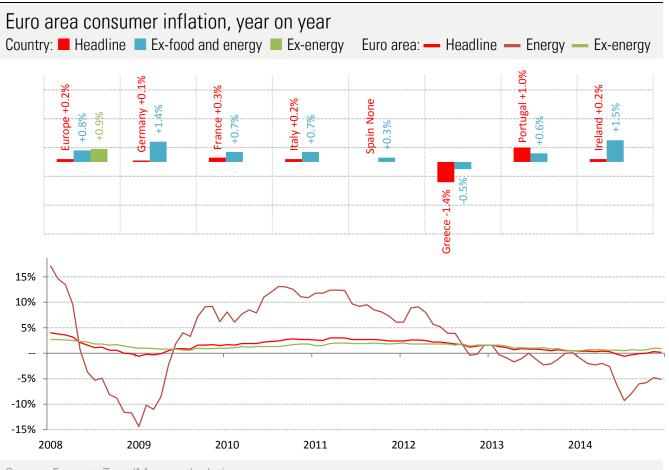
ULC: Nominal, quarterly YOY UE: · High 12m pulse: monthly ■improvement or ■worsening in rate of change



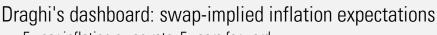
Purchasing Manager Indices							
Manufacturing	Last	Prev	13-month history	Services	Last	Prev	13-month history
Eurozone Jun	52.5	52.2		Eurozone Jun	54.4	53.8	
UK Jun	51.4	51.9		UK Jun	58.5	56.5	
Germany Jun	51.9	51.1		Germany Jun	53.8	53.0	
France Jun	50.7	49.4		France Jun	54.1	52.8	
Italy Jun	54.1	54.8		Italy Jun	52.8	49.8	
Spain Jun	54.5	55.8		Spain Jun	56.1	58.4	
Ireland Jun	54.6	57.1	./\/\	Ireland Jun	63.3	61.4	
Netherlands Jun	56.2	55.5					
Austria Jun	51.2	50.3					
Greece Jun	46.9	48.0	\\\\\\\\\\\\\\\\\\\\\\\\\\\\\\\\\\\\\\				
Czech Rep Jun	56.9	55.5					

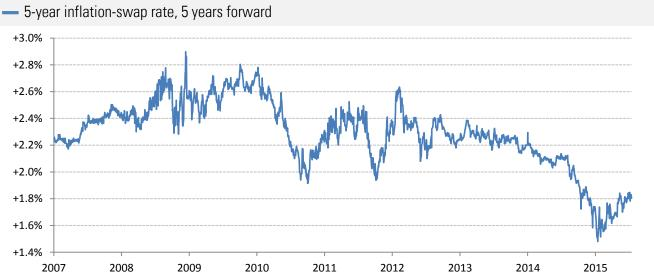
Source: Markit, TrendMacro calculations





Source: Eurosat, TrendMacro calculations





Source: Bloomberg, TrendMacro calculations